

Admiral Group plc

Group Solvency and Financial Condition Report

31 December 2022

CONTENTS

Sun	nmary	5
Stat	tement of Directors' Responsibilities	10
Auc	dit Opinion	11
A.	Business and Performance (Un-Audited)	18
	A.1. Business	18
	A.2. Underwriting performance	22
	A.3. Investment performance	24
	A.4. Performance of other activities	25
	A.5. Any other information	26
В.	System of Governance (Un-Audited)	27
	B.1. General information on the system of governance	27
	B.2. Fit and proper requirements	30
	B.3. Risk Function	31
	B.4. Compliance function	34
	B.5. Internal audit function	34
	B.6. Actuarial function	35
	B.7. Outsourcing	36
	B.8. Any other information	36
C.	Risk Profile (Un-Audited)	38
	C.1. Underwriting risk	41
	C.2. Market risk	43
	C.3. Counterparty Default risk	45
	C.4. Liquidity risk	45
	C.5. Operational risk	45
	C.6. Other material risks	46
	C.7. Any other information	46
D.	Valuation for Solvency Purposes (Audited)	48
	D.1. Assets	49
	D.2. Liabilities	50
	D.3. Technical provisions	51
	D.4. Alternative methods of valuation	55
	D.5. Any other information	55
E.	Capital Management (Audited)	56
	E.1. Own funds	56
	E.2. Solvency capital requirement and Minimum Capital Requirement	60
	E.3. Use of the duration-based equity sub-module in the calculation of the Solv Requirement	

	E.4. Differences between the standard formula and any internal model used	62
	E.5. Non compliance with the Minimum Capital Requirement and non-compliance with Solvency Capital Requirement	
	E.6. Any other information	62
Арр	endix 1 – Glossary	64
App	pendix 2 – Quantitative Reporting Templates	65

Introduction

This Admiral Group plc Solvency and Financial Condition Report (SFCR) has been prepared in compliance with Solvency II regulatory requirements. It contains a range of regulatory disclosures that support the information presented in the Quantitative Reporting Templates (QRTs) shown in Appendix 2.

The report is not intended to provide a comprehensive review of the Group's businesses and the markets in which they operate. Information on how these businesses are managed, or performance of these businesses during the year is detailed in the Group's 2022 Annual Report. Where relevant, specific references to the Annual Report are made throughout this SFCR. It can be found at:

https://admiralgroup.co.uk/investor-relations/results-reports-and-presentations

This Group SFCR has been prepared in accordance with Article 359 and Articles 290 to 298 of the Solvency II delegated acts. The structure of the report is in accordance with Annex XX of the delegated acts.

The Group has obtained supervisory waivers from the Prudential Regulatory Authority (PRA) and the Gibraltar Financial Services Commission (GFSC) to include solvency information relating to Solvency II regulated solo entities Admiral Insurance Company Limited (AICL) and Admiral Insurance (Gibraltar) Limited (AIGL) in this Group SFCR. The waiver from the PRA was extended on 13 March 2021 and is effective until 13 March 2026. The waiver from the GFSC granted on 5 May 2017 remains in effect.

The waivers were obtained as the Group's governance structure means there is significant overlap in the disclosures for the Group and the solo entities, because the Group Board and its Committees lead the overall management and control framework. The waivers therefore allow stakeholders to access concise disclosures for all relevant entities in one report.

The Group has an insurance entity in Spain; Admiral Europe Compañía de Seguros, S.A. (AECS). This entity underwrites the Group's European business and is subject to the supervision of the Dirección General de Seguros y Fondos de Pensiones (DGSFP) in Spain. The European insurance entity is excluded from the qualitative and quantitative disclosures in Sections A to E as it has prepared a separate 2022 SFCR in line with the requirements of the DGSFP. This report can be found at:

https://www.admiraleurope.com/wp-content/uploads/2023/04/AECS-SFCR-2022.cleaned.pdf

All amounts in this report are presented in pounds sterling, rounded to the nearest £0.1 million, which is the Group's presentation currency. Rounding differences of +/- one unit can occur. Unless otherwise stated, the information included in this report is unaudited.

SUMMARY

Section A – Business Performance (Un-Audited)

Admiral Group plc ('the Group') is a global financial services company, operating in the UK, Italy, Spain, France, Gibraltar and the US, and has offices in Canada and India, which primarily offers personal insurance lines and personal loans. The most material businesses, currently, are the UK insurance businesses. In future, however, it is expected that the bottom-line contribution from non-UK and non-insurance lines of business will become more material.

The Group and its Solvency II regulated solo entities in the UK and Gibraltar, AICL and AIGL, recorded post-tax profits/(losses) of £371.9 million, £17.5 million and £ (14.1) million respectively in 2022.

The table below splits the IFRS results between underwriting (as reported in the premiums, claims and expenses QRTs in Appendix 2 to this report), investment and other activities:

	GROUP		AICL		AIGL	
	2022	2021*	2022	2021	2022	2021
A.2 Net Underwriting Results	119.8	275.7	8.7	39.8	163.8	232.3
A.3 Net Investment	44.7	42.6	6.0	4.0	25.4	38.9
A.4 Net Result Arising from Other Activities (Including Profit Commissions)	304.5	810.9	6.8	7.0	(211.2)	(183.3)
Statutory Profit Before Tax	469.0	1129.2	21.5	50.8	(22.0)	87.9
Taxation expense	(97.1)	(132.5)	(4.0)	(9.5)	7.9	(0.9)
Profit After Tax	371.9	996.7	17.5	41.3	(14.1)	87.0

^{*}The Group 2021 results include profit after tax from discontinued operations of £413.4million.

Section B – System of Governance (Un-Audited)

Section B to this report focuses on the Group's system of governance. The Group Board is the prime decision-making authority for the Group and provides entrepreneurial leadership through its Committees and the authority it delegates to the Executive team. The Group Board provides oversight of the solo entities AICL and AIGL, each of which have their own Board which acts in a similar manner to that of the Group.

The Board has delegated authority to several permanent Committees to deal with matters in accordance with written Terms of Reference. The principal Committees of the Group Board are the Audit, Remuneration, Risk, and Nominations & Governance Committees, each of which fully comply with UK Corporate Governance Code requirements.

Section B provides detail on how the system of governance works in practice, including a focus on the Group's remuneration policy, the system of internal control and the Solvency II key functions of Risk Management, Compliance, Internal Audit and Actuarial.

Section C - RISK Profile (Un-Audited)

The Group Board is responsible for determining the Group wide risk strategy and risk appetite and its system of risk management and internal control. The Board has delegated the development, implementation, and maintenance of the Group's risk management framework to the Group Risk Committee. This Committee then reports its activities to the Board and the Group Audit Committee

for the purposes of reviewing and reporting on the overall effectiveness of risk management and internal control systems.

Section C provides further detail of the Group's approach to risk assessment and risk management. It also provides information on the Group's material risks, as shown by the Solvency Capital Requirement (SCR) sub-modules of the Group and its solo entities in the table below.

31-Dec-22	GRO	UP	AIC	L	Alc	GL
	2022	2021	2022	2021	2022	2021
Market Risk	179.3	163.8	17.8	18.3	124.5	105.9
Counterparty Risk	60.8	60.1	2.3	2.3	22.1	20.3
Life Underwriting Risk	1.9	4.8	0.3	0.7	1.7	4.1
Non-Life Underwriting Risk	423.5	426.4	70.1	70.0	266.6	285.8
Diversification	(132.1)	(127.5)	(12.7)	(13.3)	(81.6)	(76.1)
Basic SCR	533.4	527.6	77.8	78.0	333.3	340.0
Operational Risk	101.5	94.4	6.6	7.0	74.4	69.7
Loss absorbing capacity of deferred						
taxes	(27.7)	(14.6)	(8.7)	(8.6)	(8.9)	(6.0)
SCR excluding Capital Add-On and						
Other Financial Sectors	607.2	607.4	75.7	76.4	398.8	403.7
Capital Add-On	81.0	81.0	-	-	-	-
SCR for Other Financial Sectors						
(unaudited)	54.6	36.5	-	-	-	-
SCR	742.8	724.9	75.7	76.4	398.8	403.7

As can be noted from the table above, the material risk category for the Group, AICL and AIGL is Non-Life insurance risk which (before diversification with other risk types) represents 57%, 93% and 66% of the SCRs of the Group and its solo entities, AICL and AIGL respectively (2021: 59%, 92% and 71%).

Section D - Valuation for Solvency Purposes

Section D focuses on the Solvency II balance sheet and the valuation of assets and liabilities. In line with Solvency II rules, assets and liabilities on the Solvency II balance sheet are held at fair value, i.e. the price that would be received to sell an asset or paid to transfer a liability in an orderly transaction between market participants at the valuation date.

Summary Solvency II balance sheets for the Group and its regulated solo entities are shown in the table below. Section D sets out the recognition and valuation basis for each material balance sheet class alongside a comparison to the IFRS valuation basis, in addition to further detail on the bases, methods and assumptions used in the calculation of the Solvency II technical provisions.

Solvency II Balance Sheet, 31-Dec-22	GROUP	AICL	AIGL
Property, plant and equipment	89.7	-	0.5
Investments excl. Participations	3,379.9	318.6	2,430.3
Investment in Participations	24.3	-	-
Loans and Mortgages	178.5	15.2	183.1
Reinsurance recoverables	1,990.9	15.6	1,507.6
Deferred tax assets	-	-	-
Receivables and other assets	428.6	3.2	58.7
Cash	219.0	1.5	36.1
Total Assets	6,310.9	354.1	4,216.3
Technical Provisions - best estimate	3,419.4	222.6	2,505.7
Technical Provisions - risk margin	71.4	11.0	54.6
Deposits from reinsurers	1,037.0	0.8	1,052.0
Deferred tax liabilities	14.6	3.0	8.9
Derivatives	3.1	0.5	2.5
Other payables and liabilities	518.2	9.6	120.4
Contingent Liabilities	4.6	-	-
Subordinated liabilities	196.4	-	-
Total Liabilities	5,264.7	247.5	3,744.1
Excess of Assets over Liabilities	1,046.2	106.6	472.2

SECTION E - CAPITAL MANAGEMENT

The Group manages its capital to ensure that all entities within the Group can continue as going concerns and ensure that regulated entities meet regulatory requirements with an appropriate margin. Subsidiaries return excess capital above these levels to the Group parent company via dividend payments.

The Group and its regulated solo entities report strong solvency positions at 31 December 2022. The solvency positions reported in the Annual QRTs for 2022 and 2021 are summarised in the table below:

31-Dec-22	GROUP		AICL		AIGL	
	2022	2021	2022	2021	2022	2021
SCR	742.8	724.9	75.7	76.4	398.8	403.7
Eligible Own Funds	1,103.8	1,312.3	101.6	102.1	532.2	528.2
Surplus	361.0	587.4	25.9	25.7	133.4	124.5
Solvency Ratio	149%	181%	134%	134%	133%	131%

A reconciliation of excess of assets over liabilities to Own Funds is provided below:

31-Dec-22	GRO	DUP	Al	CL	Al	GL
	2022	2021	2022	2021	2022	2021
Excess of Assets over Liabilities	1,046.2	1,575.3	106.6	117.1	472.2	498.2
Foreseeable Dividends	(155.0)	(480.8)	(5.0)	(15.0)	-	(30.0)
Other Non Available Own Funds	(8.0)	(2.7)	-	-	-	-
Own Funds from Other Financial Sectors	24.2	3.4	-	-	-	-
Excess of Assets over Liabilities (Tier 1)	907.4	1,095.2	101.6	102.1	472.2	468.2
Subordinated Liabilities (Tier 2)	196.4	217.1	-	-	-	-
Ancillary Own Funds	-	-	-	-	60.0	60.0
Eligible Own Funds	1,103.8	1,312.3	101.6	102.1	532.2	528.2

SCR for Other Financial Sectors (unaudited)

The SCR for Other Financial Sectors relates to the Admiral Money, a personal unsecured lending business, carried out by Admiral Financial Services Limited (AFSL).

AFSL is recognised at net asset value, as a Solvency II non-regulated undertaking carrying out financial activities within Other Financial Sectors. This forms part of the reconciliation from Excess of Assets over Liabilities to Own Funds.

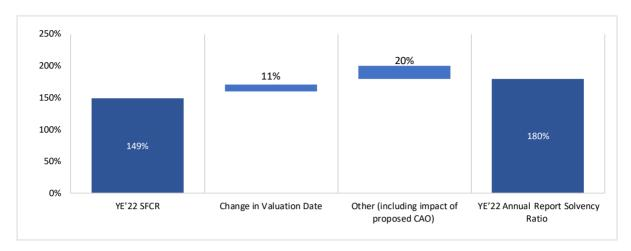
Article 1(52) of the Delegated Regulation defines a 'non-regulated undertaking carrying out financial activities' as a Solvency II non-regulated undertaking which carries out one or more of the activities referred to in Annex I of Directive 2013/36/EU. The contribution to the Group capital requirement is based on relevant sectoral rules and the Group has included a notional capital requirement of £54.6 million at 31 December 2022 to reflect the risks associated with the loans business.

Reconciliation to previously reported Solvency Ratio

The Group solvency ratio presented in this report is different to the solvency ratio reported in the Group's 2022 Annual Report for the following reasons:

- Change in valuation date: The solvency ratio in the Annual Report is prepared at a different valuation date, taking into consideration the additional own funds generated post year end, up to the approved dividend payment date;
- Other (including impact of dynamic Capital Add-On, 'CAO'): A different CAO is used, with the dynamic add-on reported in the 2022 Annual Report being unapproved and therefore excluded from the SFCR solvency calculations. The Annual Report solvency ratio also excludes the impact of changes made arising from the reporting finalisation process.

The chart below shows the impact of these moves:



The solvency ratio reported in the Group's Annual report (using the dynamic capital add-on) is the basis on which the Group's capital is managed, being the more accurate reflection of the Group's risk profile and solvency surplus on an on-going basis. The relationship between the regulatory approved add-on and the dynamic, unapproved add-on is not fixed and in prior periods, (most recently at year end 2020) the solvency ratio reported in the SFCR has been higher than that reported in the Annual report.

The Group continues to develop its partial internal model to form the basis of future capital requirements. As has previously been noted, the expected timescale for formal application has been extended as a result of a decision by the Board to review certain aspects of the model.

ADDITIONAL INFORMATION

Changing Economic Outlook

Admiral has reviewed and continues to monitor the Group's solvency and liquidity positions in response to market volatility and wider economic uncertainty, considering factors such as increases in inflation, the wider impact of supply chain disruption, surging energy prices and the pressures on individual household finances leading to a "cost of living crisis" in many countries.

Geopolitical Instability

The Russian invasion of Ukraine and an escalation of geopolitical tensions led to a review of potential exposure across the Group's Principle Risks and Uncertainties (PR&U's). From a solvency perspective the impact has been assessed as immaterial at this time, and monitoring of geopolitical tensions is ongoing.

The risk of reduced availability of co-insurance/reinsurance arrangements remains heightened due to tensions between Russia-Ukraine and an anticipated Ogden change in 2024, however monitoring is being undertaken to adequately react to any scenario.

STATEMENT OF DIRECTORS' RESPONSIBILITIES

The Directors are responsible for ensuring that the SFCR is properly prepared in all material respects in accordance with the Prudential Regulatory Authority (PRA) rules and SII Regulations.

The PRA Rulebook for SII firms in Rule 6.1(2) and Rule 6.2(1) of the Reporting Part requires that the Group must have in place a written policy ensuring the ongoing appropriateness of any information disclosed and that the Group must ensure that its SFCR is subject to approval by the Directors.

The Board of Directors confirm that, to the best of their knowledge:

- (a) Throughout the financial year in question, the Group and its solo insurance undertakings have complied in all material respects with the requirements of the PRA rules and SII Regulations as applicable; and
- (b) It is reasonable to believe that, at the date of the publication of the SFCR, the Group and its solo insurance undertakings continue to comply, and will continue so to comply in future.

By Order of the Board

Geraint Jones Chief Financial Officer 06 April 2023

AUDIT OPINION

REPORT OF THE EXTERNAL INDEPENDENT AUDITOR TO THE DIRECTORS OF ADMIRAL GROUP PLC ('THE GROUP') PURSUANT TO RULE 4.1 (2) OF THE EXTERNAL AUDIT CHAPTER OF THE PRA RULEBOOK APPLICABLE TO SOLVENCY II FIRMS

Report on the Audit of the relevant elements of the Group Solvency and Financial Condition Report ('SFCR')

Opinion

Except as stated below, we have audited the following documents prepared by the Group as at 31 December 2022:

- The 'Valuation for Solvency Purposes' and 'Capital Management' sections of the SFCR of the Group as at 31 December 2022, ('the Narrative Disclosures subject to audit');
- Group templates S.02.01.02, S.22.01.22, S.23.01.22, S.25.01.22 and S.32.01.22 ('the Group Templates subject to audit');
- Solo Templates S.02.01.02, S.12.01.02, S.17.01.02, S.22.01.21, S.23.01.01, S.25.01.21 and S.28.01.01 in respect of Admiral Insurance (Gibraltar) Limited ('the Solo Templates subject to audit'); and
- Solo Templates S.02.01.02, S.12.01.02, S.17.01.02, S.22.01.21, S.23.01.01, S.25.01.21 and S.28.01.01 in respect of Admiral Insurance Company Limited ('the Solo Templates subject to audit').

The Narrative Disclosures subject to audit and the Group Templates and Solo Templates subject to audit are collectively referred to as the 'relevant elements of the Group SFCR'.

We are not required to audit, nor have we audited, and as a consequence do not express an opinion on the Other Information which comprises:

- the 'Executive Summary', 'Business and Performance', 'System of Governance' and 'Risk Profile' elements of the Group SFCR;
- Group templates S.05.01.02 and S.05.02.01;
- Solo templates S.05.01.02, S.05.02.01 and S.19.01.21;
- the written acknowledgement by management of their responsibilities, including for the preparation of the Group SFCR ('the Responsibility Statement');
- Information which pertains to an undertaking that is not a Solvency II undertaking and has been prepared in accordance with PRA rules other than those implementing the Solvency II Directive or in accordance with a UK law other than the Solvency II regulations ('the sectoral information'); and
- Elements of the Narrative Disclosures subject to audit identified as 'unaudited'.

To the extent the information subject to audit in the relevant elements of the Group SFCR includes amounts that are totals, sub-totals or calculations derived from the Other Information, we have relied without verification on the Other Information.

In our opinion, the information subject to audit in the relevant elements of the Group SFCR of the Group as at 31 December 2022 is prepared, in all material respects, in accordance with the financial reporting provisions of the PRA Rules and Solvency II regulations on which they are based, as modified by relevant supervisory modifications, and as supplemented by supervisory approvals and determinations.

Basis for opinion

We conducted our audit in accordance with International Standards on Auditing (UK) (ISAs (UK), including ISA (UK) 800 and ISA (UK) 805), and applicable law. Our responsibilities under those standards are further described in the *Auditor's Responsibilities for the Audit of the relevant elements of the Group Solvency and Financial Condition Report* section of our report. We are independent of the Group in accordance with the ethical requirements that are relevant to our audit of the Group SFCR in the UK, including the Financial Reporting Council's (the 'FRC's') Ethical Standard as applied to public interest entities, and we have fulfilled our other ethical responsibilities in accordance with these requirements. We believe that the audit evidence we have obtained is sufficient and appropriate to provide a basis for our opinion.

Emphasis of Matter - Basis of Accounting

We draw attention to the 'Valuation for Solvency Purposes' section of the Group SFCR, which describes the basis of accounting. The Group SFCR is prepared in compliance with the financial reporting provisions of the PRA Rules and Solvency II regulations, and therefore in accordance with a special purpose financial reporting framework. The Group SFCR is required to be published, and intended users include but are not limited to the PRA. As a result, the Group SFCR may not be suitable for another purpose. Our opinion is not modified in respect of these matters.

Conclusions relating to going concern

In auditing the financial statements, we have concluded that the Directors' use of the going concern basis of accounting in the preparation of the SFCR is appropriate.

Our evaluation of the Directors' assessment of the Group's ability to continue to adopt the going concern basis of accounting included:

- We obtained an understanding of the relevant controls relating to management's going concern assessment process;
- We inspected the Group ORSA ('Own Risk and Solvency Assessment') to support our understanding of the key risks faced by the Group, its ability to continue as a going concern, and the longer-term viability of the Group;
- We evaluated management's going concern assessment in light of the current macroeconomic uncertainties;
- We considered the available cash and cash equivalents balance at year-end of £219 million and assessed how this is forecast to fluctuate over the coming 12 months in line with management's forecasted performance. This analysis included assessing the amount of headroom in the forecasts considering cash and regulatory liquidity requirements;
- We assessed management's reverse stress testing over the projected profitability, solvency

- and liquidity positions and the likelihood of the various scenarios that could adversely impact upon the Group's liquidity and solvency headroom; and
- We obtained and inspected correspondence between the Group and its regulators, as well as reviewed the Group Risk Committee meeting minutes, to identify any items of interest which could potentially indicate either non-compliance with legislation or potential litigation or regulatory action held against the Group.

Based on the work we have performed, we have not identified any material uncertainties relating to events or conditions that, individually or collectively, may cast significant doubt on the Group's ability to continue as a going concern for a period of at least twelve months from when the financial statements are authorised for issue.

Other Information

The Directors are responsible for the Other Information.

Our opinion on the relevant elements of the Group SFCR does not cover the Other Information and we do not express an audit opinion or any form of assurance conclusion thereon.

Our responsibility is to read the Other Information and, in doing so, consider whether the Other Information is materially inconsistent with the relevant elements of the Group SFCR, or our knowledge obtained in the course of the audit, or otherwise appears to be materially misstated. If we identify such material inconsistencies or apparent material misstatements, we are required to determine whether there is a material misstatement in the relevant elements of the Group SFCR themselves. If, based on the work we have performed, we conclude that there is a material misstatement of this Other Information, we are required to report that fact.

We have nothing to report in this regard.

Responsibilities of Directors for the Group Solvency and Financial Condition Report

The Directors are responsible for the preparation of the Group SFCR in accordance with the financial reporting provisions of the PRA rules and Solvency II regulations which have been modified by the modifications, and supplemented by the approvals and determinations made by the PRA under section 138A of FSMA, the PRA Rules and Solvency II regulations on which they are based.

The Directors are also responsible for such internal control as they determine is necessary to enable the preparation of a Group SFCR that is free from material misstatement, whether due to fraud or error.

Auditor's Responsibilities for the Audit of the relevant elements of the Group Solvency and Financial Condition Report

It is our responsibility to form an independent opinion as to whether the relevant elements of the Group SFCR are prepared, in all material respects, with financial reporting provisions of the PRA Rules and Solvency II regulations on which they are based.

Our objectives are to obtain reasonable assurance about whether the relevant elements of the Group SFCR are free from material misstatement, whether due to fraud or error, and to issue an auditor's report that includes our opinion. Reasonable assurance is a high level of assurance, but it is not a guarantee that an audit conducted in accordance with ISAs (UK) will always detect a material misstatement when it exists. Misstatements can arise from fraud or error and are considered material if, individually or in the aggregate, they could reasonably be expected to influence the decision making or the judgement of the users taken on the basis of the Group SFCR.

A further description of our responsibilities for the audit of the financial statements is located on the FRC's website at https://www.frc.org.uk/auditorsresponsibilities. The same responsibilities apply to the audit of the Group SFCR.

Extent to which the audit was considered capable of detecting irregularities, including fraud

Irregularities, including fraud, are instances of non-compliance with laws and regulations. We design procedures in line with our responsibilities, outlined above, to detect material misstatements in respect of irregularities, including fraud. The extent to which our procedures are capable of detecting irregularities, including fraud is detailed below.

We considered the nature of the Group's industry and its control environment, and reviewed the Group's documentation of their policies and procedures relating to fraud and compliance with laws and regulations. We also enquired of management, internal audit and the Audit Committee about their own identification and assessment of the risks of irregularities.

We obtained an understanding of the legal and regulatory frameworks that the Group operates in, and identified the key laws and regulations that:

- had a direct effect on the determination of material amounts and disclosures in the SFCR. These
 included the UK Companies Act 2006 and related Company Law, Solvency II as implemented in
 the UK and relevant tax legislation; and
- do not have a direct effect on the SFCR but compliance with which may be fundamental to the Group's ability to operate or to avoid a material penalty. These included the Group's operating licence, and the Financial Conduct Authority and the Prudential Regulation Authority regulations.

We discussed among the audit engagement team including relevant internal specialists such as tax, actuarial, IT and industry specialists regarding the opportunities and incentives that may exist within the organisation for fraud and how and where fraud might occur in the SFCR.

As a result of performing the above, we identified the greatest potential for fraud in the following areas, and our specific procedures performed to address them are described below:

• Valuation of gross insurance Technical Provisions for UK Car Insurance:

- We obtained an understanding of and tested the operating effectiveness of relevant controls relating to the key actuarial assumptions identified;
- We obtained and inspected the reports from both management, and management's external expert actuary, and have involved our actuarial specialists to challenge key assumptions. We also assessed the objectivity, competence and capability of management's expert;

- We benchmarked the frequency assumptions against available industry data and considered the comparison in the context of the risk profile of the Group's portfolio and the year-on-year changes in these assumptions; and
- We undertook a graphical analysis of incurred development patterns to assess and challenge the severity assumptions. We benchmarked the average cost per claim assumptions against available third-party industry data in the context of this incurred development analysis.

• Inflation assumptions applied to UK motor bodily injury Technical Provisions:

- We obtained an understanding of and tested the operating effectiveness of relevant controls relating to the key inflation assumptions identified;
- We obtained and inspected the reports from both management, and management's external expert actuary, and have involved our actuarial specialists to challenge the key assumptions. We also assessed the objectivity, competence and capability of management's expert;
- We benchmarked management's inflation assumptions against available industry data and considered the results of this comparison; and
- We inspected and challenged the methodology applied in determining the impact of excess inflation on the year-end Technical Provisions, including challenging the future inflation assumptions with reference to current and future expectations of market wage inflation.

In common with all audits under ISAs (UK), we are also required to perform specific procedures to respond to the risk of management override. In addressing the risk of fraud through management override of controls, testing the appropriateness of journal entries and other adjustments; assessing whether the judgements made in making accounting estimates are indicative of a potential bias; and evaluating the business rationale of any significant transactions that are unusual or outside the normal course of business.

In addition to the above, our procedures to respond to the risks identified included the following:

- reviewing SFCR disclosures by testing to supporting documentation to assess compliance with provisions of relevant laws and regulations described as having a direct effect on the SFCR;
- performing analytical procedures to identify any unusual or unexpected relationships that may indicate risks of material misstatement due to fraud;
- enquiring of management, internal audit and in-house legal counsel concerning actual and potential litigation and claims, and instances of non-compliance with laws and regulations; and
- reading minutes of meetings of those charged with governance, reviewing correspondence with the Prudential Regulation Authority and Financial Conduct Authority, reviewing internal audit reports and reviewing correspondence with HMRC.

Report on Other Legal and Regulatory Requirements

Sectoral Information

In our opinion, in accordance with Rule 4.2 of the External Audit Chapter of the PRA Rulebook, the sectoral information has been properly compiled in accordance with the PRA rules and UK law relating

to that undertaking from information provided by members of the Group and the relevant insurance group undertaking.

Other Information

In accordance with Rule 4.1 (3) of the External Audit Chapter of the PRA Rulebook for Solvency II firms we are also required to consider whether the Other Information is materially inconsistent with our knowledge obtained in the audit of Admiral Group PLC's statutory financial statements. If, based on the work we have performed, we conclude that there is a material misstatement of this other information, we are required to report that fact.

We have nothing to report in relation to this matter.

Use of our Report

This report is made solely to the Directors of Admiral Group PLC in accordance with Rule 4.1 (2) of the External Audit Chapter of the PRA Rulebook for Solvency II firms. We acknowledge that our report will be provided to the PRA for the use of the PRA solely for the purposes set down by statute and the PRA's rules. Our audit work has been undertaken so that we might state to the insurer's Directors those matters we are required to state to them in an auditor's report on the relevant elements of the Group SFCR and for no other purpose. To the fullest extent permitted by law, we do not accept or assume responsibility to anyone other than the Group and the PRA, for our audit work, for this report or for the opinions we have formed.

David Rush (Senior Statutory Auditor)

For and on behalf of Deloitte LLP Statutory Auditor London, United Kingdom 06 April 2023

Appendix – relevant elements of the Group Solvency and Financial Condition Report that are not subject to audit

The relevant elements of the Group SFCR that are not subject to audit comprise:

- The following elements of template S.22.01.22
 - Column C0030 Impact of transitional measure on technical provisions
- The following elements of Group template S.23.01.22
 - Rows R0410 to R0440 Own funds of other financial sectors
 - Row R0690: Ratio of Eligible own funds to Group SCR including other financial sectors and the undertakings included in D&A
- Elements of the Narrative Disclosures subject to audit identified as 'unaudited'.

A. Business and Performance (Un-Audited)

A.1. BUSINESS

GENERAL INFORMATION

Admiral Group plc ('the Group') is one of the UK's largest car insurance providers. In addition to offering car insurance in the UK, the Group also writes household, van, travel and pet business in the UK, and car insurance in four countries outside of the UK: Italy, Spain, France and the USA.

The Group also includes Admiral Money which provides unsecured personal loans and car finance in the UK through Admiral Financial Services Limited and a law firm, Admiral Law Limited.

Admiral Group plc is a company incorporated in the United Kingdom with a registered office at Tŷ Admiral, David Street, Cardiff CF10 2EH. Its shares are listed on the London Stock Exchange.

The Group and its UK regulated insurance entity, Admiral Insurance Company Limited is subject to supervision by the Prudential Regulation Authority (PRA) and the Financial Conduct Authority (FCA) in the UK. The contact details for these supervisory authorities are as follows:

	PRA	FCA
Name	Prudential Regulation Authority	Financial Conduct Authority
Address	Bank of England 20 Moorgate London EC2R 6DA	12 Endeavour Square London E20 1JN

Where relevant, Group subsidiaries outside of the UK are subject to financial supervision by the local supervisory authority.

The Group's insurance entity registered in Gibraltar, Admiral Insurance (Gibraltar) Limited (AIGL), is subject to Solvency II regulation and is supervised by the Gibraltar Financial Services Commission. The contact details for this supervisory authority are as follows:

	GFSC		
Name	Gibraltar Financial Services Commission		
Address	PO Box 940 Suite 3, Ground Floor Atlantic Suites Europort Avenue GX11-1AA Gibraltar		

The Group's insurance entity registered in Spain, Admiral Europe Compañía de Seguros, S.A. (AECS), is subject to Solvency II regulation and is supervised by the Dirección General de Seguros y Fondos de Pensiones (DGSFP). It has prepared a separate 2022 Solvency and Financial Condition Report in line with the requirements of the DGSFP.

The contact details for this supervisory authority are as follows:

	DGSFP
Name	Dirección General de Seguros y Fondos de Pensiones
Address	Paseo de la Castellana, 44. 28046 Madrid

The Group's US insurer, Elephant Insurance Company, is not subject to Solvency II regulation. The contact details for its supervisory authority are as follows:

	VA BOI
Name	Virginia State Corporation Commission Bureau of Insurance
Address	1300 E. Main Street Richmond Virginia 23219

Details of the Group's auditor are as follows:

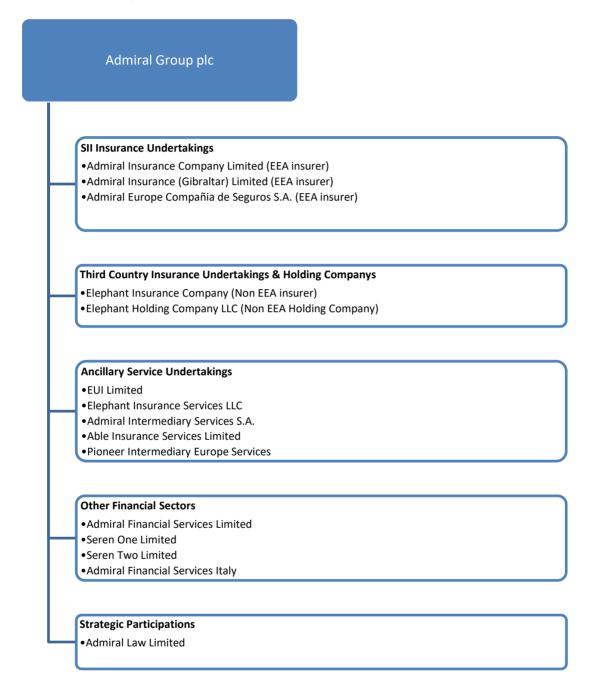
	Deloitte
Name	Deloitte LLP
Address	1 New Street Square London EC4A 3HQ

As noted above, the Group is listed on the London Stock Exchange. At 31 December 2022, the Company's issued share capital comprised a single class of shares referred to as ordinary shares. Details of the share capital and shares issued during the year can be found in the Group's 2022 Annual Report (note 12d to the Group financial statements). Major shareholders as at 31 December 2022 were as follows:

Major shareholders	% Shareholding at 31-Dec-22
Henry Engelhardt & Diane Briere de l'Isle	8.1%
Mawer Investment Management Ltd.	7.2%
BlackRock, Inc.	5.7%
Moondance Foundation	4.8%
Vanguard Group Holdings	4.1%
FMR LLC	3.9%
N.M. Rothschild & Sons Ltd.	3.0%
David & Heather Stevens	2.8%
Münchener Rückversicherungs-Gesellschaft AG	1.7%

GROUP STRUCTURE

The chart below shows the major subsidiaries of the Group's Parent Company, grouped by Solvency II classification. For further details of the subsidiary undertakings, country of incorporation and class of shares held by the parent company refer to the Group's 2022 Annual Report (note 12f to the Group financial statements).



The Group's major activities are summarised in the following sections:

Insurance Undertakings (SII and Third Country undertakings)

At 31 December 2022, the Group had insurance businesses in five geographical locations: the UK, Italy, Spain, France and the USA. As noted above, three of the Group's insurance undertakings (AICL, AIGL and AECS) are SII insurers whilst the fourth, Elephant Insurance Company (EIC), is registered in the USA and therefore classified as a Third Country undertaking.

The table below summarises the Group's material Solvency II lines of business:

Motor Vehicle Liability	Private motor insurance, capturing bodily injury liabilities (including liabilities that may potentially settle by way of Periodic Payment Order in the future) and third-party property damage.
Motor Vehicle Other	Private motor insurance, capturing accident damage liabilities (including fire, theft and windscreen liabilities).
Fire and damage to other property	Household insurance, capturing accidental damage, escape of water, fire, weather and subsidence liabilities.
General Liability	Household insurance capturing public liability risks.
Assistance and Miscellaneous Financial Loss	Any other risks arising from travel insurance, pet insurance and insurance products that supplement the core private motor and household insurance products.
Annuities stemming from Non- Life insurance contracts and relating to insurance obligations other than health insurance obligations	Private motor insurance liabilities arising through claims settled as Periodic Payment Orders. The Group has no Non-Life insurance contracts relating to health insurance obligations.

Ancillary Services Undertakings

The Group's insurance intermediaries are classified as Ancillary Services Undertakings for Solvency II purposes. These entities are non - regulated (as per the definition in Article 2(4) of Directive 2002) with principal activities that are deemed to be ancillary to the Group's insurance undertakings. The most material entity is EUI Limited which provides intermediary services for insurance underwriting in the UK.

Other Financial Sectors

The Group's, Admiral Financial Services Limited (AFSL) is classified as a non-regulated entity under Solvency II, carrying out financial activities within Own Funds of Other Financial Sectors. It provides unsecured personal loans and car finance in the UK.

Seren One Limited and Seren Two Limited are Special Purpose Entities (SPE) set up by the Group in relation to the Admiral, whereby the Group has securitised certain loans by the transfer of the loans to the SPE. The securitisation enables a subsequent issuance of debt by the SPE to investors who gain the security of the underlying assets as collateral.

Strategic Participations

All other entities in the Group are classified as Strategic Participations. In 2022 the principal activities were financial services (AFSL, Seren One and Seren Two) and legal services (Admiral Law).

SIGNIFICANT EVENTS DURING THE REPORTING PERIOD

Changing Economic Outlook

Admiral has reviewed and continues to monitor the Group's solvency and liquidity positions in response to market volatility and wider economic uncertainty, considering factors such as increases in inflation, the wider impact of supply chain disruption, surging energy prices and the pressures on individual household finances leading to a "cost of living crisis" in many countries. Some of the current trends in risks most impacted by the changing economic outlook.

Geopolitical Instability

The Russian invasion of Ukraine and an escalation of geopolitical tensions led to a review of potential exposure across the Group's PR&U's. From a solvency perspective the impact has been assessed as immaterial at this time, and monitoring of geopolitical tensions is ongoing.

A.2. UNDERWRITING PERFORMANCE

The tables below show the Group's underwriting performance (premiums, claims and expenses in line with QRTs S.05.01 and S.05.02) summarised by Solvency II line of business and by geographical location. The tables are prepared on a financial statement basis and are reconciled to the Group profit in Section A.4 below. Total Group net premiums earned of £911 million (which does not form part of the profit reconciliation in Section A.4) can be agreed to note 5 of the Group Financial statements within the 2022 Annual Report.

31-Dec-22	Net Premiums Written	Net Premiums Earned	Net Claims Incurred	Net Expenses Incurred	Other Expenses*1	Total
Motor Vehicle Liability	471.2	476.3	(244.5)	(158.7)		73.1
Motor Vehicle Other	269.6	263.4	(110.4)	(113.1)		39.9
Fire and damage to other property	62.8	58.0	(51.6)	(22.1)		(15.7)
General Liability	0.5	0.5	(0.4)	(0.2)		(0.1)
Assistance and Miscellaneous Financial Loss	123.2	112.8	(55.9)	(18.8)		38.1
Annuities stemming from non-life insurance contracts (Life)	0.0	0.0	(14.1)	(1.7)		(15.8)
Total	927.3	911.0	(476.9)	(314.6)	0.3	119.8

 $^{{\}bf *1}\ Other\ expenses\ represent\ intra-group\ comparison\ expenses\ that\ are\ eliminated\ for\ the\ purposes\ of\ the\ Group\ financial\ statements.$

The following table shows the comparative underwriting performance for 2021:

31-Dec-21	Net Premiums Written	Net Premiums Earned	Net Claims Incurred	Net Expenses Incurred	Other Expenses ^{*1}	Total
Motor Vehicle Liability	488.2	502.8	(182.3)	(154.6)		165.9
Motor Vehicle Other	244.1	234.5	(72.3)	(97.5)		64.7
Fire and damage to other property	52.5	49.4	(30.9)	(19.4)		(0.9)
General Liability	1.3	1.2	(0.8)	(0.4)		0.0
Assistance and Miscellaneous Financial Loss	84.5	67.1	(26.4)	(6.2)		34.5
Annuities stemming from non-life insurance contracts (Life)	0.0	0.0	3.3	0.4		3.7
Total	870.6	855.0	(309.4)	(277.7)	7.8	275.7

^{*1} Other expenses represent intra-group comparison expenses that are eliminated for the purposes of the Group financial statements.

Analysis by Line of Business

The first table above shows that the Group achieved an underwriting profit of £119.8 million in 2022, a decrease of £155.9 million from 2021 (£275.7 million). The tables provide a split of underwriting profit by Solvency II line of business.

As noted on the QRTs in Appendix 3 premiums, claims and expenses within Group insurance businesses are not typically allocated to these individual lines of business for the purposes of internal or external reporting and so therefore simplifications have been utilised to make this allocation for the purposes of QRT disclosure.

The split of underwriting profit by line of business shows that the motor insurance lines of business (motor vehicle liability, motor vehicle other and Life (relating to PPOs)) report a combined profit of £97.2 million.

The Fire and Damage to Property and General Liability lines can be attributed to the UK Household business. A total underwriting loss of £15.8 million is reported.

Finally, the Assistance and Miscellaneous Financial Loss lines of business primarily relate to the ancillary products underwritten by the Group and contribute an underwriting profit of £38.1 million.

Analysis by Geographical Location

31-Dec-22	Net Premiums Written	Net Premiums Earned	Net Claims Incurred	Net Expenses Incurred	Other Expenses*1	Total
ик	672.3	659.0	(263.4)	(179.7)		215.9
USA	102.8	107.1	(102.6)	(64.6)		(60.1)
Italy	76.8	73.4	(51.3)	(31.4)		(9.3)
Spain	25.8	23.5	(18.8)	(17.0)		(12.3)
France	49.6	48.0	(40.8)	(21.9)		(14.7)
Total	927.3	911.0	(476.9)	(314.6)	0.3	119.8

^{*1} Other expenses represent intra-group comparison expenses that are eliminated for the purposes of the Group financial statements.

The following table shows the comparative analysis by geographical location for 2021:

31-Dec-21	Net Premiums Written	Net Premiums Earned	Net Claims Incurred	Net Expenses Incurred	Other Expenses ^{*1}	Total
ик	634.7	624.4	(140.9)	(172.2)		311.3
USA	94.7	98.3	(70.4)	(46.0)		(18.1)
Italy	72.1	71.3	(49.9)	(34.2)		(12.8)
Spain	21.8	20.5	(14.1)	(10.6)		(4.2)
France	47.3	40.5	(34.1)	(14.7)		(8.3)
Total	870.6	855.0	(309.4)	(277.7)	7.8	275.7

^{*1} Other expenses represent intra-group comparison expenses that are eliminated for the purposes of the Group financial statements.

The table above analyses the Group underwriting performance by geographical location. The UK Insurance business generates the majority of the Group underwriting profit of £215.9 million, with the Group's International businesses in total contributing an underwriting loss of £96.4 million (all before elimination of intra-group comparison expenses).

The underwriting performance analysis excludes other revenue generated from the sale of additional products alongside the core motor insurance policy. Therefore, the combined international

underwriting loss is different to the International Car Insurance segment loss of £53.8 million reported in the Group's 2022 Annual Report.

Other revenue generated by the UK and International businesses is reported within Section A.4 below (Performance of Other Activities).

Solo Entity Premiums, Claims and Expenses

31-Dec-22	Net Premiums Written	Net Premiums Earned	Net Claims Incurred	Net Expenses Incurred	Other Expenses	Total 2022
AICL	144.8	145.0	(102.9)	(33.4)		8.7
AIGL	604.5	590.9	(228.1)	(199.0)		163.8

As detailed in the QRTs in Appendix 3 to this report, total Non-Life and life premiums, claims for the Group's two SII solo entities AICL and AIGL are shown in the table above. Both entities report an underwriting profit, with the more material underwriting profits in AIGL reflecting its higher net share of UK motor insurance and profits generated by the motor policy upgrade products.

A.3. INVESTMENT PERFORMANCE

The tables below show a breakdown of investment income by type for both 2022 and 2021:

31-Dec- 22	GROUP		AICL		AIGL	
	2022	2021	2022	2021	2022	2021
Investment return on assets classified as						
FVTPL	8.4	3.6	0.5	0.1	4.5	4.0
Unrealised gains on forward contracts	0.5	0.0	0.0	0.0	0.0	0.0
Investment return on debt securities classified as FVOCI	52.6	39.7	5.4	3.9	37.0	32.8
Investment return on deposits with credit institutions	2.0	0.6	0.1	0.1	1.9	0.5
Notional accrual for reinsurer's share of investment accrual	(20.0)	(1.6)	0.0	0.0	(20.0)	(1.0)
Interest receivable on cash and cash equivalents	1.2	0.3	0.0	(0.1)	2.0	2.7
Total	44.7	42.6	6.0	4.0	25.4	38.9

Group Investment and interest income in 2022 was £44.7 million. The underlying rate of return for the year (excluding accruals related to reinsurance contract funds withheld) on the Group's cash and investments was 1.6% (2021: 1.1%).

The accrual for reinsurers' share of investment return relates to the majority of AIGL's quota share reinsurance contracts, which operate on a funds withheld basis.

In addition to the investment income recognised in the IFRS income statement, the Group also recorded a net loss of £15.7 million (2021: net loss of £9.3 million) in the Fair Value reserve within Equity as a result of unrealised losses arising on financial assets classified as fair value through other comprehensive income.

Investment income in the solo entities was £6.0 million and £25.4 million for AICL and AIGL respectively.

A.4. Performance of other activities

The table below summarises revenue and expenses from other activities and also provides a reconciliation of the information in Sections A.2, A.3 and A.4 to the profit as per the Financial Statements of the Group and solo entities.

	GRO	DUP	AICL		AIGL	
	2022	2021	2022	2021	2022	2021
Net Underwriting Results as per Section A.2	119.8	275.7	8.7	39.8	163.8	232.3
Net Investment Result as per Section A.3	44.7	42.6	6.0	4.0	25.4	38.9
Other Activities:						
Other Revenue	319.1	382.2	6.8	7.1	11.7	21.8
Profit Commission	170.9	304.5	0.0	0.0	(218.6)	(196.4)
Gain on Disposal	0.0	404.1	0.0	0.0	0.0	0.0
Other Net Costs	(172.9)	(267.9)	0.0	(0.1)	(5.9)	(6.3)
Finance Costs	(12.6)	(12.0)	0.0	0.0	1.6	(2.4)
Statutory Profit Before Tax	469.0	1,129.2	21.5	50.8	(22.0)	87.9
Taxation expense	(97.1)	(132.5)	(4.0)	(9.5)	7.9	(0.9)
Statutory Profit After Tax	371.9	996.7	17.5	41.3	(14.1)	87.0

Outside of underwriting and investment activities, the Group's other activities are shown in the table above. The material financial statement line items are discussed individually below:

Other revenue

The primary sources of other revenue are:

 Contribution from additional products and fees, including revenues earned on the sale of products supplementing the core insurance policies, administration and other charges paid by policyholders, referral fees, revenues from policies paid by instalments and vehicle commission charges paid by reinsurers and co-insurers.

Profit Commission

Profit commission receivable from co-insurers and reinsurers in 2022 was £170.9 million (2021: £304.5 million) at Group level. AIGL reports net profit commission payable of £218.6 million (2021: £196.4 million) as intra-group profit commission payable more than offsets profit commission receivable from quota share reinsurers.

Other Net Costs

Other costs primarily relate to the other revenue noted above, being internal costs allocated to the generation of contribution from other products and fees, and also comparison expenses.

This category also includes central group costs that are not allocated to individual businesses – net share scheme charges being the most significant.

Lease Commitments

Admiral Group holds various properties under leasing arrangements that are recognised as right-of use assets and lease liabilities. A maturity analysis of lease liabilities based on contractual undiscounted cashflows is set out below:

	2022	2021
Within one year	10.2	12.9
Within two to five years	35	41.8
Over five years	57.7	68.1
Total commitments	102.9	122.8

There are no material leasing arrangements in place for the solo entities.

A.5. ANY OTHER INFORMATION

None.

B. System of Governance (Un-Audited)

B.1. GENERAL INFORMATION ON THE SYSTEM OF GOVERNANCE

STRUCTURE OF THE ADMINISTRATIVE, MANAGEMENT OR SUPERVISORY BODY

The Board is responsible for promoting the long term, sustainable success of the Group and its shareholders and is the principal decision-making forum for the Group providing entrepreneurial leadership, both directly and through its Committees, and delegating authority to the Executive team. The solo entities AICL and AIGL have respective individual Board meetings that act in the same manner as the Group Board.

The Group's 2022 Annual report (Governance section) provides further detail of the role of the Board and other information such as Board activity during the period.

The Board has delegated authority to a number of permanent Committees to deal with matters in accordance with written Terms of Reference. The Committees of the Group Board - Audit, Remuneration, Risk and Nomination and Governance (as shown in the diagram below).



All the Board Committees are chaired by an independent Non-Executive Director except the Group Nomination and Governance Committee which is chaired by the Chair of the Board. All the Board Committee members are independent NEDs, except for Group Committee which contains a majority of independent NEDs. Appointments to the Committees are made by the Board on the recommendation of the Group Nomination and Governance Committee and are for a period of up to three years, which may be extended for two further three-year periods, provided the Director remains independent.

The Committees are constituted with written Terms of Reference that are reviewed annually to ensure that they remain appropriate and reflect any changes in good practice and governance. These Terms of Reference are available on request from the Company Secretary and can also be found on the Company's website: www.admiralgroup.co.uk. Directors are fully informed of all Committee matters by the Committee Chairs reporting on the proceedings of their Committee at the subsequent Board meeting. Copies of Committee minutes are also distributed to the Board.

The AICL and AIGL subsidiary Boards are chaired by Non-Executive Directors.

MATERIAL CHANGES IN THE SYSTEM OF GOVERNANCE

The following changes in membership of the Group Board and its Committees occurred during the year:

- Jean Park was appointed as a member of the Nomination and Governance Committee and as Senior Independent Director with effect from 1 January 2022.
- Bill Roberts was appointed as a member of Nominations and Governance Committee on 21 January 2022.
- Due to Jean Park's temporary medical leave of absence which was effective from 22 February 2022, the following interim appointments were agreed:
 - The appointment of Justine Roberts as Interim Senior Independent Director effective from 22 February 2022.
 - The appointment of Andy Crossley as Interim Risk Committee Chair effective from 22 February 2022.
 - The appointment of JP Rangaswami as an Interim member of the Remuneration Committee effective from 22 February 2022.
 - The appointment of Karen Green as a permanent member of the Risk Committee which was effective from 1 June 2022.

The following changes were made in respect of the AIGL solo entity Board during the year:

Elicia Bravo joined the AIGL Board on 24 May 2022

Following the completion of an internal governance review in 2020, AICL and AIGL established Audit Committees focused on matters relevant to these solo entities. Prior to this the Audit Committee function for AICL had been captured within the Group Audit Committee. The AIGL Audit Committee was established in late 2020 and the AICL Audit Committee was established in early 2021.

There were no other material changes in the Group system of governance during the year.

REMUNERATION POLICY

Key Principles of Admiral Remuneration Arrangements

Admiral is committed to the primary objective of maximising shareholder value over time in a way that also promotes effective risk management and excellent customer outcomes ensuring that there is a strong link between performance and reward. This is reflected in the Group's Remuneration Policy of paying competitive, performance-linked and shareholder-aligned total remuneration packages comprising basic salaries coupled with participation in performance-based share schemes to generate competitive total reward packages for superior performance.

Fixed remuneration at Admiral comprises base salaries, benefits and pension. In line with the principles outlined above, base salaries are fixed and reflect the individual's responsibilities, role, job size and performance. Market and economic conditions and developments in governance are also considered when setting base salaries and determining the appropriate benefits and pension provisions.

Longer-term performance-based reward is provided through the Discretionary Free Share Scheme which is outlined below. The balance between fixed and variable remuneration ensures that an

element of overall reward is linked to longer-term Group Strategy and risk management as well as to shareholder and customer value.

Two share schemes are operated within the Group, as follows:

(i) The Approved Share Incentive Plan (the SIP)

Eligible UK based employees who have served a minimum tenure at Admiral qualify for awards under the SIP based upon the performance of the Group in each half-year period. The maximum award for each year is £3,600 per employee. The awards are made with reference to the Group's performance against prior year profit before tax. Employees must remain in employment for the holding period (three years from the date of award) otherwise the shares are forfeited.

(ii) The Discretionary Free Share Scheme (the DFSS)

Employees across the Group receive DFSS awards based upon role and individual performance. Under the DFSS, individuals receive an award of free shares at no charge. The majority of employees receive DFSS awards subject to the below criteria, although some business units and a small number of senior management receive DFSS awards subject to alternative vesting criteria.

For the majority of receipients,50% of the shares awarded at the start of the three-year vesting period are guaranteed to vest subject to continued employment until the vesting date. Executive Directors have no guaranteed shares, as their whole award is subject to performance conditions.

The remaining percentage are subject to the Group performance criteria which are the three measures below with equal weighting.

Performance Measure	Threshold	Maximum	Vesting Schedule
Earnings per Share	120p	150p	25% for achieving threshold, rising to 100% for maximum performance
Total Shareholder Return (TSR) for Admiral vs. FTSE 350	Median	Upper quartile	25% for median, rising to 100% for upper quartile
			25% for achieving threshold, rising to 75% for reaching stretch at 30% ROE, rising to 100% for maximum
Return on Equity (ROE)	20%	40%	performance

DFSS bonus

Admiral pays a bonus (the 'DFSS bonus') that is equivalent to the actual dividends paid out to shareholders calculated on the number of unvested DFSS awards held. This is in place of, not additional to, a conventional cash bonus scheme. This approach is aligned to Admiral's culture by prioritising collective, longer term success over short term, individual performance and also maintains a direct link to shareholder dividends. The DFSS bonus payable to Executive Directors is subject to a +/- 20% adjustment based on performance against a scorecard of non-financial measures which includes customer outcomes and performance against strategic objectives.

Pension Provisions

The Group operates a Defined Contribution Scheme which is available to all employees following completion of their probationary period. In the UK, the Group matches employee contributions to a maximum of 6% of base salary subject to a maximum employer contribution of £15,000.

The Remuneration Report within the Group's 2022 Annual Report contains further information about the DFSS scheme and the Remuneration Policy for Executive Directors of the Group.

MATERIAL RELATED PARTY TRANSACTIONS

Details relating to the remuneration and shareholdings of key management personnel are set out in the Directors' Remuneration Report within the Group's 2022 Annual Report. Key management personnel are able to obtain discounted motor insurance at the same rates as all other Group staff, typically at a reduction of 15%.

The Board considers that only the Executive Directors of Admiral Group plc are key management personnel. Aggregate compensation for the Executive Directors is disclosed in the Directors' Remuneration Report within the Group's 2022 Annual Report.

B.2. FIT AND PROPER REQUIREMENTS

The Admiral Group Nominations and Governance Committee reviews and approves the Admiral Group plc Senior Managers and Certification Regime (SMCR) Policy. The Fitness and Propriety section of the policy (Appendix 3) aims to ensure that all senior individuals who represent the organisation meet the fit and proper requirements in terms of qualifications, capability, honesty and integrity.

As per the Policy, all prospective senior management appointments shall fill out a checklist prior to an offer being made. The checklist includes details of the candidate's knowledge, competence and experience to perform the role, and a declaration from the senior manager responsible for the recruitment to confirm the assessment of the candidate's fitness and propriety was carried out in line with this Policy. In addition, the candidate will be subject to interviews with appropriate members of staff, who will help complete the assessment of the candidate's fitness and propriety in relation to that role.

In order to ensure that the individuals running the organisation are fit and proper a number of checks are undertaken including;

- Previous employment history
- Educational background check*1
- Professional qualifications and membership check*1
- Notification of appointment to regulator
- Information on potential conflicts of interest
- Criminal history checks
- Credit checks
- Identity checks
- Directorship check
- Financial sanctions check

^{*1} Where deemed necessary

The Admiral Group plc Senior Managers and Certification Regime (SMCR) policy is owned by the Head of Group Compliance and is reviewed annually to ensure that it is in line with all relevant regulations and remains fit for purpose. The Head of People Services is responsible for ensuring the Fit and Proper section of the policy is adhered to when appointing senior managers. In addition, all senior management are subject to requirements laid out by the UK regulators (FCA and PRA), through the Senior Managers and Certification Regime.

B.3. RISK FUNCTION

The Group Risk Function is responsible for updating and maintaining the Enterprise Risk Management Framework (ERMF). It is responsible for ensuring that there is an appropriate understanding and awareness of risks across Admiral Group, for managing Group-level risks, for providing overview and challenge to entity risk teams, and for communicating the risk management approach to all stakeholders. Group Risk reports on adherence to the Group Risk Appetite, and to triggers and limits agreed by the Group Board, and owns the regulatory reporting in relation to Solvency II requirements, for example the Own Risk and Solvency Assessment (ORSA).

Risk management system including the own risk and solvency assessment (ORSA)

The Group has a 'three lines of defence' approach to Risk Management, the scope of which also applies to the solo entities AICL and AIGL. The 'first line of defence' describes the controls the Group has in place to deal with the day-to-day business. Controls, which are designed to appropriately mitigate risk, are managed by the business unit and overseen by the business unit Risk Management Committees which ensures compliance and reviews control breakdowns, inadequacy of process and unexpected events.

The 'second line of defence' describes the Committees (primarily the Group Risk Committee) and functions that are in place to provide an oversight of the effective operation of the internal control framework. These committees review the management of risk in relation to the particular risk appetite of the business, as determined by the Board. The 'second line' is reinforced by the advisory and monitoring functions of Risk and Compliance. Risk defines and prescribes risk assessment processes for the business, maintains risk registers and undertakes regular reviews of these risks and controls in conjunction with line management. Compliance provides advice on all areas of regulatory principles, rules and guidance, including reviewing any regulatory changes, and undertakes monitoring activity on key areas of regulatory risk and policy adherence.

The 'third line of defence' describes the independent assurance provided by the Group Audit Committee and the Group Internal Audit function that reports to that Committee. Internal Audit undertakes a programme of risk-based audits covering all aspects of both the first and second lines of defence. The findings from these audits are reported to all three lines, i.e. line management, the executive and oversight committees and the Audit Committee.

The Group's Enterprise Risk Management Framework (ERMF) is described in Section C (Risk Profile) below.

ORSA

Admiral Group plc's Risk Strategy is directly linked to its business plan and model. The approach is embedded in the ORSA and links to the business planning process.

The Group Risk Function defines and prescribes the financial and operational risk assessment processes for the business; performs second line reviews, including reserving and capital modelling processes; maintains the risk registers; undertakes regular reviews of these risks in conjunction with line management; delivers the ORSA; and records any actual losses or near misses that occur as a consequence of the realisation of risk.

The Chief Risk Officer has responsibility for ensuring that managers are aware of their risk management obligations, providing them with support and advice, and ensuring that the risk management strategy is properly communicated. Reports are produced showing the most significant risks identified and the controls in place. Internal Audit uses the risk registers to plan and inform their programme of audits around the most significant risks to the Group to ensure that the prescribed controls are in place and are operating effectively.

The Group produces an ORSA Report which includes as supporting documents/ appendices the ORSA reports produced for each of the solo insurance entities (AICL, AIGL, AECS, EIC) to support their Board's review and challenge of the relevant components of the Group ORSA Report.

ORSA Approval Process

On an annual basis or following significant changes in the risk profile of the business, the Group Risk Function will produce an ORSA Report, in line with the ORSA Policy and the relevant Solvency II regulations.

The annual and any ad hoc ORSA reports are reviewed and challenged by the Group Risk Committee prior to submission to the Group Boards for approval.

The Board approved report is also submitted to the PRA and GFSC for information purposes, and to receive feedback on the quality and suitability of the report.

Group Determination of Solvency Requirements

The quantification of the capital required to support the risks faced in the operation of the Group's businesses, on both a Regulatory and Economic (ultimate) basis is included in the ORSA. The regulatory SCR is calibrated to a one-year loss, whereas the economic SCR is calibrated to both a one year and on an ultimate basis. The ORSA considers both bases in order to provide a quantification of the differences between the two viewpoints. In addition, analyses of the key drivers of economic (ultimate) capital needs and regulatory capital requirements are also considered.

Admiral is currently developing an internal model and intends to seek approval from the PRA and the GFSC to calculate the regulatory SCR using a Partial Internal Model (PIM) for Group and AIGL. The PIM also includes AICL risks and regulatory approval is being considered for this entity. Whilst Admiral completes this development, the Group's regulatory capital requirement is based on the Solvency II standard formula with a Capital Add-On to reflect recognised limitations in the standard formula, (predominantly in respect of profit commission arrangements within co- and reinsurance contracts and risks arising from Periodic Payment Order (PPOs) claims).

Refer to Section C for a review of the Group's basis for calculating Regulatory capital requirements.

Internal control system

The Admiral Group Internal Control Policy documents the procedures in place within the Group (that also cover the solo entities AICL and AIGL), to ensure there is an effective internal control framework operating. The internal control system is managed through both the effective operation of the systems of governance in place within the Group. The design, implementation and operating effectiveness of the control activities are monitored and reported regularly through the 'three lines of defence' mechanism adopted by the Group.

The Internal Control framework is broadly defined as continually operating processes, affected by the Board of Directors, management and all levels of personnel, designed to provide reasonable assurance regarding the achievement of objectives in the following categories:

- Effectiveness and efficiency of operations in view of its risks and objectives
- · Availability and reliability of financial and non-financial information
- Compliance with applicable laws, regulations and administrative provisions

Internal control consists of five interrelated components:

- Control environment sets the tone of an organisation through the business plan, risk appetite and risk profile.
- Risk assessment understanding and assessment of the risks both current and emerging, and
 risk drivers which would impact on the ability of the entity to achieve the business' objectives
- Control activities policies and procedures that help ensure necessary actions are taken to address risks to achieve the business' objectives.
- Information and Communication pertinent information must be identified, captured and communicated in a form and timeframe that allows relevant individuals to carry out their responsibilities.
- Monitoring Internal control systems need to be monitored to assess the quality of the internal control system over time. This is accomplished through ongoing monitoring activities, with deficiencies in the internal control framework reported to senior management and the Board.

These components work to establish the foundation for sound internal control within the Group through directed leadership, shared values and a culture that emphasises responsibility and accountability for control.

The Group's control environment is determined by the Admiral Group Board of Directors, supported by a number of committees who have set the tone of the organisation through the Admiral culture, principles, business plan and risk appetite.

The key risks are identified via the Group's risk universe and the corresponding controls are considered as key controls. Key control activities are mapped to primary risks held within the Group's risk universe.

Line 1 (operational functions) are responsible for monitoring all the risks facing their operation, whether this be through call monitoring, file reviews or audit reviews as well as responsible for designing and implementing control activities within their area based on the risks identified. The controls are documented within the risk registers for reference and to maintain an audit trail. Results

of monitoring activities are provided to operation managers, and subsequently reported on through the Admiral Group Governance structure.

Line 2 (Risk and Compliance, Actuarial functions) are responsible for the oversight of the Line 1 monitoring. This is done through:

- Risk reviews business unit risk and controls discussed at Risk Management Committees (RMCs) with material risks and Key Reporting Indicators (KRIs) presented to Group Risk Committee in the Consolidated Risk Report
- Compliance Advice and Compliance Monitoring Reviews presented to Group Risk Committee
- Actuarial and validation reviews

Line 3 (Internal Audit) is responsible for conducting an objective and independent appraisal of all the Group's activities, financial and otherwise, through a risk-based plan, approved annually by the Group Audit Committee.

In addition to the three lines of defence, the Group also monitors the internal control activities and framework through the use of external auditors and consultancies. External reviewers are responsible for the oversight of specific processes within the Group, depending on the scope of the review they are required to undertake.

B.4. COMPLIANCE FUNCTION

The Group Compliance Function sets the strategic direction for the business on Compliance matters and provides oversight and assurance to the Board over the effectiveness of the second line Compliance Teams in delivering its oversight of the delivery of the first lines regulatory responsibilities and adherence to the rules and guidelines set by the FCA and PRA, along with other regulatory bodies as applicable.

The Group Compliance Function is responsible for the design, implementation, monitoring, and review of the Group's Conduct Risk Management Framework as well as the identification and communication of any new requirements arising from changes in regulation. The Function, alongside Group Risk, oversees the Line 1 processes for identifying, owning and ongoing management of Conduct Risk, including the implementation of new regulatory requirements. The function also has the responsibility for the Group Policies, ensuring they are reviewed and approved in a timely manner. They are also responsible for the oversight and monitoring of the Groups Minimum standards. The Head of Group Compliance provides regular reports to the Group Risk Committee who monitor Conduct risk in relation to the Conduct Risk appetite approved by the Group Board. Regular Compliance reporting is also provided to the subsidiary boards including the EUI, AIGL, AICL and AECS Boards.

The Group Compliance Function works with the Group Risk Function to provide advice and resolution to risk events as they arise. Management of customer outcome risk events is completed in line with the Group Risk Management Policy.

B.5. Internal audit function

The Group Internal Audit function is responsible for conducting an objective and independent appraisal of the Group's activities, financial and otherwise, through a risk-based plan, approved annually by the Group Audit Committee. It is responsible for evaluating and reporting to the Group

Board and the Group Audit Committee, and thereby providing them with assurance on the operating effectiveness of controls that management has put in place.

Internal Audit is also responsible for providing assurance over the arrangements for risk management, control and governance, compliance with internal policies, procedures and controls, and value for money, where relevant to each audit assignment. The Group Internal Audit department shall report to the relevant Board/Committee the findings and recommendations from their review, including the time period envisaged to remedy any shortcomings, and follow up on any recommendations made on a timely basis. It remains the duty of management to operate these arrangements, to determine whether or not to accept audit recommendations and to recognise and accept the risks of not taking action. Management need to provide an appropriate level of justification and where applicable supporting documentation to justify their reasoning, when choosing to accept the given risk, or decline a recommendation.

Each year, the Group Head of Internal Audit presents a Group Internal Audit plan to the Group Audit Committee for approval detailing the audits that will be carried out in the year ahead. The Plan is based on a methodical risk analysis taking into account all activities and the complete system of governance, as well as expected developments of activities and innovations. Significant areas of risk, per the Risk Registers, are considered for inclusion in the Annual Audit Plan. Any audits graded red in colour are considered for review within a 12 month period until they are in a non-red status.

Independence and Objectivity of the Internal Audit Function

Per the Group Internal Audit Policy, the Internal Audit department and all of its employees must be functionally and organisationally independent of the business processes, events and transactions of the company. The Internal Audit department will carry out its assignments with impartiality and is free to express its opinions in their reports. Amongst many matters, the Internal Audit department must have direct access to the Board of Directors, Group Audit Committee and the Chief Executive Officer and be able to report directly to these levels when they deem this necessary. Such independent structure should enable the internal auditor to render impartial and unbiased judgement, essential to the proper conduct of their work.

Internal Audit activity must be free from interference in determining the scope of internal auditing, performing work and communicating results.

Unless permission is granted by the Group Audit Committee Chair, an Internal Auditor will not perform an audit review in an area where they had a consultancy / operational role in the previous twelve months.

Where practical, areas under review shall be rotated amongst the staff in Internal Audit to avoid any potential conflict of interest.

B.6. ACTUARIAL FUNCTION

The Actuarial Function has a number of responsibilities in the area of technical provisions and also in providing an opinion on the adequacy of re-insurance and underwriting.

Solvency II requirements state that the Actuarial Function shall be carried out by persons who have knowledge of actuarial and financial mathematics, commensurate with the nature, scale and complexity of the risks inherent in the business, and who are able to demonstrate their relevant experience with applicable professional and other standards. The Actuarial Function should be free from influences that may compromise its ability to undertake its duties in an objective, fair and independent manner.

The Actuarial Function produces a written report ("The Actuarial Function Report") which is submitted to the Board, at least annually, documenting all tasks undertaken, identifying deficiencies and making recommendations to remedy these deficiencies. The report is designed to include the calculation of technical provisions, an opinion on overall underwriting policy and an opinion on the adequacy of reinsurance arrangements.

The responsibilities that fall under the remit of the Actuarial Function are segregated from other business activities to allow independent review and challenge, allowing the Actuarial Function to provide an independent opinion of the areas of Technical Provisions, Reinsurance and Underwriting. The validation, review and challenge is carried out by the second line Group Risk Function which enables clearer separation of activities and strengthens the independence. The Actuarial Function is comprised of suitably qualified individuals who have the skills and knowledge to make the decisions without the influence of others.

B.7. OUTSOURCING

The Group's Procurement and Outsourcing Policy ensures that any third party arrangement entered into by the Group does not lead to impairment of either the Group's systems of governance and internal control, or the relevant supervisory authority in monitoring compliance risks, does not unduly increase the operational risk and does not undermine continuous and satisfactory service to customers.

The Group outsources a number of critical and important functions across all businesses, to various third parties. The Group Procurement and Outsourcing Policy provides a clear guide to identify and manage outsourced relationships to a minimum standard based on the strategic risk the supplier poses to the Group.

Material intra-group outsourcing arrangements include the provision of insurance services by the Group's insurance intermediaries to the Group's regulated insurance entities. This includes EUI Limited in the UK, Admiral Intermediary Services S.A.U in Spain and Elephant Insurance Services LLC in the USA. In addition, the Group has shared IT development centres in India and Spain that provide services to both the Group's insurers and comparison websites. Intra-group outsourcing arrangements fall within the scope of the Group's outsourcing policy in a consistent manner to outsourcing arrangements external to the Group.

B.8. Any other information

Assessment of the adequacy of the system of governance

The Board is ultimately responsible for the Group's system of governance, including the system of risk management and internal control.

As noted in the Group's 2022 Annual Report, the Board confirms the Group's compliance with the principles and provisions of the UK Corporate Governance Code 2018 (the code) which is applicable to the year under review, and is considered to represent best practice for UK listed companies. This covers both the Group as a whole, and also the solo entities AIGL and AICL.

C. RISK PROFILE (UN-AUDITED)

RISK ASSESSMENT AND RISK MANAGEMENT

The Admiral Group Board is responsible for determining risk strategy and risk appetite across the Group, and for the Group's system of risk management and internal control. The Board has delegated the development, implementation and maintenance of the Group's risk management framework to the Group Risk Committee, which reports its activities to both the Board and also to the Group Audit Committee, for the purposes of reviewing and reporting on the overall effectiveness of this system.

The Group's 2022 Annual Report contains detailed information on the activities of the Group Risk Committee during the year along with the Committee's duties and responsibilities and the Group's Risk Management and Internal Control statement.

Risk is an essential part of the Group's business operations and informed risk taking is important in achieving the Group's immediate and future business objectives, whilst protecting its customers in the longer term. Risk is a core consideration when setting strategy, formulating business plans, managing performance and rewarding management success.

The ERMF at Admiral Group has been designed, implemented and embedded to provide the Board with oversight of the risks, as well as oversight of how those risks are managed across the Group. The framework operates to provide first, second and third lines of defence for all risks captured in Admiral's risk profile and risk universe. The framework is also used to help the wider business understand the various elements of risk management.

- i. The **Key Risks** to the business are identified based on the Level 1 Risks from the Admiral Risk Universe, with a further split to highlight other key risks on the grounds of materiality. All Key Risks are assigned an owner at a Group and Business Unit level.
- ii. **Risk Classifications** are assigned to each key risk on a materiality basis.
- iii. **Risk Drivers** are identified for each key risk.
- iv. **Board Risk Appetite Statements** are then assigned to define the approach to managing each of the risk drivers within appetite for the key risk category.
- v. **Key Risk Indicators (KRIs)** are monitored for each risk driver to act as early and ongoing warning indicators for the Board and Management Risk Appetite Statements.
- vi. **Triggers and Limits** are defined to reflect early and ongoing warning indicators such that a breach of a trigger or limit is not defined as a breach of the Board's risk appetite.

The Group Risk Appetite is owned and approved by the Admiral Group Board. The responsibility for the Group Risk Appetite is delegated to the Group Risk Committee which reviews all components prior to Board approval and monitors the performance of the business against the approved Group Risk Appetite through the Consolidated Risk Report (CRR) on a quarterly basis.

MATERIAL RISKS

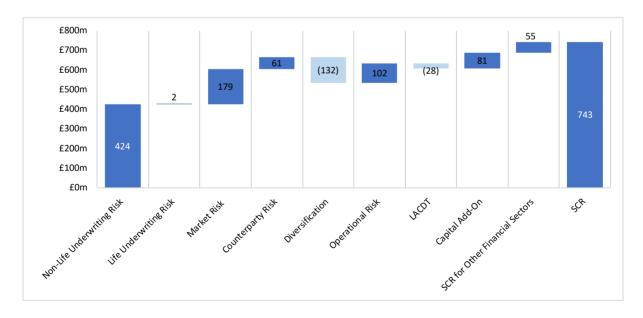
The material, or key risks to the Group are listed below, and may be mapped to the main categories of risk within the Solvency II Solvency Capital Requirement (SCR):

Key Risk	Risk Overview
Insurance, or Underwriting Risk	Uncertainty over the occurrence, amount or timing of claims arising on insurance contracts issued by the Group.
Market Risk	Fluctuations in the value of market prices of the Group's investment assets and liabilities, or in the income and expenses generated from these assets and liabilities.
Counterparty, or Credit Risk	The risk that counterparties (primarily either reinsurers or banks or other investment counterparties) default on obligations.
Liquidity Risk	The risk that the Group does not have sufficient financial resources to meet its liabilities when they fall due or can secure them only at excessive cost.
Operational Risk	Risks arising through operational processes and procedures. These include risks related to people, processes, IT systems, information security, business continuity and customer outcomes.
Group Risk	Risks, other than those captured within categories above arising across the Group's operations. These may relate to the Group's non insurance businesses (such as Comparison) or to other risks relating to the insurance businesses (such as loss of additional revenues from customers).

Each of these risk categories is discussed in further detail in sections C1 - C7 below, along with details of risk mitigating actions taken by the Group Board in respect of each risk. The Annual Report also provide further information on the Group's 'Principal Risks and Uncertainties', their impacts and the associated mitigating actions.

The Group's Solvency II SCR reflects the profile of these material risks. The chart below evidences that insurance, or underwriting risk is the Group's material risk concentration, comprising 57% of the YE 2022 SCR. There has not been a material change to this risk profile over the course of 2022 and there is not expected to be a material change during 2023.

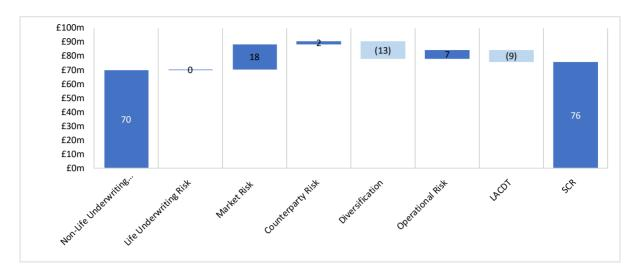
2022 Group Solvency Capital Requirement – by risk type



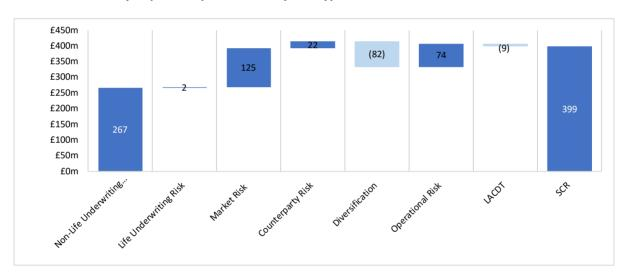
The Group's core and dominant line of business is UK motor and therefore the insurance, or underwriting risk is concentrated on the applicable SII lines of business for UK motor (primarily, non

life 'liability' and 'other' risks). The composition of the SCR for the solo entities AICL and AIGL is shown in the charts below:

2022 AICL Solvency Capital Requirement – by risk type



2022 AIGL Solvency Capital Requirement - by risk type



REGULATORY SOLVENCY CAPITAL REQUIREMENTS

The Group's Solvency Capital Requirement presented in the first chart above, is the Regulatory SCR which is prepared on a Standard Formula (SF) plus Capital Add-On (CAO) approach, as shown by the table below.

Regulatory SCR Calculation Approach	GROUP	AICL	AIGL
SF		✓	
SF plus Undertaking Specific Parameters (USP)			~
SF plus CAO	✓		

All entities applied the Volatility Adjustment (VA), an adjustment to the risk-free rate used in the discounting technical provisions to dampen the effect of widening bond spreads, at 31 December 2022.

As previously disclosed, the Group is preparing to make a Partial Internal Model submission to the UK and Gibraltar regulators. Ahead of the start of the Solvency II regime, the Group applied for a CAO to the standard formula to reflect recognised limitations in the standard formula with respect to Admiral's risk profile. These predominately relate to profit commission arrangements in coinsurance and reinsurance contracts and risks arising from claims including PPO claims.

The Group continues to develop its partial internal model to form the basis of calculation for future capital requirements. Further to the Board taking some time to review the model, Admiral is in the process of making changes which will ultimately simplify the internal model by aligning it with current business processes. Admiral intends to make a formal application for model approval to the regulator in due course. In the interim period before submission, the current capital add-on basis will continue to be used to calculate the regulatory capital requirement for the Group. For further detail, please refer to Sections C6 and E2 below.

The Regulatory SCRs for the Group's Solvency II regulated subsidiaries AICL, AIGL and AECS, are calculated on a standard formula basis. For the UK regulated subsidiary, AICL, and our European regulated subsidiary, AECS, the Group considers the standard formula to appropriately reflect the Company's risk profile.

For AIGL, the interaction of profit commission arrangements with external reinsurers and intragroup profit commission arrangements means limitations of the standard formula with respect to these risks cannot be addressed with a CAO. AIGL has obtained approval from the Gibraltar regulator (Gibraltar Financial Services Commission) to use Undertaking Specific Parameters (USPs) in its calculation of underwriting risk.

C.1. UNDERWRITING RISK

The Group's underwriting risk consists of Non-Life and Life components. As noted above, the material concentration of risk is within Non-Life underwriting risk, given the Group's focus on general insurance lines of business. Life underwriting risk arises through the settlement of claims on a Periodic Payment Order (PPO) basis, where annual index-linked settlements to claimants exposes the Group to life risks such as the claimant's life expectancy (longevity) and inflation.

Non-Life Underwriting Risks

Non-Life underwriting risk consists of the following components of risk:

- Non-Life premium risk
- Non-Life reserve risk
- Lapse risk
- Catastrophe risk

The valuation of Non-Life underwriting risk is driven by the premium and reserve risk component, with small contributions made by lapse and catastrophe risk.

The majority of Non-Life underwriting risk is accepted by the Group's Solvency II regulated subsidiaries AICL, AIGL and AECS. As a result, there is little difference between the sum of the components of Non-Life insurance for AICL, AIGL and AECS and the Group valuation. The key exception to this is catastrophe risk; the difference here is driven by exposure to natural weather catastrophes (primarily through hailstorms and flood events) in the USA due to risks underwritten by EIC.

Non-Life Reserve risk is driven by adverse development in the valuation of the liabilities which is mainly related to longer tailed bodily injury claims, particularly from the Group's UK motor business, which have greater uncertainty associated with the ultimate cost of claims than, for example, property damage claims (across both Motor and Household businesses). These claims can develop over a number of years so the reserve risk figure relates to several underwriting years.

The Group's retention of risk across underwriting years for the core UK motor business varies depending on the co-insurance and quota share reinsurance contracts in place for each year. The Group has historically used reinsurance (in the form of both co-insurance and quota share reinsurance, as well as excess of loss reinsurance) as a risk mitigation tool across all lines of business refer to the risk mitigation section below for further detail. In addition, the Group's Annual Report contains further information about the co-insurance and reinsurance arrangements in place for businesses across the Group (page 60 for UK Insurance and page 61 for International Insurance).

Premium risk is the risk that the Group incurs losses on risks arising in the twelve months after the valuation date. Premium risk consists of a lower proportion of bodily injury exposure, and therefore has a higher proportion of property damage in future claims experience which increases the diversification between claim types compared to reserve risk. This is due to premium risk considering the future occurrence and severity of claims, rather than the development of existing claims, of which property damage claims generally settle quickly.

LIFE UNDERWRITING RISKS

As noted above, the Group is exposed to life underwriting risks in respect of claims that have settled by way of a PPO. The risks relevant to the Group within the standard formula calculation of life risk are longevity risk and life expense risk. In addition, the Group's CAO captures inflation risk (refer to section C6).

The Group has a relatively low number of settled PPO claims, and therefore, life underwriting risk does not reflect a significant contribution of risk. In addition to this, diversification against the significant Non-Life insurance risks further reduces the element of the SCR attributable to life underwriting risk.

RISK MITIGATION

Underwriting risk is the Group's material risk and as noted above, a key part of the Group's risk mitigation strategy with respect to underwriting risk is the use of co-insurance and reinsurance (both proportional quota share reinsurance and non-proportional excess of loss reinsurance). In the core UK motor business, both co-insurance and quota share reinsurance contracts are utilised to mitigate risk.

In respect to proportional risk sharing agreements, the Group's net retained share of business after proportional co-insurance and reinsurance arrangements, for material businesses in the 2023 underwriting year, and at 31 December 2022 in relation to 2022, 2021, and 2020 underwriting years, is as follows:

Business	Net Retained Share 2023 UW Year	Net Retained Share 2022 UW Year	Net Retained Share 2021 UW Year	Net Retained Share 2020 UW Year
UK Car	22%	22%	22%	48.5%*
UK Household	30%	30%	30%	30%
UK Van	25%	25%	25%	25%

UK Other	100%	100%	100%	100%
Italian Motor	35%	35%	35%	35%
Spanish Motor	30%	30%	30%	30%
French Motor	30%	30%	32.5%	30%
US Motor	35%	40%	45%	50%

^{*}The UK Car retained share for 2020 includes quota share commutations completed in H1'22. The original net retained share for this year was 22%.

In line with the standard formula approach, underwriting risk capital requirements are calculated net of co-insurance and reinsurance. However, for UK Motor contracts, both co-insurance and proportional quota share reinsurance contracts allow Admiral to participate in the profitability of those portions of the book through profit commission arrangements. The Actuarial Function monitors the effectiveness of the Group's co-insurance and re-insurance arrangements on an ongoing basis, reporting findings to the Group Board at least annually. This process includes assessment of a range of areas such as reinsurance development, reinsurance performance and compliance with internal policies. The additional risks that the Group is exposed to through these contracts are captured in the Group's CAO – refer to section C6 below.

C.2. MARKET RISK

Admiral Group's investment strategy focuses on capital preservation and low volatility of returns. We have an asset liability matching strategy to control interest rates, inflation and currency risk. We hold a prudent level of liquidity and the investment portfolio has a high-quality credit profile.

In 2022, we focused on asset liability matching, and invested flows into high quality assets to take advantage of rising risk-free rates, whilst being cautious on the credit outlook. The Group holds a range of government bonds, corporate bonds, alternative and private credit assets, alongside liquid holdings in cash and money market funds.

Further information on the IFRS classification of the Group's cash and investments is included in the Group's 2022 Annual Report.

PRUDENT PERSON PRINCIPLE

Solvency II requires use of the Prudent Person Principle for managing investments.

The Prudent Person Principle seeks to ensure that the industry understands and is capable of managing its investment risks. Specifically, insurers must be able to demonstrate that they can properly identify measure, monitor, manage, control and report on their investment risks and not place reliance upon information provided by third parties.

Admiral's risk management and strategic decision-making process in respect of asset investment is centred on the Group's Investment Committee. The Investment Committee is a Management committee that includes Non-Executive representation. The governance process for material asset investment decisions can be summarised as follows:



At each stage of the process the proposal is subject to review by senior management independent of the proposal. Implementation of an investment decision is performed only once all stages of approval have been achieved. The quantitative analysis is considered but also the experience of the senior management allows for a material qualitative judgement.

Once the purchase has occurred the asset is then part of the ongoing valuation, income and capital process. The Group Investment Committee meets at least on a quarterly basis and reviews detailed Management Information presented on a look-through basis that covers the security, quality, liquidity and profitability of the portfolio.

MARKET RISK COMPONENTS

Market risk comprises 24% of the Group's 2022 regulatory SCR. The largest contribution at YE'22 is from Spread Risk, primarily reflecting the risk of valuation changes in the Group's fixed income debt securities resulting from credit spread changes. Property risk, Interest rate risk, Equity risk (in relation to the valuation of the parent company's holdings in Strategic Participations), Currency risk and Concentration risk also contribute as noted in the table below. Market risk comprises 24% and 31% of the SCRs for AICL and AIGL respectively.

Risk	Description
Property Risk	The risk of a fall in valuation of property assets arising from the sensitivity of assets to the level or volatility of market prices, rental yields and occupancy rates. This risk is not applicable to AICL and AIGL which do not hold any significant property leases.
Interest Rate Risk	The risk of a fall in the value of assets and/or an increase in the value of liabilities, due to changes in the level of interest rates. The standard formula interest rate module captures the net movement of both the Group's investment portfolio and the Insurance Technical Provisions.

Strategic Participation Risk	The risk of a change in the value of the holdings in non-insurance subsidiary undertakings of Admiral Group.
Spread Risk	The risk that the value of an investment holding falls, following a change in the riskiness (predominantly credit risk) of the issuing company.
Currency Risk	The risk of exchange rate movements that adversely impact the value of assets and liabilities denominated in a currency other than pounds sterling.
Concentration Risk	The risk that Admiral Group holds a concentration of investments within a particular asset class or with a particular counterparty.

C.3. COUNTERPARTY DEFAULT RISK

Credit or Counterparty risk represents the risk of default by reinsurance partners and investment counterparties holding the Group's cash balances, in line with the standard formula approach. It reflects 8% of the Group SCR and is comprised of Type 1 counterparty risk – the risk relating to default by reinsurance partners and banks combined with Type 2 counterparty risk – the risk relating to past due or unrated debtors.

It is a relatively small component of risk because the Group only enters into reinsurance arrangements with counterparties of appropriate credit ratings (A- or higher), and because the Group has 'funds withheld' arrangements in place with its largest UK motor quota share reinsurance partners which mitigates a significant proportion of the risk faced.

C.4. LIQUIDITY RISK

Admiral has a robust liquidity risk management framework in place, commensurate with nature and complexity of Admiral Group. Liquidity Risk is managed on a Group-wide basis, as well as at individual entity level, thereby requiring liquidity risk management to be applied consistently across all companies within Admiral. Admiral ensures that any potential liquidity risks are managed appropriately by identifying potential risk drivers and by holding appropriate liquidity buffers at an individual entity level.

Both the UK Motor and Household Insurance have significant cash in-flows of income in advance of claims and expenses being paid, which are expected to be less than the total premiums received. This reduces the risk of a liquidity strain.

The total amount of expected profit included in future premiums (EPIFP) as calculated in accordance with Article 260 of the Delegated Acts is £76.5 million for the Consolidated Group and £9.1 million and £61.7 million for AICL and AIGL respectively. EPIFP is not a measure of the profit for the Group and is not to be interpreted as a profit forecast or to set a floor to the profits of the Group.

As noted in section C2 above, one of the Group's strategic considerations when determining investment strategy is liquidity and a significant proportion of the funds invested sit in instant access money market funds.

C.5. OPERATIONAL RISK

Operational risk arises within all areas of the business. The Group, through its ERMF, implements, maintains and monitors a series of internal controls that aim to mitigate the range of operational risks that the Group faces.

The operational risk capital requirement is calculated using the standard formula.

C.6. OTHER MATERIAL RISKS

CAPITAL ADD-ON

As noted earlier in this section, the Group has applied for a Capital Add-On as a result of limitations in the standard formula with respect to the Group's risk profile. The CAO reported in the 2022 Group annual QRT is £81.0 million, following approval in August 2017.

The CAO primarily reflects the following risks:

Risk	Description
Profit Commission	Admiral has extensive profit commission arrangements within its co- insurance and quota share reinsurance arrangements. Under stressed conditions, there is a risk that profit commission income recognised in the Solvency II balance sheet will need to be de-recognised, reducing the value of Own Funds.
PPO (Potential and Settled)	Admiral-specific parameters for both reserve and premium risk uncertainty are derived to reflect the risk associated with both future and potential PPOs, which is not deemed to be appropriately reflected in the standard formula parameters. In addition, the inflation risk related to settled PPOs is captured in recognition of the limitations of the standard formula life underwriting risk module.

C.7. Any other information

LOSS ABSORBING CAPACITY OF DEFERRED TAXES (LACDT)

At YE'22, the Group's regulatory SCR is reduced by £27.7 million to reflect the tax losses arising as a result of the 1 in 200-year event, that may be utilised against current or deferred tax liabilities. The resulting LACDT can primarily be attributed to the Group's regulated insurance entities in the UK and Gibraltar. No LACDT benefit has been recognised for AECS on the basis of the potential to offset tax losses against profits on business that will be written in the future.

TREATMENT OF ADMIRAL LOANS

At YE'22, the Group's regulatory SCR includes £54.6 million to reflect the risks inherent within the business. This primarily reflects credit risk on the net loans portfolio, together with an element of operational risk.

RISK SENSITIVITY

The Group has established processes to undertake stress and scenario testing on an ongoing basis, with testing undertaken at least annually. The stress testing processes operate in collaboration with the Corporate Governance Committees and involve a number of members of senior and operational management. The results of the tests undertaken improve the Boards understanding of risk, influence business decisions and form a key part of the Enterprise Risk Management Framework.

In addition, solvency ratio sensitivities are reported to the Group Board and its Committees on a regular basis. The following Group solvency ratio sensitivities (as reported in the 2022 Annual Report) were reviewed for YE'22.

Movement in Solvency Ratio (percentage pts)	2022	2021
UK Motor – incurred loss ratio +5%	(11%)	(9%)
UK Motor – 1 in 200 catastrophe event	(1%)	(1%)
UK Household – 1 in 200 catastrophe event	(4%)	(3%)
Interest rate – yield curve down 50 bps	+1%*	(3%)
Credit spreads widen 100 bps	(9%)	(9%)
Currency – 25% movement in euro and US dollar	(3%)	(3%)
ASHE – long term inflation assumption up 50 bps	(3%)	(5%)
Loans – 100% worsening in loans loss experience	(1%)	(1%)

^{*}The change in direction is driven by a larger net asset / own funds impact, and a smaller SCR impact.

D. VALUATION FOR SOLVENCY PURPOSES (AUDITED)

Section D focuses on the Solvency II balance sheet and the valuation of assets and liabilities. For each material class of assets, technical provisions and other liabilities, the following information is provided:

- A description of the bases, methods and main assumptions used in arriving at the valuation for solvency purposes;
- Quantitative and qualitative explanations of material differences between the bases, methods and main assumptions used for the valuation for solvency and financial statement purposes.

The material classes in the Group and solo entity Solvency II balance sheets are shown in the table below.

Summary Solvency II Balance Sheets – Consolidated Group, AICL and AIGL

Balance Sheet,	GROUP		AICL		AIGL	
31-Dec-22	IFRS	SII	IFRS	SII	IFRS	SII
Property, plant and equipment	89.8	89.7	-	-	0.5	0.5
Goodwill, DAC and Intangible Assets	248.3	-	2.2	-	16.8	-
Investments excl. Participations	3,408.6	3,379.9	318.1	318.6	2,427.7	2,430.3
Investment in Participations	-	24.3	-	-	-	-
Loans and Mortgages	823.9	178.5	-	15.2	183.2	183.1
Reinsurance recoverables	2,714.0	1,990.9	19.8	15.6	2,111.1	1,507.6
Deferred tax assets	-	-	-	-	7.9	-
Receivables and other assets	1,348.8	428.6	72.1	3.2	811.1	58.7
Cash	297.0	219.0	1.5	1.5	36.1	36.1
Total Assets	8,930.4	6,310.9	413.7	354.1	5,594.2	4,216.3
Technical Provisions - best estimate	4,792.5	3,419.4	318.3	222.6	3,599.8	2,505.7
Technical Provisions - risk margin	-	71.4	-	11.0	-	54.6
Contingent liabilities	-	4.6	-	-	-	-
Deposits from reinsurers	1,513.7	1,037.0	-	0.8	1,380.8	1,052.0
Deferred tax liabilities	(18.5)	14.6	(6.4)	3.0	-	8.9
Derivatives	-	3.1	-	0.5	-	2.5
Other payables and liabilities	1,485.4	518.2	25.0	9.6	257.1	120.4
Subordinated liabilities	204.4	196.4	-	=	-	-
Total Liabilities	7,977.5	5,264.7	336.9	247.5	5,237.7	3,744.1
Excess of Assets over Liabilities	952.9	1,046.2	76.8	106.6	356.5	472.2

Section E of this document contains a reconciliation from the IFRS net assets to the Solvency II excess of assets over liabilities that forms part of Tier 1 Own Funds.

The individual material classes of assets, technical provisions and liabilities are considered in sections D1, D2, and D3 respectively.

D.1. ASSETS

Material Class	
1. Property, plant and equipment	Property plant and equipment includes both right-of-use assets arising from property leases following the implementation of IFRS 16 on 1 January 2019 and other PPE (primarily and leasehold improvements). These assets are held at the IFRS value of cost less depreciation. This valuation is not considered to differ materially from its economic market value.
2. Goodwill, DAC and Intangible Assets	Goodwill, deferred acquisition costs and intangible assets (primarily internally generated software assets) have no regulatory economic value and are therefore eliminated in the transition from IFRS to Solvency II. This has a total impact of £248.3 million for Group, and £2.2 million and £16.8 million for AICL and AIGL respectively.
	Financial assets and liabilities are held at Fair Value where level 1 inputs can be obtained. Level 1 refers to the first level of the Fair Value hierarchy which categorises valuation inputs into three levels. The hierarchy gives the highest priority (Level 1) to quoted prices in an active market, and the lowest priority to unobservable inputs (Level 3).
	Level 1 inputs
	Level 1 inputs are quoted prices in active markets for identical assets or liabilities that the entity can access at the measurement date.
	A quoted market price in an active market provides the most reliable evidence of fair value and is used without adjustment to measure fair value whenever available, with limited exceptions.
	Level 2 inputs
	Level 2 inputs are inputs other than quoted market prices included within Level 1 that are observable for the asset or liability, either directly or indirectly.
	Level 2 inputs include:
	 quoted prices for similar assets or liabilities in active markets quoted prices for identical or similar assets or liabilities in markets that are not active
3. Investments and 8. Cash	 inputs other than quoted prices that are observable for the asset or liability, for example
	 interest rates and yield curves observable at commonly quoted intervals implied volatilities
	o credit spreads
	 inputs that are derived principally from or corroborated by observable market data by correlation or other means ('market-corroborated inputs').
	The Group currently categorises its valuation of investments in money market funds, debt securities, and government gilts as Level 1.
	Level 1 valuations for money market funds, fixed income debt securities and
	government gilts reflect the fair value (the amount a third party would pay for the
	asset on the valuation date), and are obtained externally from observable market information. This valuation is consistent with the IFRS valuation.
	Cash and term deposits are held at amortised cost which is materially consistent with as fair value. This is in line with the IFRS valuation.
	Level 3 inputs are unobservable inputs and are used when relevant observable inputs are not available.
	Level 3 inputs consist of debt securities and equity investments. Debt securities are comprised primarily of investments in debt funds (including real estate debt and debt

	financing) alongside a small allocation of private bonds which do not trade on active markets. Equity securities are comprised of investments in private equity and infrastructure equity funds. The valuation is consistent with the IFRS valuation.
4. Investments in Participations	Participations are valued and accounted for using the adjusted net equity method for Solvency II purposes. This is different to the IFRS valuation which is based on an unadjusted IFRS net asset valuation. The impact of revaluation to the adjusted net equity method is a reduction of £24.3 million.
5. Loans and Mortgages	Loans and advances are measured at amortised cost. This is because the assets are held in order to collect contractual cash flows, and the contractual terms of the financial asset give rise to cash flows which are solely payments of principal and interest on the principal amount outstanding. The amortised cost of loans and advances is a reasonable approximation of fair value. A provision for expected credit losses in line with IFRS 9 requirements is recognised in relation to the amortised cost balance.
6. Reinsurance Recoverables	Refer to Technical Provisions section (D.3).
7. Receivables and other assets	The fair value of receivables is based on the amortised cost valuation, in line with Level 2 of the Fair Value hierarchy noted above. Due to the short-term nature of the receivables this amortised cost valuation approximates to fair value and therefore there are no valuation differences between IFRS and SII valuation.

D.2. LIABILITIES

Bastonial Class	
Material Class	
10. Technical Provisions - best estimate	Refer to Technical Provisions section (D.3).
11. Technical Provisions - risk margin	Refer to Technical Provisions section (D.3).
12. Deposits from reinsurers	Deposits from reinsurers reflect amounts held in relation to reinsurance contracts. The balances are valued on a historic cost basis which is materially in line with their fair value due to the short term nature of the liabilities.
13. Deferred tax liabilities	The deferred tax liability in the Group Solvency II balance sheet reflects the net deferred tax liability on a Solvency II basis using the valuation rules within IAS 12. The total Group revaluation of £(33.0) million reflects the deferred tax impact of the revaluations made between IFRS and Solvency II in the other balance sheet line items, primarily the release of margin in the Technical Provisions and Profit Commission balances. The corresponding revaluation for AICL and AIGL is £(9.4) million and £(8.9) million respectively. The IFRS deferred tax balance and AIGL revaluation is a net deferred tax asset.
14. Other payables and liabilities	Other payables and liabilities primarily reflect other balances with co-insurers and reinsurers, not classified elsewhere and balances between the entities within the scope of the Solvency II Group and related participations. The balances are valued on an amortised cost basis which, due to the short term nature of other payables, is materially consistent with fair value; this valuation is the same as the IFRS valuation.
15. Subordinated liabilities	Subordinated liabilities reflects the Group's 10 year subordinated bonds. For Solvency II purposes it is included at fair value (excluding the impact of changes in Admiral's own credit quality). On an IFRS basis, it is held at amortised cost.

Contingent liabilities

The Group's legal entities operate in numerous tax jurisdictions and on a regular basis are subject to review and enquiry by the relevant tax authority.

As noted in Section E, one of the Group's previously owned subsidiaries was subject to a Spanish Tax Audit which concluded with the Tax Authority denying the application of the VAT exemption relating to insurance intermediary services. The Company has appealed this decision via the Spanish Courts and is confident in defending its position which is, in its view, in line with the EU Directive and is also consistent with the way similar supplies are treated throughout Europe. Whilst the Company is no longer part of the Admiral Group, the contingent liability which the Company is exposed to has been indemnified by the Admiral Group up to a cap of £22 million (€24m). The weighted average outcome is currently calculated as £4.6million (€5.2m) and has been recognised as a contingent liability in the Group Solvency II Balance Sheet.

The Group is also in discussions with some of the tax authorities in the other countries in which it operates. To date these discussions have focused primarily on the transfer pricing and cross-border arrangements in place between the Group's intermediaries and insurers.

No material provision has been made in these financial statements in relation to the matters noted above.

The Group is, from time to time, subject to threatened or actual litigation and/or legal and/or regulatory disputes, investigations or similar actions both in the UK and overseas. All potentially material matters are assessed, with the assistance of external advisers if appropriate, and in cases where it is concluded that it is more likely than not that a payment will be made, a provision is established to reflect the best estimate of the liability. In some cases it will not be possible to form a view, for example if the facts are unclear or because further time is needed to properly assess the merits of the case. No material provisions are held in relation to such matters. In these circumstances, specific disclosure of a contingent liability will be made where material.

The Directors do not consider that the final outcome of any such current case will have a material adverse effect on the Group's financial position, operations or cash flows, and no material provisions are currently held in relation to such matters.

A number of the Group's contractual arrangements with reinsurers include features that, in certain scenarios, allow for reinsurers to recover losses incurred to date. The overall impact of such scenarios would not lead to an overall net economic outflow from the Group.

D.3. TECHNICAL PROVISIONS

TECHNICAL PROVISIONS — BEST ESTIMATE

Best estimate technical provisions for Group and solo entity material lines of business are as follows:

2022 Best estimate technical provisions - Group

Group 31-Dec-22	Motor Vehicle Liability	Motor Vehicle Other	Fire and Other Damage to Property	General Liability	Life	Other	Total
Gross - Best Estimate	2,893.8	249.5	204.3	9.8	43.5	18.5	3,419.4
Recoverable from reinsurers	1,638.5	178.9	142.3	7.0	24.2	-	1,990.9
Net - Best Estimate	1,255.3	70.6	62.0	2.8	19.3	18.5	1,428.5

2022 Best estimate technical provisions - AICL

AICL 31-Dec-22	Motor Vehicle Liability	Motor Vehicle Other	Fire and Other Damage to Property	General Liability	Life	Other	Total
Gross - Best Estimate	207.6	10.1	-	-	4.9	-	222.6
Recoverable from reinsurers	13.7	(0.5)	-	-	2.4	-	15.6
Net - Best Estimate	193.9	10.6	-	-	2.5	-	207.0

2022 Best estimate technical provisions - AIGL

AIGL 31-Dec-22	Motor Vehicle Liability	Motor Vehicle Other	Fire and Other Damage to Property	General Liability	Life	Other	Total
Gross - Best Estimate	2,115.4	127.6	204.3	9.8	30.2	18.4	2,505.7
Recoverable from reinsurers	1,227.8	115.2	142.3	7.0	15.3	-	1,507.6
Net - Best Estimate	887.6	12.4	62.0	2.8	14.9	18.4	998.1

Bases, Methods and Main Assumptions

Best estimate technical provisions are comprised of a claims provision and premium provision. The claims and premium provision combined give the expected cost of settling all future claims arising from business that the Group is contractually obliged to cover. This includes an allowance for the expenses of both running the company and of servicing claims such as claims handling staff costs. The allowance for future income is based on business already written, as well as business that has not yet incepted, but where the Group is obliged to offer cover i.e. renewals already offered or quoted (Bound But Not Incepted – BBNI).

The claims provision is the discounted best estimate of all future cash-flows relating to claim events. These cash-flows are made up of:

Outgoing cash-flows:

- Claim payments
 - Settling reported claims
 - o Settling claims not yet reported
- Expenses
- ENID (Events not in Data) allowance

Minus Incoming cash-flows

- Future premiums, such as uncollected/overdue premium
- Reinsurance recoveries on all claims
 - with an allowance for reinsurance bad debt

The premium provision is the discounted best estimate of all future cash-flows relating to future claim events arising from policies that the insurer is obligated to cover at the valuation date. Again these cash-flows are made up of:

Outgoing cash-flows:

- Claim payments, including BBNI policies
- Expenses
- ENID (events not in data) allowance
- Reinsurance premium

Minus incoming cash-flows:

- Future premiums due on incepted business, from monthly premium payers, with an allowance for cancellations
- Future premiums due on new and renewal business from BBNI policies
- Reinsurance recoveries on all claims (with an allowance for reinsurance bad debt)
- Recoveries from future salvage and subrogation
- Income from reinsurers and co-insurers to cover a portion of the expense costs

Reinsurance Recoverables

Reinsurance recoveries are a significant element within the technical provisions. The reinsurance premium paid out, and recoveries received for both claims and expenses are required to be captured within the technical provisions, along with the possibility of default of the reinsurers leading to a reduction in potential recoveries.

The reinsurance recoverables within the Group Technical Provisions reflect the following contractual reinsurance arrangements that the Group has in place:

- Excess of loss reinsurance
- Quota share reinsurance

The Group does not have recoverables from Special Purpose Vehicles (SPVs).

TECHNICAL PROVISIONS - RISK MARGIN

31-Dec-22	Motor Vehicle Liability	Motor Vehicle Other	Fire and Other Damage to Property	General Liability	Life	Other	Total
Net Risk Margin - Group	62.8	3.5	3.1	0.1	0.9	1.0	71.4
Net Risk Margin - AICL	10.2	0.6	-	-	0.2	-	11.0
Net Risk Margin - AIGL	48.8	0.7	3.4	0.1	0.7	1.0	54.7

The risk margin is defined within Article 77 of the Directive as:

The risk margin shall be such as to ensure that the value of the technical provisions is equivalent to the amount that insurance and reinsurance undertakings would be expected to require in order to take over and meet the insurance and reinsurance obligations.

The risk margin calculation uses the first simplification within the delegated acts, which is applied as follows:

- The one-year SCR is run off in line with the level of claims and premium provisions expected to remain at each year-end position
- The prescribed cost of capital of 6% is applied to each SCR

The SCRs are then discounted to the valuation date using the prescribed yield curve.

Material Changes in Assumptions

There have been no material changes in assumptions applied to the technical provisions during the period.

Key Uncertainties

There are many areas of uncertainty within the technical provisions. Estimation techniques are therefore used in the calculation of the ultimate cost of settling both claims that have occurred prior to the balance sheet date and remain unsettled at the balance sheet date and claims costs that will arise in relation to events that have not happened at the balance sheet date.

The projected ultimate cost of claims is calculated using a variety of different actuarial projection techniques (including incurred and paid chain ladder and an average cost of claim approach) to allow an actuarial assessment of their potential outcome. They include allowance for unreported claims.

The most significant sensitivity in the use of the projection techniques arises from any future step change in claims costs, which would cause future claim cost inflation to deviate from historic trends. This is most likely to arise from a change in the regulatory or judicial regime that leads to an increase in awards or legal costs for bodily injury claims that is significantly above or below the historical trend.

RECONCILIATION TO IFRS VALUES

The best estimate Solvency II technical provisions for the Group and solo entities are lower than the equivalent provisions held on an IFRS basis for financial statement purposes.

This is primarily due to the following:

- Removal of margin held above best estimate in IFRS reserves, partially offset by the introduction of additional SII reserves for loss adjustment expenses, and Events Not in Data
- The SII approach to calculation of the premium provision (including the transfer of future premium cash-flows into technical provisions from other financial statement line items)
- The approach to discounting, with SII technical provisions being discounted using the Bank of England yield curve (for all UK and US business) or EIOPA yield curve (for the European entities)

The above disclosure is relevant for all lines of business as there are no specific transition adjustments recognised for individual lines. The overall impact of moving from an IFRS to a Solvency II basis is

around £1,373.1 million excluding risk margin. The corresponding impacts for AICL and AIGL are £95.7 million and £1,094.1 million respectively.

The introduction of the SII risk margin reduces the net impact of the reduction in provisions on translation from IFRS to SII by £71.4 million. The corresponding SII risk margin for AICL and AIGL is £11.0 million and £54.7 million.

ADJUSTMENTS AND SIMPLIFICATIONS

The Matching Adjustment has not been applied in the calculation of Technical Provisions at 31 December 2022.

In February 2017, the Group obtained approval to use the Volatility Adjustment ('VA') in the calculation of technical provisions for the Group and its regulated subsidiaries from the UK and Gibraltar regulators. The impact of applying the VA to the calculation of Group Gross Technical Provisions is an increase of around £24.8 million (£13.5 million in 2021). The corresponding impact for AICL is £2.3 million (2021: £1.9 million) and for AIGL is £22.5 million (2021: £11.6 million). Further impacts of applying the VA as relates to Eligible Own Funds, Minimum Capital Requirement and Solvency Capital Requirement can be found in the Quantitative Reporting Templates.

The transitional risk-free interest rate term structure as per Article 308c of the Directive has not been applied in the calculation of Technical Provisions at 31 December 2022.

The transitional deduction as per Article 308d of the Directive has not been applied in the calculation of Technical Provisions at 31 December 2022.

D.4. ALTERNATIVE METHODS OF VALUATION

No alternative methods for valuation have been applied.

D.5. Any other information

None.

E. CAPITAL MANAGEMENT (AUDITED)

METHOD OF CALCULATION OF GROUP SOLVENCY

Group solvency is calculated as the ratio of Eligible Group Own Funds to the Group Solvency Capital Requirement.

Articles 230 and 233 of the Directive prescribe that one of the following methods must be used to calculate Group solvency:

- Method 1 Standard method based on Consolidation of financial statements
- Method 2 Alternative method based on a deduction and aggregation approach

The Group applies Method 1 for the calculation of Group solvency. The basis for the consolidation is a Solvency II Group consisting of the following entities:

Entity	Description				
Admiral Group plc (Parent)	Insurance holding company				
Admiral Insurance Company Limited	UK regulated insurance entity				
Admiral Insurance (Gibraltar) Limited	Gibraltar regulated insurance entity				
Admiral Europe Compañía de Seguros, S.A.	Spanish regulated insurance entity				
Elephant Insurance Company	Third country insurance entity				
Able Insurance Services Limited	Ancillary services undertaking				
Pioneer Intermediary Europe Services	Ancillary services undertaking				
EUI Limited	Ancillary services undertaking				
Elephant Insurance Services Limited	Ancillary services undertaking				
Admiral Intermediary Services, S.A.	Ancillary services undertaking				

All remaining Group subsidiaries are included as strategic participation investments in the parent company.

E.1. OWN FUNDS

CAPITAL MANAGEMENT OBJECTIVES

The Group manages its capital to ensure that all entities within the Group are able to continue as going concerns and also to ensure that regulated entities meet regulatory requirements with an appropriate margin. Excess capital above these levels within subsidiaries is paid up to the Group parent company in the form of dividends on a regular basis. Forward looking assessments of Capital are performed over a three-year planning horizon and are reported with the Group's annual ORSA process.

The Group's dividend policy is to pay 65% of post-tax profits as a normal dividend and to pay a further special dividend comprising earnings not required to be held in the Group for solvency or buffers. The strength of the Group's capital position at YE'22 allowed the Board to propose, and shareholders approve, a 2021 final dividend of 52.0 pence per share (£155 million), as follows:

• 37.5 pence per share representing a normal element, plus additional distributable reserves and surplus capital relating to continuing operations; and

• A special element of 14.5 pence per share, relating to to the disposal of the Penguin Portal comparison businesses.

This dividend has been deducted from Tier 1 Own Funds as noted in the following section. The payment date is 2 June 2023.

The 2022 final dividend reflects a pay-out ratio of 91% of earnings per share for the second half. 52.0 pence per share is 28% lower than the final 2021 dividend of 72.0 pence per share (excluding the 46.0 pence special dividend from the sale of Penguin Portals businesses) with the movement being broadly in line with the reduction in post-tax profits.

Following the two payments of 46.0 pence per share alongside interim and final dividends in 2021, a further special dividend of 45.0 pence per share was paid with the 2022 interim dividend, reflecting the final payment of the phased return to shareholders of the proceeds from the sale of the Penguin Portals comparison businesses which completed in 2021. The total amount returned to shareholders from the three payments was just over £400 million.

The total 2022 financial year dividend, including the third special dividend from the Penguin Portals disposal, is 157.0 pence per share, approximately £465 million. Excluding the Penguin Portals special dividend, the total 2022 financial year dividend is 112.0 pence per share, reflecting a pay-out ratio of 90% (2021 and 2019 comparatives 88% and 94%).

A post year end dividend of £5.0 million for AICL was approved at the March 2022 board meeting for payment to the group parent company. This dividend has been deducted from Tier 1 Own Funds as noted in the following section.

CLASSIFICATION OF OWN FUNDS BY TIER

The classification of Own Funds for the Group and solo entities at 31 December 2022 is as follows:

	GRO	DUP	Al	CL	Al	GL
31-Dec-22		TO COVER	TO COVER		TO COVER	
	SCR	MCR	SCR	MCR	SCR	MCR
Ordinary Share Capital	0.3	0.3	37.3	37.3	0.1	0.1
Share Premium Account	13.1	13.1	-	-	44.9	44.9
Reconciliation Reserve	869.8	869.8	64.3	64.3	427.2	427.2
Own Funds from Other Financial Sectors	24.2	24.2	-	-	-	-
Tier 1 Own Funds	907.4	907.4	101.6	101.6	472.2	472.2
Subordinated Liabilities	196.4	196.4	-	-	-	-
Tier 2 Own Funds	196.4	196.4	-	-	-	-
Deferred tax assets	-	-	-	-	-	-
Tier 3 Own Funds	-	-	-	-	-	-
Total Basic Own Funds	1,103.8	1,103.8	101.6	101.6	472.2	472.2
Ancillary Own Funds	-	-	-	-	60.0	-
Total Available Own Funds	1,103.8	1,103.8	101.6	101.6	532.2	472.2
Total Eligible Own Funds	1,103.8	933.1	101.6	101.6	532.2	472.2

The equivalent classification at 31 December 2021 was as follows:

	GROUP		AICL		AIGL	
31-Dec-21	TO COVER SCR	TO COVER MCR	TO COVER SCR	TO COVER MCR	TO COVER SCR	TO COVER MCR
Ordinary Share Capital	0.3	0.3	37.3	37.3	0.1	0.1
Share Premium Account	13.1	13.1	-	-	14.9	14.9
Reconciliation Reserve	1,078.4	1,078.4	64.8	64.8	448.5	448.5
Own Funds from Other Financial Sectors	3.4	3.4	-	-	-	-
Tier 1 Own Funds	1,095.2	1,095.2	102.1	102.1	463.5	463.5
Subordinated Liabilities	217.1	217.1	-	-	-	-
Tier 2 Own Funds	217.1	217.1	0.0	0.0	0.0	0.0
Deferred tax assets	-	-	-	-	4.7	0.0
Tier 3 Own Funds	-	-	-	-	4.7	0.0
Total Basic Own Funds	1,312.3	1,312.3	102.1	102.1	468.2	463.5
Ancillary Own Funds	-	-	-	-	60.0	-
Total Available Own Funds	1,312.3	1,312.3	102.1	102.1	528.2	463.5
Total Eligible Own Funds	1,312.3	1,136.8	102.1	102.1	528.2	463.5

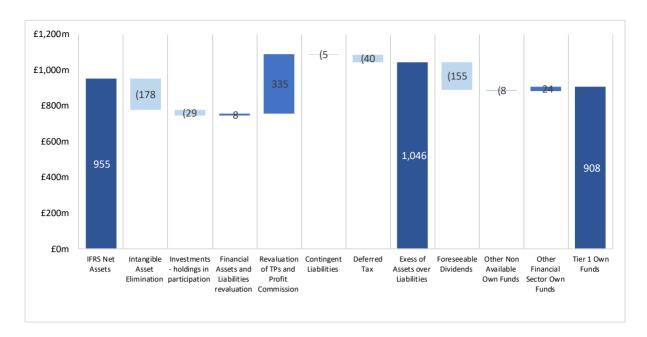
Movement in Own Funds

The main movements in Own Funds for Group, AICL and AIGL over the period are as follows:

	GROUP	AICL	AIGL
Own Funds as at 31 Dec 2021	1,312.3	102.1	528.2
Capital generation	144.7	9.5	(26.0)
Dividends	(332.5)	(10.0)	30.0
Valuation Movement – Subordinated Liabilities	(20.7)	-	-
Own Funds as at 31 Dec 2022	1,103.8	101.6	532.2

Tier 1 Own Funds

Tier 1 Own Funds consist of Ordinary Share Capital, Share Premium, the Reconciliation Reserve, which includes a deduction for foreseeable dividends, and Own Funds from Other Financial Sectors. Total Tier 1 Own Funds may be reconciled to the IFRS net assets and excess of assets over liabilities in the Solvency II balance sheet (as documented in Section D) as follows:

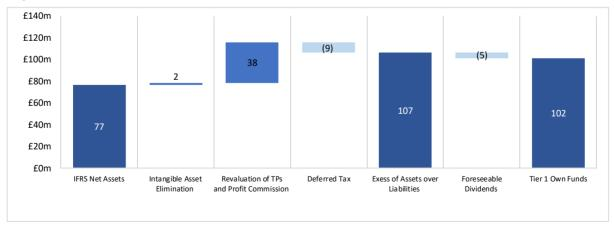


As noted in Section D, the primary valuation difference (£335 million) arises on the transition from net IFRS insurance liabilities and amounts due to and from co-insurers and reinsurers in relation to profit commission, to Solvency II technical provisions and profit commission balances. The majority of the change in deferred tax (-£40 million) relates to the additional liability that arises from the release of profit on the transfer to SII best estimate technical provisions and profit commissions.

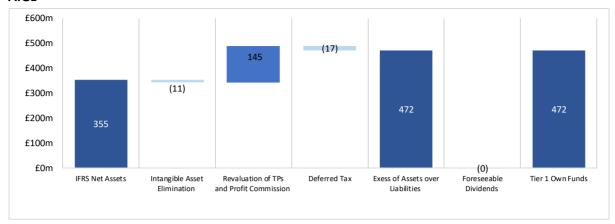
The other material adjustment is the elimination of the Group's intangible assets (goodwill, software and deferred acquisition costs) which, net of deferred instalment income, totals £178 million.

For both AICL and AIGL, the 'excess of assets over liabilities' is equivalent to Tier 1 Own Funds with the exception of the foreseeable dividend for AICL of £5.0 million and deferred tax liability for AIGL of £16.8 million. The reconciliations of IFRS Net Assets to the Solvency II excess of assets over liabilities are as follows:

2022 Reconciliation of IFRS Net Assets to Excess of assets over liabilities and Tier 1 Own Funds – AICL



2022 Reconciliation of IFRS Net Assets to Excess of assets over liabilities and Tier 1 Own Funds – AIGL



FUNGIBILITY AND TRANSFERABILITY OF GROUP OWN FUNDS

The Group has not identified any material restrictions to the fungibility and transferability of Group Own Funds.

Tier 2 Own Funds

Tier 2 Own Funds consist of subordinated liabilities in the form of the Group's 10 year dated, listed subordinated debt with a market value at the end of the current period of £196.4 million, a decrease of £20.7 million compared with the previous reporting period. The debt was issued in July 2014 and matures in July 2024 and pays a fixed rate of interest of 5.5%. On issuance, the Group obtained confirmation from the UK regulator, the PRA that the debt qualifies as Solvency II Tier 2 Own Funds.

Ancillary Own Funds represent a £60.0 million Equity Commitment from the Group's parent company, Admiral Group plc. The commitment allows AIGL to call a capital contribution (up to a maximum of £60.0 million) from the Group parent, Admiral Group plc, during the term of the agreement without encumbrance. The arrangement has no impact at Group level – there is no contingent liability in the parent company as the possibility of the commitment being called is considered to be remote. Furthermore, the Tier 2 intra-group capital that is created is eliminated on consolidation of the SII Group.

E.2. SOLVENCY CAPITAL REQUIREMENT AND MINIMUM CAPITAL REQUIREMENT

CALCULATION OF THE GROUP CONSOLIDATED SOLVENCY CAPITAL REQUIREMENT

The Group Solvency Capital Requirement is calculated on the basis of consolidated data. The reported Solvency Capital Requirement as at 31 December 2022 and 31 December 2021 for Group, AICL and AIGL is as follows:

31-Dec-22	GROUP		AIC	L	AIGL	
	2022	2021	2022	2021	2022	2021
Market Risk	179.3	163.8	17.8	18.3	124.5	105.9
Counterparty Risk	60.8	60.1	2.3	2.3	22.1	20.3
Life Underwriting Risk	1.9	4.8	0.3	0.7	1.7	4.1
Non-Life Underwriting Risk	423.5	426.4	70.1	70.0	266.6	285.8
Diversification	(132.1)	(127.5)	(12.7)	(13.3)	(81.6)	(76.1)
Basic SCR	533.4	527.6	77.8	78.0	333.3	340.0
Operational Risk	101.5	94.4	6.6	7.0	74.4	69.7
Loss absorbing capacity of deferred						
taxes	(27.7)	(14.6)	(8.7)	(8.6)	(8.9)	(6.0)
SCR excluding Capital Add-On and						
Other Financial Sectors	607.2	607.4	75.7	76.4	398.8	403.7
Capital Add-On	81.0	81.0	-	-	-	-
SCR for Other Financial Sectors						
(unaudited)	54.6	36.5	-	-	-	-
SCR	742.8	724.9	75.7	76.4	398.8	403.7

The calculation of SCR for AIGL applies Undertaking Specific Parameters (USPs) for both Non-Life Premium Risk and Non-Life Reserve Risk in respect of the Motor Vehicle Liability and Other Motor lines of business. The approval for the use of USPs was received from the Gibraltar Financial Services Commission in December 2015. The parameters are updated on an annual basis. The Group Capital Add-On of £81.0 million was approved by the PRA in August 2017.

The level of diversification benefit between valuation dates has increased marginally in both monetary and percentage terms. Diversification arises because the drivers of uncertainty captured within each risk category (i.e., non-life underwriting risk, market risk etc) are not 100% correlated to each other. The level of diversification benefit is influenced by the correlations prescribed within the standard formula calculation as well as the profile and size of the risk categories. For Admiral, Non-Life Underwriting risk is dominant which means that the other much smaller risk categories diversify away and generally leads to a lower level of diversification compared to more evenly balanced risk profiles.

Movement in SCR

The solvency capital requirements for Group have increased over the period, with AICL and AIGL remaining largely in line. The largest movement is observed in market risk which is driven by an increase in interest rate risk reflecting the change in the economic environment where there has been an increase in the interest rates and a change in the shape of the yield curve.

Solvency Ratio

When combined with the Eligible Own Funds, the resulting reported solvency positions are as follows:

31-Dec-22	GROUP		AICL		AIGL	
	2022	2021	2022	2021	2022	2021
SCR	742.8	724.9	75.7	76.4	398.8	403.7
Eligible Own Funds	1,103.8	1,312.3	101.6	102.1	532.2	528.2
Surplus	361.0	587.4	25.9	25.7	133.4	124.5
Solvency Ratio	149%	181%	134%	134%	133%	131%

CALCULATION OF THE MINIMUM CAPITAL REQUIREMENT

The Group Minimum Capital Requirement at 31 December 2022 is £249.7 million. It is calculated in line with Article 230 of the Directive as the minimum of:

- The Minimum Capital Requirement, calculated for the Group as per Article 129 of the Directive; and
- The Group's proportional share of the MCR of the related undertakings

The Minimum Capital Requirement for the solo entities is calculated as per Article 129 of the Directive.

The coverage of Eligible Own Funds to MCR at 31 December 2022 is as follows:

31-Dec-22	GROUP		AICL		AIGL	
	2022	2021	2022	2021	2022	2021
MCR	249.7	224.8	30.0	30.9	141.5	141.7
Eligible Own Funds	933.1	1136.8	101.6	102.1	472.2	463.5
Surplus	683.4	912.0	71.6	71.2	330.7	321.8
Ratio	374%	506%	339%	330%	334%	327%

E.3. Use of the duration-based equity sub-module in the calculation of the Solvency Capital Requirement

The duration based equity sub-module has not been used in the calculation of the Solvency Capital Requirement.

E.4. DIFFERENCES BETWEEN THE STANDARD FORMULA AND ANY INTERNAL MODEL USED

Not applicable – no internal model has been used during the reporting period.

E.5. NON COMPLIANCE WITH THE MINIMUM CAPITAL REQUIREMENT AND NON-COMPLIANCE WITH THE SOLVENCY CAPITAL REQUIREMENT

There have been no instances of non-compliance with the Minimum Capital Requirement or the Solvency Capital Requirement during the period.

E.6. Any other information

Treatment of Admiral Loans (unaudited)

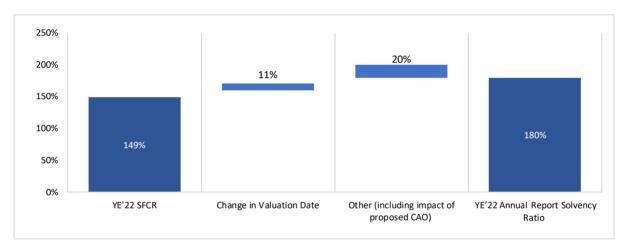
Admiral's lending business (Admiral Loans) was in 2017 conducted out of the legal entity EUI Limited (EUI) which, through its primary function as insurance intermediary, was treated as an Ancillary Services Undertaking (ASU) within the Group Solvency II calculation. In 2018 the was transferred to a separate legal entity known as Admiral Financial Services Limited (AFSL). Additionally, Seren One Limited and Seren Two Limited (both SPE's) were set up by the Group in relation to the Admiral, whereby the Group has securitised certain loans by the transfer of the loans to the SPE. AFSL, Seren

One and Seren Two are not Solvency II regulated entities and so are not consolidated in the Solvency II balance sheet but recognized as non-regulated undertakings carrying out financial activities within Own Funds of Other Financial Sectors. This forms part of the reconciliation from Excess of Assets over Liabilities to Eligible Own Funds.

Article 1(52) of the Delegated Regulation defines a 'non-regulated undertaking carrying out financial activities' as a non-regulated undertaking which carries out one or more of the activities referred to in Annex I of Directive 2013/36/EU. The contribution to the Group capital requirement is based on relevant sectoral rules and the Group has included a notional capital requirement of £54.6 million to reflect the risks associated with the .

Reconciliation to previously reported Solvency Ratio (unaudited)

The Group solvency ratio presented in this report is different to the solvency ratio reported in the Group's annual report as it is prepared at a different valuation date and it excludes the impact of changes made arising from the reporting finalisation process. The chart below shows the impact of these moves:



	Description
Change in Valuation Date	The solvency ratio in this report excludes the projected growth in economic capital between the year end and the date of the Annual Report (which was previously reported).
Other (Including the impact of proposed CAO)	Other changes to both SCR and Own Funds calculations arising from the reporting finalisation process.
	This includes the impact of the approved vs. dynamic Capital Add-On (CAO). The solvency ratio reported in the Group's Annual Report reflected the draft revision to the Group CAO. This was reported with the provisos that it has 'not been subject to regulatory approval' and is 'unaudited'. The ratio reported in this SFCR reflects the previous CAO for which regulatory approval was in place at the valuation date.

APPENDIX 1 – GLOSSARY

Term	Definition
Accident year	The year in which an accident occurs, also referred to as the earned basis.
Actuarial best estimate	The probability-weighted average of all future claims and cost scenarios calculated using historical data, actuarial methods and judgement.
ASHE	'Annual Survey of Hours and Earnings' – a statistical index that is typically used for calculation inflation of annual payment amounts under Periodic Payment Order (PPO) claims settlements.
Claims reserves	A monetary amount set aside for the future payment of incurred claims that have not yet been settled, thus representing a balance sheet liability.
Co-insurance	An arrangement in which two or more insurance companies agree to underwrite insurance business on a specified portfolio in specified proportions. Each co-insurer is directly liable to the policyholder for their proportional share.
Commutation	An agreement between a ceding insurer and the reinsurer that provides for the valuation, payment, and complete discharge of all obligations between the parties under a particular reinsurance contract.
Insurance market cycle	The tendency for the insurance market to swing between highs and lows of profitability over time, with the potential to influence premium rates (also known as the "underwriting cycle").
Net claims	The cost of claims incurred in the period, less any claims costs recovered under reinsurance contracts. It includes both claims payments and movements in claims reserves.
Net insurance premium revenue	Also referred to as net earned premium. The element of premium, less reinsurance premium, earned in the period.
Periodic Payment Order (PPO)	A compensation award as part of a claims settlement that involves making a series of annual payments to a claimant over their remaining life to cover the costs of the care they will require.
Premium	A series of payments are made by the policyholder, typically monthly or annually, for part of or all of the duration of the contract. Written premium refers to the total amount the policyholder has contracted for, whereas earned premium refers to the recognition of this premium over the life of the contract.
Profit commission	A clause found in some reinsurance and coinsurance agreements that provides for profit sharing.
Reinsurance	Contractual arrangements whereby the Group transfers part or all of the insurance risk accepted to another insurer. This can be on a quota share basis (a percentage share of premiums, claims and expenses) or an excess of loss basis (full reinsurance for claims over an agreed value).
Securitisation	The process by which a group of assets, usually loans, is aggregated into a pool, which is used to back the issuance of new securities. A company transfer assets to a special purpose entity (SPE) which then issues securities backed by the assets.
Special Purpose Entity (SPE)	An entity that is created to accomplish a narrow and well-defined objective. There are specific restrictions or limitations around ongoing activities. The Group uses an SPE set up under a securitisation programme.
Ultimate loss ratio	The projected ratio for a particular accident year or underwriting year, often used in the calculation of underwriting profit and profit commission.
Underwriting year	The year in which the policy was incepted.
Underwriting year basis	Also referred to as the written basis. Claims incurred are allocated to the calendar year in which the policy was underwritten. Underwriting year basis results relate to the 2015 underwriting year, are calculated on the whole account (including co-insurance and reinsurance shares) and include all premiums, claims, expenses incurred and other revenue (for example instalment income and commission income relating to the sale of products that are ancillary to the main insurance policy) relating to policies incepting in the relevant underwriting year.
Written/Earned basis	A policy can be written in one calendar year but earned over a subsequent calendar year.

Appendix 2 – Quantitative Reporting Templates

The Group and its subsidiaries are required to disclose the following templates as set out in the Commission Implementing Regulation (EU) 2015/2452 of 2 December 2015 laying down implementing technical standards with regard to the procedures, formats and templates of the solvency and financial condition report in accordance with Directive 2009/138/EC of the European Parliament and of the Council:

Group	
Template Code	Template Name
S.02.01.02	Balance sheet
S.05.01.02	Premiums, claims and expenses by line of business
S.05.02.01	Premiums, claims and expenses by country
S.22.01.22	Impact of long term guarantees measures and transitionals
S.23.01.22	Own Funds
S.25.01.22	Solvency Capital Requirement – for Groups on standard formula
S.32.01.22	Undertakings in the scope of the Group

Admiral Insurance Company Limited (AICL)								
Template Code	Template Name							
S.02.01.02	Balance sheet							
S.05.01.02	Premiums, claims and expenses by line of business							
S.05.02.01	Premiums, claims and expenses by country							
S.12.01.02	Life and Health SLT technical provisions							
S.17.01.02	Non-Life technical provisions							
S.19.01.21	Non- life insurance claims							
S.22.01.21	Impact of long term guarantees measures and transitionals							
S.23.01.01	Own Funds							
S.25.01.21	Solvency Capital Requirement – for undertakings on standard formula							
S.28.01.01	Minimum Capital Requirement – only life or Non-Life insurance or reinsurance activity							

Admiral Insurance (Gibraltar) Limited (AIGL)								
Template Code	Template Name							
S.02.01.02	Balance sheet							
S.05.01.02	Premiums, claims and expenses by line of business							
S.05.02.01	Premiums, claims and expenses by country							
S.12.01.02	Life and Health SLT technical provisions							
S.17.01.02	Non-Life technical provisions							
S.19.01.21	Non- life insurance claims							
S.22.01.21	Impact of long term guarantees measures and transitionals							
S.23.01.01	Own Funds							
S.25.01.21	Solvency Capital Requirement – for undertakings on standard formula							
S.28.01.01	Minimum Capital Requirement – only life or Non-Life insurance or reinsurance							
	activity							

Admiral Group Plc

Solvency and Financial Condition Report

Disclosures

31 December

2022

(Monetary amounts in GBP thousands)

General information

Participating undertaking name Group identification code Type of code of group Country of the group supervisor

Language of reporting

Reporting reference date Currency used for reporting

Accounting standards

Method of Calculation of the group SCR

Method of group solvency calculation

Matching adjustment

Volatility adjustment

Transitional measure on the risk-free interest rate

Transitional measure on technical provisions

List of reported templates

S.02.01.02 - Balance sheet

S.05.01.02 - Premiums, claims and expenses by line of business

S.05.01.02 - Premiums, claims and expenses by line of business

S.05.02.01 - Premiums, claims and expenses by country

S.05.02.01 - Premiums, claims and expenses by country

S.22.01.22 - Impact of long term guarantees measures and transitionals

S.23.01.22 - Own Funds

S.25.01.22 - Solvency Capital Requirement - for groups on Standard Formula

S.32.01.22 - Undertakings in the scope of the group

S.02.01.02

Balance sheet

		value
	Assets	C0010
R0030	Intangible assets	
R0040	Deferred tax assets	
R0050	Pension benefit surplus	
R0060	Property, plant & equipment held for own use	89,705
R0070	Investments (other than assets held for index-linked and unit-linked contracts)	3,404,228
R0080	Property (other than for own use)	0
R0090	Holdings in related undertakings, including participations	24,297
R0100	Equities	0
R0110	Equities - listed	
R0120	Equities - unlisted	
R0130	Bonds	2,202,606
R0140	Government Bonds	481,288
R0150	Corporate Bonds	1,491,524
R0160	Structured notes	0
R0170	Collateralised securities	229,794
R0180	Collective Investments Undertakings	1,068,062
R0190	Derivatives	7,955
R0200	Deposits other than cash equivalents	101,308
R0210	Other investments	0
R0220	Assets held for index-linked and unit-linked contracts	
R0230	Loans and mortgages	178,471
R0240	Loans on policies	0
R0250	Loans and mortgages to individuals	0
R0260	Other loans and mortgages	178,471
R0270	Reinsurance recoverables from:	1,990,941
R0280	Non-life and health similar to non-life	1,966,792
R0290	Non-life excluding health	1,966,792
R0300	Health similar to non-life	
R0310	Life and health similar to life, excluding index-linked and unit-linked	24,148
R0320	Health similar to life	
R0330	Life excluding health and index-linked and unit-linked	24,148
R0340	Life index-linked and unit-linked	
R0350	Deposits to cedants	0
R0360	Insurance and intermediaries receivables	288,283
R0370	Reinsurance receivables	35,220
R0380	Receivables (trade, not insurance)	105,063
R0390	Own shares (held directly)	
R0400	Amounts due in respect of own fund items or initial fund called up but not yet paid in	0
R0410	Cash and cash equivalents	218,962
R0420	Any other assets, not elsewhere shown	
R0500	Total assets	6,310,873

Solvency II

S.02.01.02

Balance sheet

		value
	Liabilities	C0010
R0510	Technical provisions - non-life	3,446,297
R0520	Technical provisions - non-life (excluding health)	3,446,297
R0530	TP calculated as a whole	
R0540	Best Estimate	3,375,852
R0550	Risk margin	70,445
R0560	Technical provisions - health (similar to non-life)	0
R0570	TP calculated as a whole	
R0580	Best Estimate	
R0590	Risk margin	
R0600	Technical provisions - life (excluding index-linked and unit-linked)	44,457
R0610	Technical provisions - health (similar to life)	0
R0620	TP calculated as a whole	
R0630	Best Estimate	
R0640	Risk margin	
R0650	Technical provisions - life (excluding health and index-linked and unit-linked)	44,457
R0660	TP calculated as a whole	, -
R0670	Best Estimate	43,548
R0680	Risk margin	909
R0690	Technical provisions - index-linked and unit-linked	0
R0700	TP calculated as a whole	
R0710	Best Estimate	
R0720	Risk margin	
R0740	Contingent liabilities	4,583
R0750	Provisions other than technical provisions	,,,,,,
R0760	Pension benefit obligations	
R0770	Deposits from reinsurers	1,036,979
R0780	Deferred tax liabilities	14,560
R0790	Derivatives	3,062
R0800	Debts owed to credit institutions	40
R0810	Financial liabilities other than debts owed to credit institutions	20,297
R0820	Insurance & intermediaries payables	0
R0830	Reinsurance payables	15,676
R0840	Payables (trade, not insurance)	482,270
R0850	Subordinated liabilities	196,354
R0860	Subordinated liabilities not in BOF	,
R0870	Subordinated liabilities in BOF	196,354
R0880	Any other liabilities, not elsewhere shown	112)65
R0900	Total liabilities	5,264,576
		3,23.,070
R1000	Excess of assets over liabilities	1,046,297

Solvency II

S.05.01.02 Premiums, claims and expenses by line of business

Non-life

	Line of Business for: non-life insurance and reinsurance obligations (direct business and accepted proportional reinsurance)										Line of business for: accepted non-proportional reinsurance						
	Medical expense insurance	Income protection insurance	Workers' compensation insurance	Motor vehicle liability insurance	Other motor insurance	Marine, aviation and transport insurance	Fire and other damage to property insurance	General liability insurance	Credit and suretyship insurance	Legal expenses insurance	Assistance	Misc. financial loss	Health	Casualty	Marine, aviation and transport	Property	Total
	C0010	C0020	C0030	C0040	C0050	C0060	C0070	C0080	C0090	C0100	C0110	C0120	C0130	C0140	C0150	C0160	C0200
Premiums written																	
R0110 Gross - Direct Business				1,597,245	897,578		225,483	1,956			40,955	86,462					2,849,679
R0120 Gross - Proportional reinsurance accepted																	0
R0130 Gross - Non-proportional reinsurance accepted																	0
R0140 Reinsurers' share				1,126,389	627,600		162,722	1,437			4,554						1,922,390
R0200 Net				470,856	269,978		62,761	519			36,401	86,774					927,289
Premiums earned																	
R0210 Gross - Direct Business				1,539,735	838,962		208,079	1,812			41,165	75,624					2,705,377
R0220 Gross - Proportional reinsurance accepted																	0
R0230 Gross - Non-proportional reinsurance accepted																	0
R0240 Reinsurers' share				1,063,995	574,934		150,122	1,326			4,063	-58					1,794,381
R0300 Net				475,740	264,028		57,958	487			37,102	75,682					910,996
Claims incurred																	
R0310 Gross - Direct Business				1,214,054	545,525		170,606	1,490			24,519	35,286					1,991,480
R0320 Gross - Proportional reinsurance accepted																	0
R0330 Gross - Non-proportional reinsurance accepted																	0
R0340 Reinsurers' share				968,522	436,179		119,010	1,051			3,809	142					1,528,713
R0400 Net				245,533	109,345		51,596	439			20,710	35,144					462,767
Changes in other technical provisions																	
R0410 Gross - Direct Business																	0
R0420 Gross - Proportional reinsurance accepted																	0
R0430 Gross - Non-proportional reinsurance accepted																	0
R0440 Reinsurers' share																	0
R0500 Net				0	0		0	0			C	0					0
R0550 Expenses incurred				158,172	113,683		22,025	163			3,502	15,356					312,901
R1200 Other expenses		1		,	,					1	1,000	12,222		1	-		0
R1300 Total expenses																	312,901

S.05.01.02

Premiums, claims and expenses by line of business

Life

Premiums written

Premiums earned

Claims incurred

Changes in other technical provisions

R1410 Gross

R1500 Net

R1510 Gross

R1600 Net

R1610 Gross

R1700 Net

R1710 Gross

R1800 Net

R1420 Reinsurers' share

R1520 Reinsurers' share

R1620 Reinsurers' share

R1720 Reinsurers' share

R1900 Expenses incurred R2500 Other expenses R2600 Total expenses

	ce obligations	Life reinsuran	Line of Business for: life insurance obligations								
Total	Life reinsurance	Health reinsurance	Annuities stemming from non-life insurance contracts and relating to insurance obligations other than health insurance obligations	Annuities stemming from non-life insurance contracts and relating to health insurance obligations	Other life insurance	Index-linked and unit-linked insurance	Insurance with profit participation	Health insurance			
C0300	C0280	C0270	C0260	C0250	C0240	C0230	C0220	C0210			
	0		0								
	0		0								
1			14,142								
			0								
1	0		14,142								
			I								
	0		0								
	Ü		1,673								

S.05.02.01

Premiums, claims and expenses by country

Non-life

		C0010	C0020	C0030	C0040	C0050	C0060	C0070
		Home Country	Top 5 countries (by amount of gross premiums written) - non-life obligations				Top 5 countries (by amount of gross premiums written) - non-life obligations	
R0010			US	IT	ES	FR		home country
		C0080	C0090	C0100	C0110	C0120	C0130	C0140
	Premiums written							
R0110	Gross - Direct Business	2,140,649	258,225	186,078	92,737	171,990		2,849,679
R0120	Gross - Proportional reinsurance accepted							0
R0130	Gross - Non-proportional reinsurance accepted							0
R0140	Reinsurers' share	1,468,340	155,462	109,285	66,923	122,381		1,922,390
R0200	Net	672,308	102,763	76,793	25,815	49,609		927,289
	Premiums earned							
R0210	Gross - Direct Business	2,023,105	257,977	177,706	83,717	162,873		2,705,377
R0220	Gross - Proportional reinsurance accepted							0
R0230	Gross - Non-proportional reinsurance accepted							0
R0240	Reinsurers' share	1,364,115	150,861	104,294	60,265	114,845		1,794,381
R0300	Net	658,989	107,116	73,412	23,451	48,027		910,996
	Claims incurred							
R0310	Gross - Direct Business	1,442,835	224,661	127,426	65,621	130,938		1,991,480
R0320	Gross - Proportional reinsurance accepted							0
R0330	Gross - Non-proportional reinsurance accepted							0
R0340	Reinsurers' share	1,193,559	122,037	76,114	46,844	90,159		1,528,713
R0400	Net	249,276	102,624	51,311	18,776	40,779		462,767
	Changes in other technical provisions							
R0410	Gross - Direct Business	0	0	0	0	0		0
R0420	Gross - Proportional reinsurance accepted							0
R0430	Gross - Non-proportional reinsurance accepted							0
R0440	Reinsurers' share	0	0	0	0	0		0
R0500	Net	0	0	0	0	0		0
R0550	Expenses incurred	177,984	64,575	31,433	16,967	21,941		312,901
R1200	Other expenses						<u> </u>	
R1300	Total expenses							312,901

S.05.02.01
Premiums, claims and expenses by country

Life

		C0150	C0160	C0170	C0180	C0190	C0200	C0210
		Home Country	Top 5 countries (by amount of gross premiums written) - life obligations		Top 5 countries (by amount of gross premiums written) - life obligations		Total Top 5 and	
R1400		rionie Country						home country
		C0220	C0230	C0240	C0250	C0260	C0270	C0280
	Premiums written							
R1410	Gross							0
R1420	Reinsurers' share							0
R1500	Net	0						0
	Premiums earned							
R1510	Gross							0
R1520	Reinsurers' share							0
R1600	Net	0						0
	Claims incurred							
R1610	Gross	14,142						14,142
R1620	Reinsurers' share	0						0
R1700	Net	14,142						14,142
	Changes in other technical provisions							
R1710	Gross							0
R1720	Reinsurers' share							0
R1800	Net	0						0
R1900	Expenses incurred	1,673						1,673
R2500	Other expenses							
R2600	Total expenses							1,673

S.22.01.22 Impact of long term guarantees measures and transitionals

R0010	Technical provisions
R0020	Basic own funds
R0050	Eligible own funds to meet Solvency Capital Requirement
R0090	Solvency Capital Requirement

Amount with Long Term Guarantee measures and transitionals	Impact of transitional on technical provisions	Impact of transitional on interest rate	Impact of volatility adjustment set to zero	Impact of matching adjustment set to zero
C0010	C0030	C0050	C0070	C0090
3,490,754	0	0	24,812	0
1,079,649	0	0	-4,918	0
1,103,813	0	0	-4,918	0
742,802	0	0	-392	0

S.23.01.22

Own Funds

R0010	Ordinary share capital (gross of own shares)
R0020	Non-available called but not paid in ordinary share capital at group level
R0030	Share premium account related to ordinary share capital
R0040	Initial funds, members' contributions or the equivalent basic own-fund item for mutual and mutual-type undertakings
R0050	Subordinated mutual member accounts
R0060	Non-available subordinated mutual member accounts at group level
R0070	Surplus funds
R0080	Non-available surplus funds at group level
R0090	Preference shares
R0100	Non-available preference shares at group level
R0110	Share premium account related to preference shares
R0120	Non-available share premium account related to preference shares at group level
R0130	Reconciliation reserve
R0140	Subordinated liabilities
R0150	Non-available subordinated liabilities at group level
R0160	An amount equal to the value of net deferred tax assets
R0170	The amount equal to the value of net deferred tax assets not available at the group level
R0180	Other items approved by supervisory authority as basic own funds not specified above
R0190	Non available own funds related to other own funds items approved by supervisory authority
R0200	Minority interests (if not reported as part of a specific own fund item)
R0210	Non-available minority interests at group level
R0220	Own funds from the financial statements that should not be represented by the reconciliation reserve and do not meet the criteria to be classified as Solvency II own funds
R0230	Deductions for participations in other financial undertakings, including non-regulated undertakings carrying out financial activities
R0240	whereof deducted according to art 228 of the Directive 2009/138/EC
R0250	Deductions for participations where there is non-availability of information (Article 229)
R0250 R0260	
R0260 R0270	Deduction for participations included by using D&A when a combination of methods is used Total of non-available own fund items
R0260 R0270	Deduction for participations included by using D&A when a combination of methods is used
R0260 R0270 R0280	Deduction for participations included by using D&A when a combination of methods is used Total of non-available own fund items
R0260 R0270 R0280 R0290	Deduction for participations included by using D&A when a combination of methods is used Total of non-available own fund items Total deductions Total basic own funds after deductions Ancillary own funds
R0260 R0270 R0280 R0290	Deduction for participations included by using D&A when a combination of methods is used Total of non-available own fund items Total deductions Total basic own funds after deductions Ancillary own funds Unpaid and uncalled ordinary share capital callable on demand
R0260 R0270 R0280 R0290 R0300 R0310	Deduction for participations included by using D&A when a combination of methods is used Total of non-available own fund items Total deductions Total basic own funds after deductions Ancillary own funds Unpaid and uncalled ordinary share capital callable on demand Unpaid and uncalled initial funds, members' contributions or the equivalent basic own fund item for mutual and mutual - type undertakings, callable on demand
R0260 R0270 R0280 R0290 R0300 R0310 R0320	Deduction for participations included by using D&A when a combination of methods is used Total of non-available own fund items Total deductions Total basic own funds after deductions Ancillary own funds Unpaid and uncalled ordinary share capital callable on demand Unpaid and uncalled initial funds, members' contributions or the equivalent basic own fund item for mutual and mutual - type undertakings, callable on demand Unpaid and uncalled preference shares callable on demand
R0260 R0270 R0280 R0290 R0300 R0310 R0320 R0330	Deduction for participations included by using D&A when a combination of methods is used Total of non-available own fund items Total deductions Total basic own funds after deductions Ancillary own funds Unpaid and uncalled ordinary share capital callable on demand Unpaid and uncalled initial funds, members' contributions or the equivalent basic own fund item for mutual and mutual - type undertakings, callable on demand Unpaid and uncalled preference shares callable on demand A legally binding commitment to subscribe and pay for subordinated liabilities on demand
R0260 R0270 R0280 R0290 R0300 R0310 R0320 R0330 R0340	Deduction for participations included by using D&A when a combination of methods is used Total of non-available own fund items Total deductions Total basic own funds after deductions Ancillary own funds Unpaid and uncalled ordinary share capital callable on demand Unpaid and uncalled initial funds, members' contributions or the equivalent basic own fund item for mutual and mutual - type undertakings, callable on demand Unpaid and uncalled preference shares callable on demand A legally binding commitment to subscribe and pay for subordinated liabilities on demand Letters of credit and guarantees under Article 96(2) of the Directive 2009/138/EC
R0260 R0270 R0280 R0290 R0310 R0310 R0320 R0330 R0340 R0350	Deduction for participations included by using D&A when a combination of methods is used Total of non-available own fund items Total deductions Total basic own funds after deductions Ancillary own funds Unpaid and uncalled ordinary share capital callable on demand Unpaid and uncalled initial funds, members' contributions or the equivalent basic own fund item for mutual and mutual - type undertakings, callable on demand Unpaid and uncalled preference shares callable on demand A legally binding commitment to subscribe and pay for subordinated liabilities on demand Letters of credit and guarantees under Article 96(2) of the Directive 2009/138/EC Letters of credit and guarantees other than under Article 96(2) of the Directive 2009/138/EC
R0260 R0270 R0280 R0290 R0300 R0310 R0320 R0330 R0340 R0350 R0360	Deduction for participations included by using D&A when a combination of methods is used Total of non-available own fund items Total deductions Total basic own funds after deductions Ancillary own funds Unpaid and uncalled ordinary share capital callable on demand Unpaid and uncalled initial funds, members' contributions or the equivalent basic own fund item for mutual and mutual - type undertakings, callable on demand Unpaid and uncalled preference shares callable on demand A legally binding commitment to subscribe and pay for subordinated liabilities on demand Letters of credit and guarantees under Article 96(2) of the Directive 2009/138/EC Letters of credit and guarantees other than under Article 96(3) of the Directive 2009/138/EC Supplementary members calls under first subparagraph of Article 96(3) of the Directive 2009/138/EC
R0260 R0270 R0280 R0290 R0300 R0310 R0320 R0330 R0340 R0350 R0360 R0370	Deduction for participations included by using D&A when a combination of methods is used Total of non-available own fund items Total deductions Total basic own funds after deductions Ancillary own funds Unpaid and uncalled ordinary share capital callable on demand Unpaid and uncalled initial funds, members' contributions or the equivalent basic own fund item for mutual and mutual - type undertakings, callable on demand Unpaid and uncalled preference shares callable on demand A legally binding commitment to subscribe and pay for subordinated liabilities on demand Letters of credit and guarantees under Article 96(2) of the Directive 2009/138/EC Letters of credit and guarantees other than under Article 96(3) of the Directive 2009/138/EC Supplementary members calls under first subparagraph of Article 96(3) of the Directive 2009/138/EC Supplementary members calls - other than under first subparagraph of Article 96(3) of the Directive 2009/138/EC
R0260 R0270 R0280 R0290 R0300 R0310 R0320 R0330 R0340 R0350 R0360 R0370 R0380	Deduction for participations included by using D&A when a combination of methods is used Total of non-available own fund items Total deductions Total basic own funds after deductions Ancillary own funds Unpaid and uncalled ordinary share capital callable on demand Unpaid and uncalled initial funds, members' contributions or the equivalent basic own fund item for mutual and mutual - type undertakings, callable on demand Unpaid and uncalled preference shares callable on demand A legally binding commitment to subscribe and pay for subordinated liabilities on demand Letters of credit and guarantees under Article 96(2) of the Directive 2009/138/EC Letters of credit and guarantees other than under Article 96(3) of the Directive 2009/138/EC Supplementary members calls under first subparagraph of Article 96(3) of the Directive 2009/138/EC Supplementary members calls - other than under first subparagraph of Article 96(3) of the Directive 2009/138/EC Non available ancillary own funds at group level
R0260 R0270 R0280 R0290 R0300 R0310 R0320 R0330 R0340 R0350 R0360 R0370 R0380 R0390	Deduction for participations included by using D&A when a combination of methods is used Total of non-available own fund items Total deductions Total basic own funds after deductions Ancillary own funds Unpaid and uncalled ordinary share capital callable on demand Unpaid and uncalled initial funds, members' contributions or the equivalent basic own fund item for mutual and mutual - type undertakings, callable on demand Unpaid and uncalled preference shares callable on demand A legally binding commitment to subscribe and pay for subordinated liabilities on demand Letters of credit and guarantees under Article 96(2) of the Directive 2009/138/EC Supplementary members calls under first subparagraph of Article 96(3) of the Directive 2009/138/EC Supplementary members calls - other than under first subparagraph of Article 96(3) of the Directive 2009/138/EC Non available ancillary own funds at group level Other ancillary own funds
R0260 R0270 R0280 R0290 R0300 R0310 R0320 R0330 R0340 R0350 R0360 R0370 R0380 R0390	Deduction for participations included by using D&A when a combination of methods is used Total of non-available own fund items Total deductions Total basic own funds after deductions Ancillary own funds Unpaid and uncalled ordinary share capital callable on demand Unpaid and uncalled initial funds, members' contributions or the equivalent basic own fund item for mutual and mutual - type undertakings, callable on demand Unpaid and uncalled preference shares callable on demand A legally binding commitment to subscribe and pay for subordinated liabilities on demand Letters of credit and guarantees under Article 96(2) of the Directive 2009/138/EC Letters of credit and guarantees other than under Article 96(3) of the Directive 2009/138/EC Supplementary members calls under first subparagraph of Article 96(3) of the Directive 2009/138/EC Supplementary members calls - other than under first subparagraph of Article 96(3) of the Directive 2009/138/EC Non available ancillary own funds at group level
R0260 R0270 R0280 R0290 R0300 R0310 R0320 R0330 R0340 R0350 R0360 R0370 R0380 R0390 R0400	Deduction for participations included by using D&A when a combination of methods is used Total of non-available own fund items Total deductions Total basic own funds after deductions Ancillary own funds Unpaid and uncalled ordinary share capital callable on demand Unpaid and uncalled initial funds, members' contributions or the equivalent basic own fund item for mutual and mutual - type undertakings, callable on demand Unpaid and uncalled preference shares callable on demand A legally binding commitment to subscribe and pay for subordinated liabilities on demand Letters of credit and guarantees under Article 96(2) of the Directive 2009/138/EC Supplementary members calls under first subparagraph of Article 96(3) of the Directive 2009/138/EC Supplementary members calls - other than under first subparagraph of Article 96(3) of the Directive 2009/138/EC Non available ancillary own funds at group level Other ancillary own funds Total ancillary own funds Total ancillary own funds Own funds of other financial sectors
R0260 R0270 R0280 R0290 R0300 R0310 R0320 R0330 R0340 R0360 R0370 R0380 R0390 R0400	Deduction for participations included by using D&A when a combination of methods is used Total of non-available own fund items Total deductions Total basic own funds after deductions Ancillary own funds Unpaid and uncalled ordinary share capital callable on demand Unpaid and uncalled ordinary share capital callable on demand Unpaid and uncalled initial funds, members' contributions or the equivalent basic own fund item for mutual and mutual - type undertakings, callable on demand Unpaid and uncalled preference shares callable on demand A legally binding commitment to subscribe and pay for subordinated liabilities on demand Letters of credit and guarantees under Article 96(2) of the Directive 2009/138/EC Letters of credit and guarantees other than under Article 96(2) of the Directive 2009/138/EC Supplementary members calls under first subparagraph of Article 96(3) of the Directive 2009/138/EC Supplementary members calls - other than under first subparagraph of Article 96(3) of the Directive 2009/138/EC Supplementary own funds at group level Other ancillary own funds Total ancillary own funds Total ancillary own funds Cown funds of other financial sectors Credit Institutions, investment firms, financial institutions, alternative investment fund managers, UCITS management companies
R0260 R0270 R0280 R0290 R0300 R0310 R0320 R0340 R0350 R0360 R0370 R0380 R0390 R0400	Deduction for participations included by using D&A when a combination of methods is used Total of non-available own fund items Total deductions Total basic own funds after deductions Ancillary own funds Unpaid and uncalled ordinary share capital callable on demand Unpaid and uncalled initial funds, members' contributions or the equivalent basic own fund item for mutual and mutual - type undertakings, callable on demand Unpaid and uncalled preference shares callable on demand A legally binding commitment to subscribe and pay for subordinated liabilities on demand Letters of credit and guarantees under Article 96(2) of the Directive 2009/138/EC Letters of credit and guarantees other than under Article 96(2) of the Directive 2009/138/EC Supplementary members calls under first subparagraph of Article 96(3) of the Directive 2009/138/EC Supplementary members calls - other than under first subparagraph of Article 96(3) of the Directive 2009/138/EC Non available ancillary own funds at group level Other ancillary own funds Total ancillary own funds Total ancillary own funds Cerdit Institutions, investment firms, financial institutions, alternative investment fund managers, UCITS management companies Institutions for occupational retirement provision
R0260 R0270 R0280 R0290 R0300 R0310 R0320 R0330 R0340 R0350 R0370 R0360 R0370 R0400	Deduction for participations included by using D&A when a combination of methods is used Total of non-available own fund items Total deductions Total basic own funds after deductions Ancillary own funds Unpaid and uncalled ordinary share capital callable on demand Unpaid and uncalled initial funds, members' contributions or the equivalent basic own fund item for mutual and mutual - type undertakings, callable on demand Unpaid and uncalled preference shares callable on demand A legally binding commitment to subscribe and pay for subordinated liabilities on demand Letters of credit and guarantees under Article 96(2) of the Directive 2009/138/EC Letters of credit and guarantees other than under Article 96(2) of the Directive 2009/138/EC Supplementary members calls under first subparagraph of Article 96(3) of the Directive 2009/138/EC Supplementary members calls - other than under first subparagraph of Article 96(3) of the Directive 2009/138/EC Non available ancillary own funds at group level Other ancillary own funds Total ancillary own funds Total ancillary own funds Cerdit Institutions, investment firms, financial institutions, alternative investment fund managers, UCITS management companies Institutions for occupational retirement provision

Total	Tier 1 unrestricted	Tier 1 restricted	Tier 2	Tier 3
C0010	C0020	C0030	C0040	C0050
303	303		0	
0				
13,145	13,145		0	
0	0		0	
0		0	0	0
0				
0	0			
0	0			
0		0	0	0
0				
0		0	0	0
0	040.040			
869,848	869,848	0	104 354	0
196,354	-	U	196,354	U
0				0
0				0
0	0	0	0	0
0	0	0	0	0
0				
0				
0				
0				
0				
0				
0	0	0	0	0
0	0	0	0	0
1,079,649	883,295	0	196,354	0
0				
0				
0				
0				
0				
0				
0				
0				
0				
0				
0			0	0
0				
0				
24,164	24,164			
24,164	24,164	0	0	0

5.23.01.22

Own Funds

Basic own funds before deduction for participations in other financial sector

- R0450 Own funds aggregated when using the D&A and combination of method
- R0460 Own funds aggregated when using the D&A and combination of method net of IGT
- R0520 Total available own funds to meet the consolidated group SCR (excluding own funds from other financial sector and from the undertakings included via D&A)
- R0530 Total available own funds to meet the minimum consolidated group SCR
- R0560 Total eligible own funds to meet the consolidated group SCR (excluding own funds from other financial sector and from the undertakings included via D&A)
- R0570 Total eligible own funds to meet the minimum consolidated group SCR (group)
- R0610 Minimum consolidated Group SCR
- R0650 Ratio of Eligible own funds to Minimum Consolidated Group SCR
- R0660 Total eligible own funds to meet the group SCR (including own funds from other financial sector and from the undertakings included via D&A)
- R0680 Group SCR
- R0690 Ratio of Eligible own funds to group SCR including other financial sectors and the undertakings included via D&A

Reconcilliation reserve

- R0700 Excess of assets over liabilities
- R0710 Own shares (held directly and indirectly)
- R0720 Forseeable dividends, distributions and charges
- R0730 Other basic own fund items
- R0740 Adjustment for restricted own fund items in respect of matching adjustment portfolios and ring fenced funds
- R0750 Other non available own funds
- R0760 Reconciliation reserve

Expected profits

- R0770 Expected profits included in future premiums (EPIFP) Life business
- $\ensuremath{\mathsf{R0780}}$ Expected profits included in future premiums (EPIFP) Non- life business
- R0790 Total Expected profits included in future premiums (EPIFP)

Total	Tier 1	Tier 1	Tier 2	Tier 3	
	unrestricted	restricted	rier z	l lei 3	
C0010	C0020	C0030	C0040	C0050	
0					
0					
1,079,649	883,295	0	196,354	0	
1,079,649	883,295	0	196,354		
1,079,649	883,295	0	196,354	0	
933,232	883,295	0	49,936		
249,682					
373.77%					
1,103,813	907,459	0	196,354	0	
742,802					
148.60%					

C0060

1,046,297
155,000
13,448
0
8,001
869,848

76,463
76,463

S.25.01.22

Solvency Capital Requirement - for groups on Standard Formula

		requirement	031	Simplifications	
		C0110	C0090	C0120	
R0010	Market risk	179,308			
R0020	Counterparty default risk	60,799			
R0030	Life underwriting risk	1,948			
R0040	Health underwriting risk	0			
R0050	Non-life underwriting risk	423,463			
R0060	Diversification	-132,069			
			USP Key		
R0070	Intangible asset risk	0	For life under		
			1 - Increase in benefits	the amount of annuity	
R0100	Basic Solvency Capital Requirement	533,450	9 - None		
			For health und	lerwriting risk;	
	Calculation of Solvency Capital Requirement	C0100	1 - Increase in benefits	the amount of annuity	
R0130	Operational risk	101,472	2 - Standard de	viation for NSLT health	
R0140	Loss-absorbing capacity of technical provisions	0	premium ri 3 - Standard de	sk viation for NSLT health	
R0150	Loss-absorbing capacity of deferred taxes	-27,745	gross		
R0160	Capital requirement for business operated in accordance with Art. 4 of Directive 2003/41/EC	0	premium risk 4 - Adjustment factor for non- proportional		
R0200	Solvency Capital Requirement excluding capital add-on	607,177			
R0210	Capital add-ons already set	81,000	reinsurance 5 - Standard deviation for NSLT healti		
R0220 Solvency capital requirement for undertakings under consolidated method		688,177 reserve risk 9 - None			
				nderwriting risk:	
	Other information on SCR		4 - Adjustment		
R0400	Capital requirement for duration-based equity risk sub-module	0	proportional reinsurance 6 - Standard deviation for non-life		
R0410	Total amount of Notional Solvency Capital Requirements for remaining part	0			
R0420	Total amount of Notional Solvency Capital Requirements for ring fenced funds	0	premium ri 7 - Standard de	sk viation for non-life gross	
R0430	Total amount of Notional Solvency Capital Requirements for matching adjustment portfolios	0	premium ri	sk	
R0440	Diversification effects due to RFF nSCR aggregation for article 304	0	reserve risk	viation for non-life	
R0470	Minimum consolidated group solvency capital requirement	249,682	9 - None		
	Information on other entities				
R0500	Capital requirement for other financial sectors (Non-insurance capital requirements)	54,625			
K0300		34,023			
R0510	Credit institutions, investment firms and financial institutions, alternative investment funds managers, UCITS management companies	0			
R0520	Institutions for occupational retirement provisions	0			
R0530	Capital requirement for non- regulated entities carrying out financial activities				
R0540	Capital requirement for non-controlled participation requirements	0			
R0550	Capital requirement for residual undertakings	0			
DOE (C	Overall SCR				
R0560	3	7 (2, 202			
R0570	Solvency capital requirement	742,802			

Gross solvency capital

USP

Simplifications

S.32.01.22
Undertakings in the scope of the group

	Country	ldentification code of the undertaking	Type of code of the ID of the undertaking	Legal Name of the undertaking	Type of undertaking	Legal form	Category (mutual/ non mutual)	Supervisory Authority
Row	C0010	C0020	C0030	C0040	C0050	C0060	C0070	C0080
1	GB	213800FGVM7Z9EJB2685	LEI	Admiral Group plc (Group)	Insurance holding company as defined in Article 212(1) (f) of Directive 2009/138/EC	Company limited by shares or by guarantee or unlimited	Non-mutual	Prudential Regulation Authority
2	GB	213800QUKWO9N6CT2J31	LEI	Admiral Insurance Company Limited	Non life insurance undertaking	Company limited by shares or by guarantee or unlimited	Non-mutual	Prudential Regulation Authority
3	GI	2138003FZ569I9YPG680	LEI	Admiral Insurance (Gibraltar) Limited	Non life insurance undertaking	Company limited by shares or by guarantee or unlimited	Non-mutual	Gibraltar Financial Services Comission
4	US	2138001MLQW5AEJISF95	LEI	Elephant Insurance Company	Non life insurance undertaking	Company limited by shares or by guarantee or unlimited	Non-mutual	Va Bureau of Insurance and NAIC
5	ES	959800M6LM4PWZTSFZ59	LEI	Admiral Europe Compañia De Seguros, S.A.U.	Non life insurance undertaking	Company limited by shares or by guarantee or unlimited	Non-mutual	Dirección General de Seguros y Fondos de Pesiones
6	GB	213800ALB9B7LCZLU632	LEI	EUI Limited	Ancillary services undertaking as defined in Article 1 (53) of Delegated Regulation (EU) 2015/35	Company limited by shares or by guarantee or unlimited	Non-mutual	Financial Conduct Authority
7	ES	959800CFNDUR8GYTHA39	LEI	Admirat intermedially services, s.a.o.	Ancillary services undertaking as defined in Article 1 (53) of Delegated Regulation (EU) 2015/35	Company limited by shares or by guarantee or unlimited	Non-mutual	Dirección General de Seguros y Fondos de Pesiones
8	US	213800FGVM7Z9EJB2685US00006	Specific code	Elephant Insurance Services, LLC	Ancillary services undertaking as defined in Article 1 (53) of Delegated Regulation (EU) 2015/35	Company limited by shares or by guarantee or unlimited	Non-mutual	
9	GB	213800YFYGNSP6U1EB10	LEI	Admiral Financial Services Limited	Non-regulated undertaking carrying out financial activities as defined in Article 1 (52) of Delegated Regulation (EU) 2015/35	Company limited by shares or by guarantee or unlimited	Non-mutual	Financial Conduct Authority
10	GB	635400MLJ3ANUPJFSN18	LEI	Seren One Limited	Non-regulated undertaking carrying out financial activities as defined in Article 1 (52) of Delegated Regulation (EU) 2015/35	Company limited by shares or by guarantee or unlimited	Non-mutual	
11	GB	635400KCVUWRJYOBJY51	LEI		Non-regulated undertaking carrying out financial activities as defined in Article 1 (52) of Delegated Regulation (EU) 2015/35	Company limited by shares or by guarantee or unlimited	Non-mutual	
12	GB	213800FGVM7Z9EJB2685GB00001	Specific code	Able Insurance Services Limited	Ancillary services undertaking as defined in Article 1 (53) of Delegated Regulation (EU) 2015/35	Company limited by shares or by guarantee or unlimited	Non-mutual	Financial Conduct Authority
13	GB	213800FGVM7Z9EJB2685GB00002	Specific code	Admiral Law Limited	Other	Company limited by shares or by guarantee or unlimited	Non-mutual	Solicitors Regulation Authority
14	US	213800FGVM7Z9EJB2685US00004	Specific code	Compare.com Insurance Agency LLC	Other	Company limited by shares or by guarantee or unlimited	Non-mutual	
15	US	213800FGVM7Z9EJB2685US00008	Specific code	Grove General Agency Inc	Other	Company limited by shares or by guarantee or unlimited	Non-mutual	
16	US	213800FGVM7Z9EJB2685US00009	Specific code	Inspop USA LLC	Other	Company limited by shares or by guarantee or unlimited	Non-mutual	
17	US	213800FGVM7Z9EJB2685US00010	Specific code	Platinum General Agency Inc	Other	Company limited by shares or by guarantee or unlimited	Non-mutual	
18	GB	213800FGVM7Z9EJB2685GB00013	Specific code	Admiral Life Limited	Other	Company limited by shares or by guarantee or unlimited	Non-mutual	
19	GB	213800FGVM7Z9EJB2685GB00014	Specific code	Admiral Syndicate Limited	Other	Company limited by shares or by guarantee or unlimited	Non-mutual	
20	GB	213800FGVM7Z9EJB2685GB00015	Specific code	Admiral Syndicate Management Limited	Other	Company limited by shares or by guarantee or unlimited	Non-mutual	
21	GB	213800FGVM7Z9EJB2685GB00016	Specific code	Bell Direct Limited	Other	Company limited by shares or by guarantee or unlimited	Non-mutual	
22	GB	213800FGVM7Z9EJB2685GB00018	Specific code	Diamond Motor Insurance Services Limited	Other	Company limited by shares or by guarantee or unlimited	Non-mutual	
23	GB	213800FGVM7Z9EJB2685GB00019	Specific code	Elephant Insurance Services Limited	Other	Company limited by shares or by guarantee or unlimited	Non-mutual	
24	US	213800FGVM7Z9EJB2685US00028	Specific code	Elephant Holding Company	Insurance holding company as defined in Article 212(1) (f) of Directive 2009/138/EC	Company limited by shares or by guarantee or unlimited	Non-mutual	
25	FR	213800FGVM7Z9EJB2685FR00001	Specific code	Pioneer Intermediary European Services	Ancillary services undertaking as defined in Article 1 (53) of Delegated Regulation (EU) 2015/35	Company limited by shares or by guarantee or unlimited	Non-mutual	Organisme pour le registre unique des intermédiaires en assurance
26	IT	213800FGVM7Z9EJB2685IT00001	Specific code		Ancillary services undertaking as defined in Article 1 (53) of Delegated Regulation (EU) 2015/35	Company limited by shares or by guarantee or unlimited	Non-mutual	Banca d'italia

S.32.01.22
Undertakings in the scope of the group

							Cri	iteria of influence			Inclusion in t of Group su		Group solvency calculation
	Country	ldentification code of the undertaking	Type of code of the ID of the undertaking	: Legal Name of the undertaking	% capital share	% used for the establishment of consolidated accounts	% voting rights	Other criteria	Level of influence	Proportional share used for group solvency calculation	YES/NO	Date of decision if art. 214 is applied	Method used and under method 1, treatment of the undertaking
Row	C0010	C0020	C0030	C0040	C0180	C0190	C0200	C0210	C0220	C0230	C0240	C0250	C0260
1	GB	213800FGVM7Z9EJB2685	LEI	Admiral Group plc (Group)	100.00%	100.00%	100.00%				Included in the scope		Method 1: Full consolidation
2	GB	213800QUKWO9N6CT2J31	LEI	Admiral Insurance Company Limited	100.00%	100.00%	100.00%		Dominant		Included in the scope		Method 1: Full consolidation
3	GI	2138003FZ569I9YPG680	LEI	Admiral Insurance (Gibraltar) Limited	100.00%	100.00%	100.00%		Dominant		Included in the scope		Method 1: Full consolidation
4	US	2138001MLQW5AEJISF95	LEI	Elephant Insurance Company	100.00%	100.00%	100.00%		Dominant		Included in the scope		Method 1: Full consolidation
5	ES	959800M6LM4PWZTSFZ59	LEI	Admiral Europe Compañia De Seguros, S.A.U.	100.00%	100.00%	100.00%		Dominant		Included in the scope		Method 1: Full consolidation
6	GB	213800ALB9B7LCZLU632	LEI	EUI Limited	100.00%	100.00%	100.00%		Dominant		Included in the scope		Method 1: Full consolidation
7	ES	959800CFNDUR8GYTHA39	LEI	Admiral Intermediary Services, S.A.U.	100.00%	100.00%	100.00%		Dominant		Included in the scope		Method 1: Full consolidation
8	US	213800FGVM7Z9EJB2685US00006	Specific code	Elephant Insurance Services, LLC	100.00%	100.00%	100.00%		Dominant		Included in the scope		Method 1: Full consolidation
9	GB	213800YFYGNSP6U1EB10	LEI	Admiral Financial Services Limited	100.00%	100.00%	100.00%		Dominant		Included in the scope		Method 1: Adjusted equity method
10	GB	635400MLJ3ANUPJFSN18	LEI	Seren One Limited	0.00%	100.00%	0.00%		Dominant		Included in the scope		Method 1: Adjusted equity method
11	GB	635400KCVUWRJYOBJY51	LEI	Seren Two Limited	0.00%	100.00%	0.00%		Dominant		Included in the scope		Method 1: Adjusted equity method
12	GB	213800FGVM7Z9EJB2685GB00001	Specific code	Able Insurance Services Limited	100.00%	100.00%	100.00%		Dominant		Included in the scope		Method 1: Full consolidation
13	GB	213800FGVM7Z9EJB2685GB00002	Specific code	Admiral Law Limited	95.00%	95.00%	95.00%		Dominant		Included in the scope		Method 1: Adjusted equity method
14	US	213800FGVM7Z9EJB2685US00004	Specific code	Compare.com Insurance Agency LLC	70.98%	70.98%	70.98%		Dominant		Included in the scope		Method 1: Adjusted equity method
15	US	213800FGVM7Z9EJB2685US00008	Specific code	Grove General Agency Inc	100.00%	100.00%	100.00%		Dominant		Included in the scope		Method 1: Adjusted equity method
16	US	213800FGVM7Z9EJB2685US00009	Specific code	Inspop USA LLC	70.98%	70.98%	70.98%		Dominant		Included in the scope		Method 1: Adjusted equity method
17	US	213800FGVM7Z9EJB2685US00010	Specific code	Platinum General Agency Inc	100.00%	100.00%	100.00%		Dominant		Included in the scope		Method 1: Adjusted equity method
18	GB	213800FGVM7Z9EJB2685GB00013	Specific code	Admiral Life Limited	100.00%	100.00%	100.00%		Dominant		Included in the scope		Method 1: Adjusted equity method
19	GB	213800FGVM7Z9EJB2685GB00014	Specific code	Admiral Syndicate Limited	100.00%	100.00%	100.00%		Dominant		Included in the scope		Method 1: Adjusted equity method
20	GB	213800FGVM7Z9EJB2685GB00015	Specific code	Admiral Syndicate Management Limited	100.00%	100.00%	100.00%		Dominant		Included in the scope		Method 1: Adjusted equity method
21	GB	213800FGVM7Z9EJB2685GB00016	Specific code	Bell Direct Limited	100.00%	100.00%	100.00%		Dominant		Included in the scope		Method 1: Adjusted equity method
22	GB	213800FGVM7Z9EJB2685GB00018	Specific code	Diamond Motor Insurance Services Limited	100.00%	100.00%	100.00%		Dominant		Included in the scope		Method 1: Adjusted equity method
23	GB	213800FGVM7Z9EJB2685GB00019	Specific code	Elephant Insurance Services Limited	100.00%	100.00%	100.00%		Dominant		Included in the scope		Method 1: Adjusted equity method
24	US	213800FGVM7Z9EJB2685US00028	Specific code	Elephant Holding Company	100.00%	100.00%	100.00%		Dominant		Included in the scope		Method 1: Full consolidation
25	FR	213800FGVM7Z9EJB2685FR00001	Specific code	Pioneer Intermediary European Services	100.00%	100.00%	100.00%		Dominant		Included in the scope		Method 1: Full consolidation
26	IT	213800FGVM7Z9EJB2685IT00001	Specific code	Admiral Financial Services Italia S.p.A	100.00%	100.00%	100.00%		Dominant		Included in the scope		Method 1: Full consolidation

Admiral Insurance Company Limited

Solvency and Financial Condition Report

Disclosures

31 December

2022

(Monetary amounts in GBP thousands)

General information

Undertaking name
Undertaking identification code
Type of code of undertaking
Type of undertaking
Country of authorisation
Language of reporting
Reporting reference date
Currency used for reporting
Accounting standards
Method of Calculation of the SCR
Matching adjustment

Volatility adjustment
Transitional measure on the risk-free interest rate
Transitional measure on technical provisions

Admiral Insurance Company Limited
213800QUKWO9N6CT2J31
LEI
Non-life undertakings
GB
en
31 December 2022
GBP
IFRS
Standard formula
No use of matching adjustment
Use of volatility adjustment
No use of transitional measure on the risk-free interest rate
No use of transitional measure on technical provisions

List of reported templates

- S.02.01.02 Balance sheet
- S.05.01.02 Premiums, claims and expenses by line of business
- S.05.01.02 Premiums, claims and expenses by line of business
- S.05.02.01 Premiums, claims and expenses by country
- S.05.02.01 Premiums, claims and expenses by country
- S.12.01.02 Life and Health SLT Technical Provisions
- S.17.01.02 Non-Life Technical Provisions
- S.19.01.21 Non-Life insurance claims
- S.22.01.21 Impact of long term guarantees measures and transitionals
- S.23.01.01 Own Funds
- S.25.01.21 Solvency Capital Requirement for undertakings on Standard Formula
- 5.28.01.01 Minimum Capital Requirement Only life or only non-life insurance or reinsurance activity

S.02.01.02

Balance sheet

		value
	Assets	C0010
R0030	Intangible assets	
R0040	Deferred tax assets	
R0050	Pension benefit surplus	
R0060	Property, plant & equipment held for own use	0
R0070	Investments (other than assets held for index-linked and unit-linked contracts)	318,636
R0080	Property (other than for own use)	0
R0090	Holdings in related undertakings, including participations	0
R0100	Equities	0
R0110	Equities - listed	
R0120	Equities - unlisted	
R0130	Bonds	247,732
R0140	Government Bonds	45,793
R0150	Corporate Bonds	201,939
R0160	Structured notes	0
R0170	Collateralised securities	0
R0180	Collective Investments Undertakings	54,543
R0190	Derivatives	1,360
R0200	Deposits other than cash equivalents	15,000
R0210	Other investments	0
R0220	Assets held for index-linked and unit-linked contracts	
R0230	Loans and mortgages	15,194
R0240	Loans on policies	0
R0250	Loans and mortgages to individuals	
R0260	Other loans and mortgages	15,194
R0270	Reinsurance recoverables from:	15,619
R0280	Non-life and health similar to non-life	13,195
R0290	Non-life excluding health	13,195
R0300	Health similar to non-life	0
R0310	Life and health similar to life, excluding index-linked and unit-linked	2,424
R0320	Health similar to life	0
R0330	Life excluding health and index-linked and unit-linked	2,424
R0340	Life index-linked and unit-linked	0
R0350	Deposits to cedants	0
R0360	Insurance and intermediaries receivables	2,611
R0370	Reinsurance receivables	442
R0380	Receivables (trade, not insurance)	151
R0390	Own shares (held directly)	131
R0400	Amounts due in respect of own fund items or initial fund called up but not yet paid in	0
R0410	Cash and cash equivalents	1,466
R0420	Any other assets, not elsewhere shown	·
R0500	Total assets	354,118

Solvency II

S.02.01.02

Balance sheet

		Solvency II value
	Liabilities	C0010
R0510	Technical provisions - non-life	228,374
R0520	Technical provisions - non-life (excluding health)	228,374
R0530	TP calculated as a whole	0
R0540	Best Estimate	217,622
R0550	Risk margin	10,752
R0560	Technical provisions - health (similar to non-life)	0
R0570	TP calculated as a whole	0
R0580	Best Estimate	0
R0590	Risk margin	0
R0600	Technical provisions - life (excluding index-linked and unit-linked)	5,189
R0610	Technical provisions - health (similar to life)	0
R0620	TP calculated as a whole	0
R0630	Best Estimate	0
R0640	Risk margin	0
R0650	Technical provisions - life (excluding health and index-linked and unit-linked)	5,189
R0660	TP calculated as a whole	0
R0670	Best Estimate	4,945
R0680	Risk margin	244
R0690	Technical provisions - index-linked and unit-linked	0
R0700	TP calculated as a whole	0
R0710	Best Estimate	0
R0720	Risk margin	0
R0740	Contingent liabilities	
R0750	Provisions other than technical provisions	
R0760	Pension benefit obligations	
R0770	Deposits from reinsurers	
R0780	Deferred tax liabilities	2,993
R0790	Derivatives	522
R0800	Debts owed to credit institutions	
R0810	Financial liabilities other than debts owed to credit institutions	
R0820	Insurance & intermediaries payables	0
R0830	Reinsurance payables	795
R0840	Payables (trade, not insurance)	9,616
R0850	Subordinated liabilities	0
R0860	Subordinated liabilities not in BOF	
R0870	Subordinated liabilities in BOF	0
R0880	Any other liabilities, not elsewhere shown	
R0900	Total liabilities	247,489
R1000	Excess of assets over liabilities	106,629

S.05.01.02
Premiums, claims and expenses by line of business

Non-life

Premiums written
R0110 Gross - Direct Business

Premiums earned
R0210 Gross - Direct Business

R0140 Reinsurers' share R0200 Net

R0240 Reinsurers' share R0300 Net

R0340 Reinsurers' share R0400 Net

R0440 Reinsurers' share R0500 Net

R0550 Expenses incurred R1200 Other expenses R1300 Total expenses

R0410 Gross - Direct Business

Claims incurred
R0310 Gross - Direct Business

R0120 Gross - Proportional reinsurance accepted
R0130 Gross - Non-proportional reinsurance accepted

R0220 Gross - Proportional reinsurance accepted
R0230 Gross - Non-proportional reinsurance accepted

R0320 Gross - Proportional reinsurance accepted
R0330 Gross - Non-proportional reinsurance accepted

Changes in other technical provisions

R0420 Gross - Proportional reinsurance accepted
R0430 Gross - Non-proportional reinsurance accepted

			Line of Business	for: non-life ins	urance and rein	nsurance obliga	tions (direct bu	siness and acce	pted proportion	nal reinsurance)		Line of		cepted non-prop urance	oortional	-
Medi expe insura	ense	Income protection insurance	Workers' compensation insurance	Motor vehicle liability insurance	Other motor insurance	Marine, aviation and transport insurance	Fire and other damage to property insurance	General liability insurance	Credit and suretyship insurance	Legal expenses insurance	Assistance	Misc, financial loss	Health	Casualty	Marine, aviation and transport	Property	Total
C00)10	C0020	C0030	C0040	C0050	C0060	C0070	C0080	C0090	C0100	C0110	C0120	C0130	C0140	C0150	C0160	C0200
				100,865	47,931												148,79
				2,703	1,284												3,98
				98,162	46,647												144,80
				102,523	46,455												148,9
				2,704	1,225												3,9:
				99,818													145,04
				65,118	35,724		1						_	_	_	_	100,8
				05,110	33,724												100,0
				-442 65,560													-68 101,52
							I.		I.								
				0	0												
				22,620										<u> </u>			33,37
				22,620	10,749		<u> </u>		<u> </u>	<u> </u>							33,37
																	33,37

S.05.01.02

Premiums, claims and expenses by line of business

Life

Premiums written

Premiums earned

Claims incurred

Changes in other technical provisions

R1410 Gross

R1500 Net

R1510 Gross

R1600 Net

R1610 Gross

R1700 Net

R1710 Gross

R1800 Net

R1420 Reinsurers' share

R1520 Reinsurers' share

R1620 Reinsurers' share

R1720 Reinsurers' share

R1900 Expenses incurred R2500 Other expenses R2600 Total expenses

Life Total Pinsurance	reinsurance reinsuranc	Annuities stemming from non-life insurance contracts and relating to insurance obligations other than health insurance obligations	Annuities stemming from non-life insurance contracts and relating to health insurance	Other life insurance	and unit-linked	Insurance with profit	Health
C0280 C0300	C0270 C0280	ontigations	obligations		insurance	participation	insurance
	00200	C0260	C0250	C0240	C0230	C0220	C0210
0		0					
0		0					
		1,724					
		0					
0		1,724					
0		0					
0		37					
		1,724					

S.05.02.01

Premiums, claims and expenses by country

Non-life

		C0010	C0020	C0030	C0040	C0050	C0060	C0070
		Home Country	Top 5 countries (b	oy amount of gross pr non-life obligations	emiums written) -	premiums wr	by amount of gross itten) - non-life gations	Total Top 5 and home country
R0010								nome country
		C0080	C0090	C0100	C0110	C0120	C0130	C0140
	Premiums written							
R0110	Gross - Direct Business	148,796						148,796
R0120	Gross - Proportional reinsurance accepted							0
R0130	Gross - Non-proportional reinsurance accepted							0
R0140	Reinsurers' share	3,987						3,987
R0200	Net	144,809						144,809
	Premiums earned							
R0210	Gross - Direct Business	148,978						148,978
R0220	Gross - Proportional reinsurance accepted							0
R0230	Gross - Non-proportional reinsurance accepted							0
R0240	Reinsurers' share	3,930						3,930
R0300	Net	145,048						145,048
	Claims incurred							
R0310	Gross - Direct Business	100,842						100,842
R0320	Gross - Proportional reinsurance accepted							0
R0330	Gross - Non-proportional reinsurance accepted							0
R0340	Reinsurers' share	-685						-685
R0400	Net	101,527						101,527
	Changes in other technical provisions							
R0410	Gross - Direct Business	0						0
R0420	Gross - Proportional reinsurance accepted							0
R0430	Gross - Non-proportional reinsurance accepted							0
R0440	Reinsurers' share	0						0
R0500	Net	0						0
R0550	Expenses incurred	33,370						33,370
R1200	Other expenses							
R1300	Total expenses							33,370

S.05.02.01
Premiums, claims and expenses by country

Life

		C0150	C0160	C0170	C0180	C0190	C0200	C0210
		Home Country	Top 5 countries (by	amount of gross prer obligations	niums written) - life		y amount of gross) - life obligations	Total Top 5 and
R1400		rionic country						home country
		C0220	C0230	C0240	C0250	C0260	C0270	C0280
	Premiums written							
R1410	Gross							0
R1420	Reinsurers' share							0
R1500	Net	0						0
	Premiums earned							
R1510								0
	Reinsurers' share							0
R1600	Net	0						0
	Claims incurred							
R1610	Gross	1,724						1,724
	Reinsurers' share	305						305
R1700		1,419						1,419
	Changes in other technical provisions							
R1710								0
	Reinsurers' share							0
R1800	Net	0						0
R1900	Expenses incurred	37						37
R2500	Other expenses							
R2600	Total expenses							37

S.12.01.02 Life and Health SLT Technical Provisions

		Index-linked	I and unit-linke	d insurance	O	her life insuran	ce	Annuities stemming from			Health ins	urance (direc	t business)	Annuities		
	Insurance with profit participation		Contracts without options and guarantees	Contracts with options or guarantees		Contracts without options and guarantees	Contracts with options or guarantees	non-life insurance contracts and relating to insurance obligation other than health insurance obligations	reinsurance	Total (Life other than health insurance, including Unit-Linked)		Contracts without options and guarantees	Contracts with options or guarantees	stemming from non-life insurance contracts and relating to health insurance obligations	Health reinsurance (reinsurance accepted)	Total (Health similar to life insurance)
	C0020	C0030	C0040	C0050	C0060	C0070	C0080	C0090	C0100	C0150	C0160	C0170	C0180	C0190	C0200	C0210
R0010 Technical provisions calculated as a whole										0						
Total Recoverables from reinsurance/SPV and Finite Re after the adjustment for expected losses due to counterparty default associated to TP calculated as a whole										0						
Technical provisions calculated as a sum of BE and RM																
Best estimate		г									r					
R0030 Gross Best Estimate								4,945		4,945						
Total Recoverables from reinsurance/SPV and Finite Re after R0080 the adjustment for expected losses due to counterparty default								2,424		2,424						
R0090 Best estimate minus recoverables from reinsurance/SPV and Finite Re								2,521		2,521						
R0100 Risk margin								244		244						
Amount of the transitional on Technical Provisions							,									
R0110 Technical Provisions calculated as a whole										0						
R0120 Best estimate										0						
R0130 Risk margin										0						
R0200 Technical provisions - total								5,189		5,189						
	·						'									

Non-Life Technical Provisions

					Direct business and accepted proportional reinsurance								Accepted non-proportional reinsurance				
	Medical expense insurance	Income protection insurance	Workers' compensation insurance	Motor vehicle liability insurance	Other motor insurance	Marine, aviation and transport insurance	Fire and other damage to property insurance	General liability insurance	Credit and suretyship insurance	Legal expenses insurance	Assistance	Miscellaneous financial loss	Non- proportional health reinsurance	Non- proportional casualty reinsurance	Non- proportional marine, aviation and transport reinsurance	Non- proportional property reinsurance	Total Non-Life obligation
	C0020	C0030	C0040	C0050	C0060	C0070	C0080	C0090	C0100	C0110	C0120	C0130	C0140	C0150	C0160	C0170	C0180
R0010 Technical provisions calculated as a whole				0	0												0
Total Recoverables from reinsurance/SPV and Finite Re after the 80050 adjustment for expected losses due to counterparty default associated to TP calculated as a whole																	0
Technical provisions calculated as a sum of BE and RM Best estimate																	
Premium provisions																	
R0060 Gross Total recoverable from reinsurance/SPV and Finite				22,883	12,551												35,435
R0140 Re after the adjustment for expected losses due to counterparty default				-208	-540												-748
R0150 Net Best Estimate of Premium Provisions				23,092	13,091												36,183
Claims provisions																	
R0160 Gross				184,678	-2,491												182,187
Total recoverable from reinsurance/SPV and Finite R0240 Re after the adjustment for expected losses due to counterparty default				13,939	4												13,943
R0250 Net Best Estimate of Claims Provisions				170,739	-2,495												168,244
R0260 Total best estimate - gross				207,561	10,061												217,622
R0270 Total best estimate - net				193,831	10,596												204,427
R0280 Risk margin				10,195	557												10,752
Amount of the transitional on Technical Provisions																	
R0290 Technical Provisions calculated as a whole																	0
R0300 Best estimate																	0
R0310 Risk margin																	0
R0320 Technical provisions - total				217,756	10,618												228,374
Recoverable from reinsurance contract/SPV and R0330 Finite Re after the adjustment for expected losses due to counterparty default - total				13,730	-536												13,195
R0340 Technical provisions minus recoverables from reinsurance/SPV and Finite Re - total				204,026	11,154												215,180

S.19.01.21 Non-Life insurance claims

Total Non-life business

Z0020

Accident year / underwriting year Underwriting Year

Ī	Gross Claims	Paid (non-cum	nulative)											
	(absolute am	ount)	,											
		C0010	C0020	C0030	C0040	C0050	C0060	C0070	C0080	C0090	C0100	C0110	C0170	C0180
	Year					Developm	ent year						In Current	Sum of years
		0	1	2	3	4	5	6	7	8	9	10 & +	year	(cumulative)
R0100	Prior											326	326	326
R0160	2013	13,499	26,022	8,322	5,663	3,103	2,882	2,711	1,352	702	194		194	64,450
R0170	2014	14,453	29,380	10,740	5,896	6,577	3,260	6,079	1,927	607			607	78,918
R0180	2015	15,295	32,737	9,676	5,738	5,276	4,105	2,366	1,781				1,781	76,974
R0190	2016	18,792	33,417	7,965	5,596	5,029	5,281	1,616					1,616	77,695
R0200	2017	18,641	38,111	8,424	6,152	4,918	3,555						3,555	79,800
R0210	2018	22,060	41,731	8,219	5,931	4,954							4,954	82,896
R0220	2019	24,022	35,133	7,011	5,288								5,288	71,454
R0230	2020	17,290	33,614	7,601									7,601	58,505
R0240	2021	23,416	46,623										46,623	70,038
R0250	2022	26,611											26,611	26,611
R0260												Total	99,156	687,670

	Gross Undisc	ounted Best E	stimate Clain	ns Provisions									
	(absolute am	ount)											
													C0360
		C0200	C0210	C0220	C0230	C0240	C0250	C0260	C0270	C0280	C0290	C0300	Year end
	Year					Developn	nent year						(discounted
		0	1	2	3	4	5	6	7	8	9	10 & +	data)
R0100	Prior											18,729	6,181
R0160	2013	7,078	10,363	322	24	18,884	13,080	8,350	6,017	2,877	2,503		2,263
R0170	2014	7,953	12,261	390	30,704	18,265	13,349	8,403	3,938	4,104			2,302
R0180	2015	8,734	14,629	37,159	27,745	17,488	12,296	6,551	5,001				3,241
R0190	2016	10,948	70,572	41,418	27,811	20,969	12,580	5,217					5,039
R0200	2017	49,626	82,884	40,174	28,257	19,791	11,375						10,820
R0210	2018	58,084	74,946	42,189	30,185	15,827							15,347
R0220	2019	58,097	63,413	34,388	24,293								22,031
R0230	2020	44,152	62,068	32,607									27,804
R0240	2021	55,786	79,393										45,868
R0250	2022	58,124											41,048
R0260												Total	181,943

S.22.01.21 Impact of long term guarantees measures and transitionals

R0010	Technical provisions
R0020	Basic own funds
R0050	Eligible own funds to meet Solvency Capital Requirement
R0090	Solvency Capital Requirement
R0100	Eligible own funds to meet Minimum Capital Requirement
R0110	Minimum Capital Requirement

Amount with Long Term Guarantee measures and transitionals	Impact of transitional on technical provisions	Impact of transitional on interest rate	Impact of volatility adjustment set to zero	Impact of matching adjustment set to zero
C0010	C0030	C0050	C0070	C0090
233,564	0	0	2,280	0
101,629	0	0	-1,449	0
101,629	0	0	-1,449	0
75,571	0	0	303	0
101,629	0	0	-1,449	0
30,049	0	0	0	0

S.23.01.01

Own Funds

R0780 Expected profits included in future premiums (EPIFP) - Non- life business
R0790 Total Expected profits included in future premiums (EPIFP)

	Basic own funds before deduction for participations in other financial sector as foreseen in article 68 of Delegated Regulation 2015/35
R0010	Ordinary share capital (gross of own shares)
	Share premium account related to ordinary share capital
R0040	Initial funds, members' contributions or the equivalent basic own-fund item for mutual and mutual-type undertakings
R0050	Subordinated mutual member accounts
R0070	Surplus funds
R0090	Preference shares
R0110	Share premium account related to preference shares
R0130	Reconciliation reserve
R0140	Subordinated liabilities
	An amount equal to the value of net deferred tax assets
R0180	Other own fund items approved by the supervisory authority as basic own funds not specified above
R0220	Own funds from the financial statements that should not be represented by the reconciliation reserve and do not meet the criteria to be classified as Solvency II own funds
R0230	Deductions for participations in financial and credit institutions
R0290	Total basic own funds after deductions
	Ancillary own funds
R0300	Unpaid and uncalled ordinary share capital callable on demand
R0310	Unpaid and uncalled initial funds, members' contributions or the equivalent basic own fund item for mutual and mutual - type undertakings, callable on demand
R0320	Unpaid and uncalled preference shares callable on demand
	A legally binding commitment to subscribe and pay for subordinated liabilities on demand
	Letters of credit and guarantees under Article 96(2) of the Directive 2009/138/EC
	Letters of credit and guarantees other than under Article 96(2) of the Directive 2009/138/EC
	Supplementary members calls under first subparagraph of Article 96(3) of the Directive 2009/138/EC
R0370	
	Other ancillary own funds Total ancillary own funds
110 100	Available and eligible own funds
R0500	Total available own funds to meet the SCR
	Total available own funds to meet the MCR
	Total eligible own funds to meet the SCR
	Total eligible own funds to meet the MCR
R0580	SCR
R0600	MCR
R0620	Ratio of Eligible own funds to SCR
R0640	Ratio of Eligible own funds to MCR
	Reconcilliation reserve
	Excess of assets over liabilities
	Own shares (held directly and indirectly)
	Foreseeable dividends, distributions and charges
	Other basic own fund items
	Adjustment for restricted own fund items in respect of matching adjustment portfolios and ring fenced funds Reconciliation reserve
	Expected profits
R0770	Expected profits included in future premiums (EPIFP) - Life business
	Expected profits included in future premiums (EFFF) - Line business

Total	Tier 1 unrestricted	Tier 1 restricted	Tier 2	Tier 3
C0010	C0020	C0030	C0040	C0050
37,300	37,300		0	
0	0		0	
0	0		0	
0		0	0	0
0	0			
0		0	0	0
0		0	0	0
64,329	64,329			
0		0	0	0
0				0
0	0	0	0	0
0				
0				
101,629	101,629	0	0	0
0				
0				
0				

0		
0		
0		
0		
0		
0		
0		
0		
0		
0	0	0

101,629	101,629	0	0	0
101,629	101,629	0	0	
101,629	101,629	0	0	0
101,629	101,629	0	0	

/5,5/1
30,049
134.48%
338.21%

C0060

106,629
0
5,000
37,300
0
64,329

9,075
9,075

Solvency Capital Requirement - for undertakings on Standard Formula

		Gross solvency capital requirement	USP	Simplifications
		C0110	C0090	C0120
R0010	Market risk	17,765		
R0020	Counterparty default risk	2,308		
R0030	Life underwriting risk	282		
R0040	Health underwriting risk	0		
R0050	Non-life underwriting risk	70,119		
R0060	Diversification	-12,720		
			USP Key	
R0070	Intangible asset risk	0	For life underw	riting risk;
			1 - Increase in the benefits	ne amount of annuity
R0100	Basic Solvency Capital Requirement	77,754	9 - None	
			For health unde	arwriting risk:
	Calculation of Solvency Capital Requirement	C0100	1 - Increase in th	ne amount of annuity
	Operational risk	6,551	benefits 2 - Standard dev	riation for NSLT health
	Loss-absorbing capacity of technical provisions	0	premium ris	k
	Loss-absorbing capacity of deferred taxes	-8,734	3 - Standard dev premium ris	riation for NSLT health gross k
	Capital requirement for business operated in accordance with Art. 4 of Directive 2003/41/EC	0		actor for non-proportional
R0200	Solvency Capital Requirement excluding capital add-on	75,571	reinsurance 5 - Standard dev	riation for NSLT health
R0210	Capital add-ons already set	0	reserve risk 9 - None	
R0220	Solvency capital requirement	75,571		
			For non-life und 4 - Adjustment f	derwriting risk: actor for non-proportional
	Other information on SCR		reinsurance	
	Capital requirement for duration-based equity risk sub-module	0	6 - Standard dev premium ris	riation for non-life k
R0410	, , , , ,	0		riation for non-life gross
	Total amount of Notional Solvency Capital Requirements for ring fenced funds	0	premium risi 8 - Standard dev	riation for non-life
	Total amount of Notional Solvency Capital Requirements for matching adjustment portfolios	0	reserve risk 9 - None	
R0440	Diversification effects due to RFF nSCR aggregation for article 304	0	9 - None	
		60400		
DOEGO	Approach to tax rate	C0109 No		
R0590	Approach based on average tax rate	INO		
	Calculation of loss absorbing capacity of deferred taxes	LAC DT		
	calculation of loss absorbing capacity of deferred taxes	C0130		
RU640	LAC DT	-8,734		
	LAC DT justified by reversion of deferred tax liabilities	-6,734		
	LAC DT justified by reference to probable future taxable economic profit	0		
	LAC DT justified by reference to probable ruture taxable economic profit LAC DT justified by carry back, current year	-8,734		
	LAC DT justified by carry back, current years	0,734		
	Maximum LAC DT	0		
110070	Maximum Lac VI	0		

S.28.01.01

Minimum Capital Requirement - Only life or only non-life insurance or reinsurance activity

	Linear formula component for non-life insurance and reinsurance obligations	C0010		
R0010	MCR _{NL} Result	29,996		
			Net (of reinsurance/SPV) best estimate and TP calculated as a whole	Net (of reinsurance) written premiums in the last 12 months
			C0020	C0030
R0020	Medical expense insurance and proportional reinsurance		0	
R0030	Income protection insurance and proportional reinsurance		0	
R0040	Workers' compensation insurance and proportional reinsurance		0	
R0050	Motor vehicle liability insurance and proportional reinsurance		193,831	98,162
R0060	Other motor insurance and proportional reinsurance		10,596	46,647
R0070	Marine, aviation and transport insurance and proportional reinsurance		0	
R0080	Fire and other damage to property insurance and proportional reinsurance		0	
R0090	General liability insurance and proportional reinsurance		0	
R0100	Credit and suretyship insurance and proportional reinsurance		0	
R0110	Legal expenses insurance and proportional reinsurance		0	
R0120	Assistance and proportional reinsurance		0	
R0130	Miscellaneous financial loss insurance and proportional reinsurance		0	
R0140	Non-proportional health reinsurance		0	
R0150	Non-proportional casualty reinsurance		0	
R0160	Non-proportional marine, aviation and transport reinsurance		0	
R0170	Non-proportional property reinsurance		0	
R0200	Linear formula component for life insurance and reinsurance obligations MCR_L Result	C0040 53		
			Net (of reinsurance/SPV) best estimate and TP calculated as a whole	Net (of reinsurance/SPV) total capital at risk
			C0050	C0060
R0210	Obligations with profit participation - guaranteed benefits			
R0220	Obligations with profit participation - future discretionary benefits			
R0230	Index-linked and unit-linked insurance obligations			
R0240	Other life (re)insurance and health (re)insurance obligations		2,521	
R0250	Total capital at risk for all life (re)insurance obligations			
	Overall MCR calculation	C0070		
R0300	Linear MCR	30,049		
R0310	SCR	75,571		
R0320	MCR cap	34,007		
R0330	MCR floor	18,893		
R0340	Combined MCR	30,049		
R0350	Absolute floor of the MCR	2,325		
R0400	Minimum Capital Requirement	30,049		
	sapram medan sinene	30,047		

Admiral Insurance Gibraltar Limited

Solvency and Financial Condition Report

Disclosures

31 December

2022

(Monetary amounts in GBP thousands)

General information

Undertaking name
Undertaking identification code
Type of code of undertaking
Type of undertaking
Country of authorisation
Language of reporting
Reporting reference date
Currency used for reporting
Accounting standards
Method of Calculation of the SCR
Matching adjustment
Volatility adjustment

Transitional measure on the risk-free interest rate Transitional measure on technical provisions

Admiral Insurance Gibraltar Limited
2138003FZ569I9YPG680
LEI
Non-life undertakings
GI
en
31 December 2022
GBP
IFRS
Standard formula
No use of matching adjustment
Use of volatility adjustment
No use of transitional measure on the risk-free interest rate
No use of transitional measure on technical provisions

List of reported templates

- S.02.01.02 Balance sheet
- S.05.01.02 Premiums, claims and expenses by line of business
- S.05.01.02 Premiums, claims and expenses by line of business
- S.05.02.01 Premiums, claims and expenses by country
- S.05.02.01 Premiums, claims and expenses by country
- S.12.01.02 Life and Health SLT Technical Provisions
- S.17.01.02 Non-Life Technical Provisions
- S.19.01.21 Non-Life insurance claims
- S.22.01.21 Impact of long term guarantees measures and transitionals
- S.23.01.01 Own Funds
- S.25.01.21 Solvency Capital Requirement for undertakings on Standard Formula
- 5.28.01.01 Minimum Capital Requirement Only life or only non-life insurance or reinsurance activity

S.02.01.02

Balance sheet

R0070 Investments (other than assets held for index-linked and unit-linked contracts) R0080 Property (other than for own use) R0090 Holdings in related undertakings, including participations R0110 Equities R0110 Equities - listed R0120 Equities - unlisted R0130 Bonds 1,600,20 R0140 Government Bonds 281,9 R0150 Corporate Bonds 1,104,3 R0160 Structured notes R0170 Collateralised securities 213,9 R0180 Collective Investments Undertakings 737,1 R0190 Derivatives 6,5 R0200 Deposits other than cash equivalents 86,3 R0210 Other investments R0220 Assets held for index-linked and unit-linked contracts R0230 Loans and mortgages 183,1 R0240 Loans on policies			value
R0040 Deferred tax assets R0050 Pension benefit surplus R0060 Property, plant & equipment held for own use R0070 Investments (other than assets held for index-linked and unit-linked contracts) R0080 Property (other than for own use) R0090 Holdings in related undertakings, including participations R0100 Equities R0110 Equities - listed R0120 Equities - unlisted R0130 Bonds 1,600,20 R0140 Government Bonds 281,9 R0150 Corporate Bonds 1,104,31 R0160 Structured notes R0170 Collateralised securities 213,9 R0180 Collective Investments Undertakings 737,1 R0190 Derivatives 6,55 R0200 Deposits other than cash equivalents 86,31 R0210 Other investments R0220 Assets held for index-linked and unit-linked contracts R0230 Loans and mortgages 183,15 R0240 Loans on policies		Assets	C0010
R0050 Pension benefit surplus R0060 Property, plant & equipment held for own use R0070 Investments (other than assets held for index-linked and unit-linked contracts) R0080 Property (other than for own use) R0090 Holdings in related undertakings, including participations R0100 Equities R0110 Equities - listed R0120 Equities - unlisted R0130 Bonds 1,600,2 R0140 Government Bonds 281,9 R0150 Corporate Bonds 1,104,3 R0160 Structured notes R0170 Collateralised securities 213,9 R0180 Collective Investments Undertakings 7737,1 R0190 Derivatives 6,55 R0200 Deposits other than cash equivalents 86,31 R0210 Other investments R0220 Assets held for index-linked and unit-linked contracts R0230 Loans and mortgages 183,15 R0240 Loans on policies	R0030	Intangible assets	
R0060 Property, plant & equipment held for own use R0070 Investments (other than assets held for index-linked and unit-linked contracts) R0080 Property (other than for own use) R0090 Holdings in related undertakings, including participations R0110 Equities R0110 Equities - unlisted R0120 Equities - unlisted R0130 Bonds R0140 Government Bonds Corporate Bonds R0150 Corporate Bonds R0160 Structured notes R0170 Collateralised securities R0180 Collective Investments Undertakings R0180 Collective Investments Undertakings R0200 Deposits other than cash equivalents R0210 Other investments R0220 Assets held for index-linked and unit-linked contracts R0230 Loans and mortgages R0240 Loans on policies	R0040	Deferred tax assets	
R0070 Investments (other than assets held for index-linked and unit-linked contracts) R0080 Property (other than for own use) R0090 Holdings in related undertakings, including participations R0110 Equities R0110 Equities - listed R0120 Equities - unlisted R0130 Bonds 1,600,20 R0140 Government Bonds 281,9 R0150 Corporate Bonds 1,104,3 R0160 Structured notes R0170 Collateralised securities 213,9 R0180 Collective Investments Undertakings 737,1 R0190 Derivatives 6,5 R0200 Deposits other than cash equivalents 86,3 R0210 Other investments R0220 Assets held for index-linked and unit-linked contracts R0230 Loans and mortgages 183,1 R0240 Loans on policies	R0050	Pension benefit surplus	
R0080 Property (other than for own use) R0090 Holdings in related undertakings, including participations R0100 Equities R0110 Equities - listed R0120 Equities - unlisted R0130 Bonds 1,600,21 R0140 Government Bonds 281,9 R0150 Corporate Bonds 1,1104,31 R0160 Structured notes R0170 Collateralised securities 213,9 R0180 Collective Investments Undertakings 737,11 R0190 Derivatives 6,55 R0200 Deposits other than cash equivalents 6,55 R0210 Other investments R0220 Assets held for index-linked and unit-linked contracts R0230 Loans and mortgages 183,11 R0240 Loans on policies	R0060	Property, plant & equipment held for own use	493
R0090 Holdings in related undertakings, including participations R0100 Equities R0110 Equities - listed R0120 Equities - unlisted R0130 Bonds 1,600,2 R0140 Government Bonds 281,9 R0150 Corporate Bonds 1,104,3 R0160 Structured notes R0170 Collateralised securities 213,9 R0180 Collective Investments Undertakings 737,1 R0190 Derivatives 6,55 R0200 Deposits other than cash equivalents 66,30 R0210 Other investments R0220 Assets held for index-linked and unit-linked contracts R0230 Loans and mortgages 183,1 R0240 Loans on policies	R0070	Investments (other than assets held for index-linked and unit-linked contracts)	2,430,274
R0100 Equities R0110 Equities - listed R0120 Equities - unlisted R0130 Bonds 1,600,21 R0140 Government Bonds 281,9 R0150 Corporate Bonds 1,104,31 R0160 Structured notes R0170 Collateralised securities 213,9 R0180 Collective Investments Undertakings 737,11 R0190 Derivatives 6,55 R0200 Deposits other than cash equivalents 86,31 R0210 Other investments R0220 Assets held for index-linked and unit-linked contracts R0230 Loans and mortgages 183,11 R0240 Loans on policies	R0080	Property (other than for own use)	0
R0110 Equities - listed R0120 Equities - unlisted R0130 Bonds 1,600,2 R0140 Government Bonds 281,9 R0150 Corporate Bonds 1,104,3 R0160 Structured notes R0170 Collateralised securities 213,9 R0180 Collective Investments Undertakings 737,1 R0190 Derivatives 6,55 R0200 Deposits other than cash equivalents 86,3 R0210 Other investments R0220 Assets held for index-linked and unit-linked contracts R0230 Loans and mortgages 183,1 R0240 Loans on policies	R0090	Holdings in related undertakings, including participations	0
R0120 Equities - unlisted R0130 Bonds 1,600,20 R0140 Government Bonds 281,9 R0150 Corporate Bonds 1,104,3 R0160 Structured notes R0170 Collateralised securities 213,9 R0180 Collective Investments Undertakings 737,10 R0190 Derivatives 6,55 R0200 Deposits other than cash equivalents 86,30 R0210 Other investments R0220 Assets held for index-linked and unit-linked contracts R0230 Loans and mortgages 183,12 R0240 Loans on policies	R0100	Equities	0
R0130 Bonds R0140 Government Bonds R0150 Corporate Bonds R0160 Structured notes R0170 Collateralised securities R0180 Collective Investments Undertakings R0190 Derivatives R0200 Deposits other than cash equivalents R0210 Other investments R0220 Assets held for index-linked and unit-linked contracts R0230 Loans and mortgages R0240 Loans on policies	R0110	Equities - listed	
R0140 Government Bonds 281,9 R0150 Corporate Bonds 1,104,3 R0160 Structured notes R0170 Collateralised securities 213,9 R0180 Collective Investments Undertakings 737,1 R0190 Derivatives 6,5 R0200 Deposits other than cash equivalents 86,30 R0210 Other investments R0220 Assets held for index-linked and unit-linked contracts R0230 Loans and mortgages 183,1- R0240 Loans on policies	R0120	Equities - unlisted	
R0150 Corporate Bonds R0160 Structured notes R0170 Collateralised securities R0180 Collective Investments Undertakings R0190 Derivatives R0200 Deposits other than cash equivalents R0210 Other investments R0220 Assets held for index-linked and unit-linked contracts R0230 Loans and mortgages R0240 Loans on policies	R0130	Bonds	1,600,204
R0160 Structured notes R0170 Collateralised securities 213,9 R0180 Collective Investments Undertakings 737,1 R0190 Derivatives 6,5 R0200 Deposits other than cash equivalents 86,3 R0210 Other investments R0220 Assets held for index-linked and unit-linked contracts R0230 Loans and mortgages 183,1 R0240 Loans on policies	R0140	Government Bonds	281,917
R0170 Collateralised securities 213,9 R0180 Collective Investments Undertakings 737,18 R0190 Derivatives 6,5 R0200 Deposits other than cash equivalents 86,30 R0210 Other investments R0220 Assets held for index-linked and unit-linked contracts R0230 Loans and mortgages 183,14 R0240 Loans on policies	R0150	Corporate Bonds	1,104,356
R0180 Collective Investments Undertakings 737,18 R0190 Derivatives 6,55 R0200 Deposits other than cash equivalents 86,38 R0210 Other investments R0220 Assets held for index-linked and unit-linked contracts R0230 Loans and mortgages 183,18 R0240 Loans on policies	R0160	Structured notes	0
R0190 Derivatives R0200 Deposits other than cash equivalents R0210 Other investments R0220 Assets held for index-linked and unit-linked contracts R0230 Loans and mortgages R0240 Loans on policies	R0170	Collateralised securities	213,932
R0200 Deposits other than cash equivalents R0210 Other investments R0220 Assets held for index-linked and unit-linked contracts R0230 Loans and mortgages R0240 Loans on policies	R0180	Collective Investments Undertakings	737,186
R0210 Other investments R0220 Assets held for index-linked and unit-linked contracts R0230 Loans and mortgages R0240 Loans on policies	R0190	Derivatives	6,576
R0220 Assets held for index-linked and unit-linked contracts R0230 Loans and mortgages R0240 Loans on policies	R0200	Deposits other than cash equivalents	86,308
R0230 Loans and mortgages R0240 Loans on policies	R0210	Other investments	0
R0240 Loans on policies	R0220	Assets held for index-linked and unit-linked contracts	
	R0230	Loans and mortgages	183,148
R0250 Loans and mortgages to individuals	R0240	Loans on policies	0
	R0250	Loans and mortgages to individuals	
R0260 Other loans and mortgages 183,1-	R0260	Other loans and mortgages	183,148
R0270 Reinsurance recoverables from: 1,507,50	R0270	Reinsurance recoverables from:	1,507,588
R0280 Non-life and health similar to non-life 1,492,2	R0280	Non-life and health similar to non-life	1,492,297
R0290 Non-life excluding health 1,492,2	R0290	Non-life excluding health	1,492,297
R0300 Health similar to non-life	R0300	Health similar to non-life	0
R0310 Life and health similar to life, excluding index-linked and unit-linked 15,2	R0310	Life and health similar to life, excluding index-linked and unit-linked	15,290
R0320 Health similar to life	R0320	Health similar to life	0
R0330 Life excluding health and index-linked and unit-linked 15,2	R0330	Life excluding health and index-linked and unit-linked	15,290
R0340 Life index-linked and unit-linked	R0340	Life index-linked and unit-linked	0
R0350 Deposits to cedants	R0350	Deposits to cedants	0
R0360 Insurance and intermediaries receivables 28,7	R0360	Insurance and intermediaries receivables	28,721
R0370 Reinsurance receivables 15,3	R0370	Reinsurance receivables	15,356
R0380 Receivables (trade, not insurance)	R0380	Receivables (trade, not insurance)	14,680
R0390 Own shares (held directly)	R0390	Own shares (held directly)	
R0400 Amounts due in respect of own fund items or initial fund called up but not yet paid in	R0400	Amounts due in respect of own fund items or initial fund called up but not yet paid in	0
R0410 Cash and cash equivalents 36,0	R0410	Cash and cash equivalents	36,071
R0420 Any other assets, not elsewhere shown	R0420	Any other assets, not elsewhere shown	0
R0500 Total assets 4,216,3	R0500	Total assets	4,216,331

Solvency II

S.02.01.02

Balance sheet

		Solvency II value
	Liabilities	C0010
R0510	Technical provisions - non-life	2,529,467
R0520	Technical provisions - non-life (excluding health)	2,529,467
R0530	TP calculated as a whole	0
R0540	Best Estimate	2,475,502
R0550	Risk margin	53,965
R0560	Technical provisions - health (similar to non-life)	0
R0570	TP calculated as a whole	0
R0580	Best Estimate	0
R0590	Risk margin	0
R0600	Technical provisions - life (excluding index-linked and unit-linked)	30,876
R0610	Technical provisions - health (similar to life)	0
R0620	TP calculated as a whole	0
R0630	Best Estimate	0
R0640	Risk margin	0
R0650	Technical provisions - life (excluding health and index-linked and unit-linked)	30,876
R0660	TP calculated as a whole	0
R0670	Best Estimate	30,217
R0680	Risk margin	659
R0690	Technical provisions - index-linked and unit-linked	0
R0700	TP calculated as a whole	0
R0710	Best Estimate	0
R0720	Risk margin	0
R0740	Contingent liabilities	0
R0750	Provisions other than technical provisions	
R0760	Pension benefit obligations	
R0770	Deposits from reinsurers	1,052,007
R0780	Deferred tax liabilities	8,926
R0790	Derivatives	2,540
R0800	Debts owed to credit institutions	
R0810	Financial liabilities other than debts owed to credit institutions	
R0820	Insurance & intermediaries payables	13,829
R0830	Reinsurance payables	0
R0840	Payables (trade, not insurance)	106,458
R0850	Subordinated liabilities	0
R0860	Subordinated liabilities not in BOF	
R0870	Subordinated liabilities in BOF	0
R0880	Any other liabilities, not elsewhere shown	
R0900	Total liabilities	3,744,103
R1000	Excess of assets over liabilities	472,228

S.05.01.02 Premiums, claims and expenses by line of business

Non-life

		Line of Business for: non-life insurance and reinsurance obligations (direct business and accepted proportional reinsurance)									Line of business for: accepted non-proportional reinsurance							
		Medical expense insurance	Income protection insurance	Workers' compensation insurance	Motor vehicle liability insurance	Other motor insurance	Marine, aviation and transport insurance	Fire and other damage to property insurance	General liability insurance	Credit and suretyship insurance	Legal expenses insurance	Assistance	Misc. financial loss	Health	Casualty	Marine, aviation and transport	Property	Total
		C0010	C0020	C0030	C0040	C0050	C0060	C0070	C0080	C0090	C0100	C0110	C0120	C0130	C0140	C0150	C0160	C0200
	miums written																	
	ss - Direct Business				1,122,741	533,524		221,507	1,956			26,156	85,968					1,991,852
	ss - Proportional reinsurance accepted				47,196	30,273												77,469
	ss - Non-proportional reinsurance accepted																	0
	nsurers' share				881,859	419,103		162,722	1,437			0						1,464,810
R0200 Net					288,078	144,693		58,785	519			26,156	86,280					604,511
	miums earned		T	T	1 07/ /50	407.050		205 244	1 010			27.257	75.242					4 074 407
	ss - Direct Business ss - Proportional reinsurance accepted				1,076,650	487,850		205,214	1,812			27,357	75,243					1,874,127
	ss - Proportional reinsurance accepted ss - Non-proportional reinsurance accepted				47,150	30,243												77,394
	nsurers' share				832,142	377,111		150,122	1,326			0	-58					1,360,642
R0300 Net					291,659	140,982		55,092	487			27,357						590,878
	ims incurred				291,039	140,962		55,092	407			27,337	75,302					390,676
	ss - Direct Business				725,174	397,829		168,735	1,490			13,575	35,191					1,341,994
	ss - Proportional reinsurance accepted				41,202	26,428		100,733	1,470			13,373	33,171					67,630
	ss - Non-proportional reinsurance accepted				41,202	20,420												07,030
	nsurers' share				692,944	380,147		119,010	1,051			0	75					1,193,227
R0400 Net					73,432	44,110		49,725	439			13,575						216,397
Cha	anges in other technical provisions				.,.,	, ,		., .,					,					
R0410 Gros	ss - Direct Business				0	0		0	0			0	0					0
R0420 Gros	ss - Proportional reinsurance accepted																	0
R0430 Gros	ss - Non-proportional reinsurance accepted																	0
R0440 Rein	nsurers' share				0	0		0	0			0	0					0
R0500 Net					0	0		0	0			0	0					0
R0550 Exp	enses incurred				109,336	54,713		19,723	174			0	14,530					198,476
•	er expenses					, ,							,					
R1300 Tota	•																	198,476
	•																	

S.05.01.02

Premiums, claims and expenses by line of business

Life

Premiums written

Premiums earned

Claims incurred

Changes in other technical provisions

R1410 Gross

R1500 Net

R1510 Gross

R1600 Net

R1610 Gross

R1700 Net

R1710 Gross

R1800 Net

R1420 Reinsurers' share

R1520 Reinsurers' share

R1620 Reinsurers' share

R1720 Reinsurers' share

R1900 Expenses incurred R2500 Other expenses R2600 Total expenses

	ce obligations	Life reinsuran		obligations	life insurance	e of Business for:	Line	
Total	Life reinsurance	Health reinsurance	Annuities stemming from non-life insurance contracts and relating to insurance obligations other than health insurance obligations	Annuities stemming from non-life insurance contracts and relating to health insurance obligations	Other life insurance	Index-linked and unit-linked insurance	Insurance with profit participation	Health insurance
C0300	C0280	C0270	C0260	C0250	C0240	C0230	C0220	C0210
	0		0					
	0		0					
12			12,417					
			712					
11	0		11,706					
	0		0					
			455					

S.05.02.01

Premiums, claims and expenses by country

Non-life

		C0010	C0020	C0030	C0040	C0050	C0060	C0070
		Home Country	Top 5 countries (by	amount of gross pr	emiums written) -	Top 5 countries (b premiums writ obliga	ten) - non-life	Total Top 5 and
R0010			US	IT	ES	FR		nome country
		C0080	C0090	C0100	C0110	C0120	C0130	C0140
	Premiums written							
R0110	Gross - Direct Business	1,991,852						1,991,852
R0120	Gross - Proportional reinsurance accepted		77,469					77,469
R0130	Gross - Non-proportional reinsurance accepted							0
R0140	Reinsurers' share	1,464,353	457					1,464,810
R0200	Net	527,499	77,012	0	0	0		604,511
	Premiums earned							
R0210	Gross - Direct Business	1,874,127						1,874,127
R0220	Gross - Proportional reinsurance accepted		77,394					77,394
R0230	Gross - Non-proportional reinsurance accepted							0
R0240	Reinsurers' share	1,360,185	457					1,360,642
R0300	Net	513,941	76,937	0	0	0		590,878
	Claims incurred							
R0310	Gross - Direct Business	1,341,994						1,341,994
R0320	Gross - Proportional reinsurance accepted		67,630					67,630
R0330	Gross - Non-proportional reinsurance accepted							0
R0340	Reinsurers' share	1,193,939	0					1,193,939
R0400	Net	148,055	67,630	0	0	0		215,685
	Changes in other technical provisions							
R0410	Gross - Direct Business							0
R0420	Gross - Proportional reinsurance accepted							0
R0430	Gross - Non-proportional reinsurance accepted							0
R0440	Reinsurers' share							0
R0500	Net	0	0	0	0	0		0
R0550	Expenses incurred	171,253	27,223					198,476
R1200	Other expenses							
R1300	Total expenses							198,476

S.05.02.01
Premiums, claims and expenses by country

Life

		C0150	C0160	C0170	C0180	C0190	C0200	C0210
			Top 5 countries (by a	amount of gross prem	iums written) - life	Top 5 countries (b	y amount of gross	
		Hama Country		obligations		premiums written) - life obligations	Total Top 5 and
R1400		Home Country	US	IT	ES	FR		home country
1(1400			03	"	E3	FK		
		C0220	C0230	C0240	C0250	C0260	C0270	C0280
	Premiums written							
R1410	Gross							0
R1420	Reinsurers' share							0
R1500	Net	0	0	0	0	0		0
	Premiums earned							
R1510	Gross							0
R1520	Reinsurers' share							0
R1600	Net	0	0	0	0	0		0
	Claims incurred							
R1610	Gross	12,417						12,417
R1620	Reinsurers' share	712						712
R1700	Net	11,706	0	0	0	0		11,706
	Changes in other technical provisions							
R1710	Gross							0
R1720	Reinsurers' share							0
R1800	Net	0	0	0	0	0		0
R1900	Expenses incurred	455						455
R2500	Other expenses							
R2600	Total expenses							455

S.12.01.02 Life and Health SLT Technical Provisions

		Index-linked	I and unit-linke	d insurance	O	ther life insuran	ce	Annuities stemming from			Health ins	urance (direc	t business)	Annuities		
	Insurance with profit participation		Contracts without options and guarantees	Contracts with options or guarantees		Contracts without options and guarantees	Contracts with options or guarantees	non-life insurance contracts and relating to insurance obligation other than health insurance obligations	Accepted reinsurance	Total (Life other than health insurance, including Unit-Linked)		Contracts without options and guarantees	Contracts with options or guarantees	stemming from non-life insurance contracts and relating to health insurance obligations	Health reinsurance (reinsurance accepted)	Total (Health similar to life insurance)
_	C0020	C0030	C0040	C0050	C0060	C0070	C0080	C0090	C0100	C0150	C0160	C0170	C0180	C0190	C0200	C0210
R0010 Technical provisions calculated as a whole										0						
Total Recoverables from reinsurance/SPV and Finite Re after the adjustment for expected losses due to counterparty default associated to TP calculated as a whole										0						
Technical provisions calculated as a sum of BE and RM Best estimate																
R0030 Gross Best Estimate								30,217		30,217						
Total Recoverables from reinsurance/SPV and Finite Re after R0080 the adjustment for expected losses due to counterparty default								15,290		15,290						
R0090 Best estimate minus recoverables from reinsurance/SPV and Finite Re								14,927		14,927						
R0100 Risk margin								659		659						
Amount of the transitional on Technical Provisions				,									,			
R0110 Technical Provisions calculated as a whole]				0						
R0120 Best estimate										0						
R0130 Risk margin				ĺ						0						
R0200 Technical provisions - total				Ī		ĺ		30,876		30,876						
						a.										

Non-Life Technical Provisions

					Direct busi	iness and accept	ed proportional re	insurance					Accepted non-proportional reinsurance				
	Medical expense insurance	Income protection insurance	Workers' compensation insurance	Motor vehicle liability insurance	Other motor insurance	Marine, aviation and transport insurance	Fire and other damage to property insurance	General liability insurance	Credit and suretyship insurance	Legal expenses insurance	Assistance	Miscellaneous financial loss	Non- proportional health reinsurance	Non- proportional casualty reinsurance	Non- proportional marine, aviation and transport reinsurance	Non- proportional property reinsurance	Total Non-Life obligation
	C0020	C0030	C0040	C0050	C0060	C0070	C0080	C0090	C0100	C0110	C0120	C0130	C0140	C0150	C0160	C0170	C0180
R0010 Technical provisions calculated as a whole				0	0	(0	0	C	0	С	0					0
Total Recoverables from reinsurance/SPV and Finite Re aft adjustment for expected losses due to counterparty defaul associated to TP calculated as a whole																	0
Technical provisions calculated as a sum of BE and RM																	
Best estimate																	
Premium provisions R0060 Gross			1	262,464	135,580		69,971	618		ul ol	-646	8,957		I		I	476,944
Total recoverable from reinsurance/SPV and	- init o			202,404	133,360		09,971	010		0	-040	0,937					470,944
R0140 Re after the adjustment for expected losses of counterparty default				216,947	104,095		50,226	1,479			C	0					372,747
R0150 Net Best Estimate of Premium Provisions				45,517	31,485	(19,745	-861	C	0	-646	8,957					104,197
Claims provisions																	
R0160 Gross				1,852,946	-8,030		134,336	9,172	C	0	6	10,128					1,998,558
Total recoverable from reinsurance/SPV and R0240 Re after the adjustment for expected losses counterparty default				1,010,842	11,093		92,097	5,518			C	0					1,119,550
R0250 Net Best Estimate of Claims Provisions				842,104	-19,122	(42,239	3,654	C	0	6	10,128					879,008
R0260 Total best estimate - gross		 	1	2,115,410			204,306	9,790	0	1 0	-640			I		I	2,475,502
R0270 Total best estimate - gross R0270 Total best estimate - net		-		887,621	-		-	2,794		_	-640						983,205
							1			-1							
R0280 Risk margin				48,655	678	(3,398	153	C	0	35	1,046					53,965
Amount of the transitional on Technical Provisions																	
R0290 Technical Provisions calculated as a whole				0	0		0	0			C	0					0
R0300 Best estimate				0	0		0	0			C	0					0
R0310 Risk margin				0	0		0	0			C	0					0
R0320 Technical provisions - total				2,164,065	128,228	(207,704	9,944	C	0	-605	20,131					2,529,467
Recoverable from reinsurance contract/SPV and R0330 Finite Re after the adjustment for expected losses due to counterparty default - total	,			1,227,790	115,188	(142,323	6,997	C	0	C	0					1,492,297
R0340 Technical provisions minus recoverables from reinsurance/SPV and Finite Re - total				936,276	13,040	(65,381	2,947	C	0	-605	20,131					1,037,170

S.19.01.21 Non-Life insurance claims

Total Non-life business

Z0020

Accident year / underwriting year Underwriting Year

	Gross Claims	Paid (non-cun	nulative)											
	(absolute am	ount)	,											
		C0010	C0020	C0030	C0040	C0050	C0060	C0070	C0080	C0090	C0100	C0110	C0170	C0180
	Year	C0010	C0020	C0030	C0040	Developm		C0070	C0000	C0070	C0100	COTTO	In Current	Sum of years
	i eai	0	1	2	3	4	5	6	7	8	9	10 & +	year	(cumulative)
R0100	Prior											2,320	2,320	2,320
R0160	2013	100,365	186,742	59,438	39,789	21,714	20,197	19,275	9,530	4,867	1,356		1,356	463,271
R0170	2014	111,345	206,864	68,977	37,259	43,279	22,472	22,692	13,326	4,095			4,095	530,310
R0180	2015	117,107	233,854	60,760	34,639	32,819	27,152	16,492	11,579				11,579	534,401
R0190	2016	148,753	263,695	60,484	39,717	34,916	36,830	11,562					11,562	595,957
R0200	2017	182,316	383,423	86,098	54,450	43,323	31,618						31,618	781,227
R0210	2018	236,889	433,180	86,365	56,159	46,195							46,195	858,787
R0220	2019	255,751	379,344	73,374	51,484								51,484	759,954
R0230	2020	201,723	382,326	86,838									86,838	670,887
R0240	2021	259,876	522,098										522,098	781,974
R0250	2022	349,934											349,934	349,934
R0260												Total	1,119,080	6,329,021

	Gross Undisc	ounted Best E	stimate Clain	ns Provisions									
	(absolute am	ount)											
													C0360
		C0200	C0210	C0220	C0230	C0240	C0250	C0260	C0270	C0280	C0290	C0300	Year end
	Year					Developm	nent year						(discounted
		0	1	2	3	4	5	6	7	8	9	10 & +	data)
R0100	Prior											42,342	37,769
R0160	2013	3,009	2,406	1,988	1,682	131,608	91,476	59,045	41,582	19,781	17,935		15,841
R0170	2014	1,773	1,826	3,626	213,375	127,002	93,650	55,198	29,754	15,836			13,807
R0180	2015	2,071	10,539	254,757	191,243	120,499	75,524	47,506	22,297				19,222
R0190	2016	11,591	388,122	288,174	191,959	142,872	84,807	43,927					34,849
R0200	2017	369,307	571,158	342,904	241,207	166,421	114,575						91,122
R0210	2018	469,716	529,990	374,044	275,233	175,202							138,285
R0220	2019	459,571	455,745	323,998	259,963								213,618
R0230	2020	397,345	464,949	342,707									292,374
R0240	2021	483,472	624,621										544,707
R0250	2022	627,425											578,280
R0260												Total	1,979,874

S.22.01.21 Impact of long term guarantees measures and transitionals

R0010	Technical provisions
R0020	Basic own funds
R0050	Eligible own funds to meet Solvency Capital Requirement
R0090	Solvency Capital Requirement
R0100	Eligible own funds to meet Minimum Capital Requirement
R0110	Minimum Capital Requirement

Amount with Long Term Guarantee measures and transitionals	Impact of transitional on technical provisions	Impact of transitional on interest rate	Impact of volatility adjustment set to zero	Impact of matching adjustment set to zero
C0010	C0030	C0050	C0070	C0090
2,560,343	0	0	22,533	0
472,228	0	0	-16,984	0
532,228	0	0	-16,984	0
398,728	0	0	254	0
472,228	0	0	-16,984	0
141,510	0	0	0	0

S.23.01.01

Own Funds

R0790 Total Expected profits included in future premiums (EPIFP)

	Basic own funds before deduction for participations in other financial sector as foreseen in article 68 of Delegated Regulation 2015/35
R0010	Ordinary share capital (gross of own shares)
R0030	Share premium account related to ordinary share capital
R0040	Initial funds, members' contributions or the equivalent basic own-fund item for mutual and mutual-type undertakings
R0050	Subordinated mutual member accounts
R0070	Surplus funds
	Preference shares
	Share premium account related to preference shares
	Reconciliation reserve
	Subordinated liabilities An amount equal to the value of net deferred tax assets
	Other own fund items approved by the supervisory authority as basic own funds not specified above
	Own funds from the financial statements that should not be represented by the reconciliation reserve and do not meet the criteria to be classified as Solvency II own funds
	Deductions for participations in financial and credit institutions
	Total basic own funds after deductions
10270	
BU3UU	Ancillary own funds Unpaid and uncalled ordinary share capital callable on demand
	Unpaid and uncalled initial funds, members' contributions or the equivalent basic own fund item for mutual and mutual - type undertakings, callable on demand
	Unpaid and uncalled preference shares callable on demand
	A legally binding commitment to subscribe and pay for subordinated liabilities on demand
R0340	Letters of credit and guarantees under Article 96(2) of the Directive 2009/138/EC
R0350	Letters of credit and guarantees other than under Article 96(2) of the Directive 2009/138/EC
R0360	Supplementary members calls under first subparagraph of Article 96(3) of the Directive 2009/138/EC
	Supplementary members calls - other than under first subparagraph of Article 96(3) of the Directive 2009/138/EC
	Other ancillary own funds
R0400	Total ancillary own funds
	Available and eligible own funds
	Total available own funds to meet the SCR Total available own funds to meet the MCR
	Total eligible own funds to meet the SCR
	Total eligible own funds to meet the MCR
R0580	
R0600	
	Ratio of Eligible own funds to SCR
R0640	Ratio of Eligible own funds to MCR
	Reconcilliation reserve
R0700	Excess of assets over liabilities
	Own shares (held directly and indirectly)
	Foreseeable dividends, distributions and charges
	Other basic own fund items
	Adjustment for restricted own fund items in respect of matching adjustment portfolios and ring fenced funds Reconciliation reserve
	Expected profits
R0770	Expected profits included in future premiums (EPIFP) - Life business
	Expected profits included in future premiums (EPIFP) - Non- life business
20700	

Total	Tier 1 unrestricted	Tier 1 restricted	Tier 2	Tier 3
C0010	C0020	C0030	C0040	C0050
98	98		0	
44,904	44,904		0	
0	0		0	
0		0	0	0
0	0			
0		0	0	0
0		0	0	0
427,226	427,226			
0		0	0	0
0				0
0	0	0	0	0
0				
0				
472,228	472,228	0	0	0

0		
0		
0		
0		
0		
0		
0		
0		
60,000	60,000 60,000	
60,000	60,000	0

532,228	472,228	0	60,000	0
472,228	472,228	0	0	
532,228	472,228	0	60,000	0
472,228	472,228	0	0	

398,72
141,51
133.489
333.719

C0060

472,228
0
0
45,002
0
427,226

61,678
61,678

Solvency Capital Requirement - for undertakings on Standard Formula

Market risk 124,330			Gross solvency capital requirement	USP	Simplifications
Counterparty default risk Counterparty Counterpa			C0110	C0090	C0120
Life underwriting risk 1,667	R0010	Market risk	124,530		
Mealth underwriting risk 0	R0020	Counterparty default risk	22,080		
Non-life underwriting risk No	R0030	Life underwriting risk	1,667		
R0000 Diversification	R0040	Health underwriting risk	0		
Intangible asset risk Colling Sarie Solvency Capital Requirement Sarie Solvency Capital Requirement Sarie Solvency Capital Requirement Colling Solvency Capital Requirement Solvency Capital Requi	R0050	Non-life underwriting risk	266,584		
R0070 Intangible asset risk R0100 Basic Solvency Capital Requirement Calculation of Solvency Capital Requirement C10100 R0130 Operational risk Loss-absorbing capacity of technical provisions R0140 Loss-absorbing capacity of deferred taxes C30100 Capital requirement for business operated in accordance with Art. 4 of Directive 2003/41/EC Solvency Capital Requirement excluding capital add-on R0210 Solvency Capital Requirement excluding capital add-on R0210 Solvency Capital Requirement excluding capital add-on R0210 Capital add-ons aiready set Solvency Capital requirement excluding capital add-on R0210 Solvency Capital Requirement excluding capital add-on R0210 Solvency Capital Requirement excluding capital add-on R0210 Capital add-ons aiready set Solvency Capital requirement or duration-based equity risk sub-module R0410 Total amount of Notional Solvency Capital Requirements for remaining part R0410 Total amount of Notional Solvency Capital Requirements for remaining part R0410 Total amount of Notional Solvency Capital Requirements for matching adjustment portfolios R0410 Total amount of Notional Solvency Capital Requirements for matching adjustment portfolios R0410 Total amount of Notional Solvency Capital Requirements for matching adjustment portfolios R0410 Total amount of Notional Solvency Capital Requirements for matching adjustment portfolios R0410 Total amount of Notional Solvency Capital Requirements for matching adjustment portfolios R0410 Total amount of Notional Solvency Capital Requirements for matching adjustment portfolios R0410 Total amount of Notional Solvency Capital Requirements for matching adjustment portfolios R0410 Total amount of Notional Solvency Capital Requirements for matching adjustment portfolios R0410 Total amount of Notional Solvency Capital Requirements for matching adjustment portfolios R0410 Total amount of Notional Solvency Capital Requirements for matching adjustment portfolios R0410 Total amount of Notional Solvency Capital Requirements for matching	R0060	Diversification	-81,624		
R0100 Basic Solvency Capital Requirement Calculation of Solvency Capital Requirement Calculation of Solvency Capital Requirement Co100 For health underwriting risk: 1 hicrose in the amount of amulty benefits 9 - None For health underwriting risk: 1 hicrose in the amount of amulty benefits 9 - None For health underwriting risk: 1 hicrose in the amount of amulty benefits 9 - None For health underwriting risk: 1 hicrose in the amount of amulty benefits 9 - None For health underwriting risk: 1 hicrose in the amount of amulty benefits 9 - None For health underwriting risk: 1 hicrose in the amount of not MSI. Thealth penderation for NSI. Thealth gross premium risk 1 - Standard deviation for NSI. Thealth gross premium risk 1 - Adjustment factor for non-proportional reminance 2 - Solvency Capital Requirement excluding capital add-on 398,728 Solvency Capital requirement Other information on SCR Capital add-ons already set Capital requirement for duration-based equity risk sub-module Cotal amount of Notional Solvency Capital Requirements for remaining part 0 - Standard deviation for non-fire underwriting risk: 4 - Adjustment factor for non-proportional reminance 5 - Standard deviation for non-fire underwriting risk: 6 - Apital requirement for duration-based equity risk sub-module Capital and-ons SCR Capital requirement for duration-based equity risk sub-module Capital amount of Notional Solvency Capital Requirements for remaining part 0 - Standard deviation for non-fire underwriting risk: 4 - Adjustment factor for non-proportional reminance 5 - Standard deviation for non-fire underwriting risk: 6 - Standard deviation for non-fire underwriting risk: 7 - None 7 - Standard deviation or NSI. Thealth gross permit and solvency Capital Requirements for ring fenced funds 0 - None 1 - Standard deviation or NSI. Thealth gross permit and solvency Capital Requirements for ring fenced funds 0 - Standard deviation for non-fire underwriting risk: 4 - Adjustment factor for non-fire underwriting risk: 5 - Standard deviation				USP Key	
Sacious Saci	R0070	Intangible asset risk	0	For life underw	riting risk;
Calculation of Solvency Capital Requirement Calculation of Solvency Capital Requirement Colou Corporational risk Capital Coss-absorbing capacity of technical provisions R0150 Loss-absorbing capacity of deferred taxes Capital requirement for business operated in accordance with Art. 4 of Directive 2003/41/EC Capital add-ons already set Colour Information on SCR Copital arequirement for duration-based equity risk sub-module Capital arequirement for duration-based equity risk sub-module Capital amount of Notional Solvency Capital Requirements for remaining part Capital amount of Notional Solvency Capital Requirements for remaining part Capital amount of Notional Solvency Capital Requirements for remaining part Capital amount of Notional Solvency Capital Requirements for matching adjustment portfolios R0400 Diversification effects due to RFF nSCR aggregation for article 304 Approach to tax rate Calculation of loss absorbing capacity of deferred taxes Calculation of loss absorbing capacity of deferred taxes Calculation of loss absorbing capacity of deferred taxes Calculation of loss absorbing capacity of deferred tax liabilities Calculation of Justified by reversion of deferred tax liabilities Calculation of Justified by reversion of deferred tax liabilities Calculation of Justified by carry back, current vear Calculation of Justified by carry back, current vear CAC DT Justified by carry back, current vear CAC DT Justified by carry back, future years Calculation of Justified by carry back, current vear CAC DT Justified by carry back, current vear CAC DT Justified by carry back, current vear					ne amount of annuity
Lalculation of Solvency Capital Requirement Control Con	R0100	Basic Solvency Capital Requirement	333,237		
Lalculation of Solvency Capital Requirement Control Con				For health under	orwriting risk:
R0140 Loss-absorbing capacity of technical provisions R0150 Loss-absorbing capacity of deferred taxes R0160 Capital requirement for business operated in accordance with Art. 4 of Directive 2003/41/EC R0200 Solvency Capital Requirement excluding capital add-on R0200 Solvency capital Requirement Other information on SCR R0400 Capital and-ons already set Capital amount of Notional Solvency Capital Requirements for remaining part Other information on SCR R0401 Total amount of Notional Solvency Capital Requirements for remaining part Obversification effects due to RFF nSCR aggregation for article 304 Approach to tax rate Approach to tax rate Calculation of loss absorbing capacity of deferred taxes Calculation of loss absorbing capacity of deferred tax liabilities LAC DT justified by reversion of deferred tax liabilities LAC DT justified by carry back, current year R0600 LAC DT justified by carry back, current year R0610 LAC DT justified by carry back, current year R0610 LAC DT justified by carry back, current year R0610 LAC DT justified by carry back, current year R0610 LAC DT justified by carry back, current year R0610 LAC DT justified by carry back, current year R0610 LAC DT justified by carry back, current year R0610 LAC DT justified by carry back, current year		Calculation of Solvency Capital Requirement	C0100	1 - Increase in th	
R0150 Loss-absorbing capacity of technical provisions R0150 Loss-absorbing capacity of deferred taxes R0160 Capital requirement for business operated in accordance with Art. 4 of Directive 2003/41/EC R0210 Capital Requirement excluding capital add-on R0210 Capital Requirement excluding capital add-on R0210 Capital add-ons already set R0210 Capital requirement for duration-based equity risk sub-module R0410 Total amount of Notional Solvency Capital Requirements for remaining part R0400 Total amount of Notional Solvency Capital Requirements for ring fenced funds R0410 Total amount of Notional Solvency Capital Requirements for matching adjustment portfolios R0410 Diversification effects due to RFF nSCR aggregation for article 304 R0410 Total amount of Notional Solvency Capital Requirements for matching adjustment portfolios R0410 Total amount of Notional Solvency Capital Requirements for matching adjustment portfolios R0410 Total amount of Notional Solvency Capital Requirements for matching adjustment portfolios R0410 Total amount of Notional Solvency Capital Requirements for matching adjustment portfolios R0410 Total amount of Notional Solvency Capital Requirements for matching adjustment portfolios R0410 Total amount of Notional Solvency Capital Requirements for matching adjustment portfolios R0410 Total amount of Notional Solvency Capital Requirements for matching adjustment portfolios R0410 Total amount of Notional Solvency Capital Requirements for matching adjustment portfolios R0410 Total amount of Notional Solvency Capital Requirements for matching adjustment portfolios R0410 Total amount of Notional Solvency Capital Requirements for matching adjustment portfolios R0420 Total amount of Notional Solvency Capital Requirements R0420 Total amount of Notional Solvency Capital Requirements R0430 Total amount of Notional Solvency Capital Requirements R0440 Divi	R0130	Operational risk	74,401		riation for NSLT health
R0160 Capital requirement for business operated in accordance with Art. 4 of Directive 2003/41/EC R0200 Solvency Capital Requirement excluding capital add-on R0210 Capital add-ons already set Solvency capital requirement Other information on SCR R0400 Capital requirement for duration-based equity risk sub-module R0410 Total amount of Notional Solvency Capital Requirements for remaining part R0410 Total amount of Notional Solvency Capital Requirements for ring fenced funds R0410 Total amount of Notional Solvency Capital Requirements for matching adjustment portfolios R0410 Diversification effects due to RFF nSCR aggregation for article 304 Approach to tax rate Calculation of loss absorbing capacity of deferred taxes Calculation of loss absorbing capacity of deferred tax liabilities R0400 LAC DT justified by reversion of deferred tax liabilities LAC DT justified by carry back, current year R0600 LAC DT justified by carry back, current year R0610 LAC DT justified by carry back, future years Approach to LAC DT justified by carry back, future years Approach based on average tax rate Approach to LAC DT justified by carry back, future years Approach to LAC DT justified by carry back, future years	R0140			premium ris	k
R0200 Solvency Capital Requirement for business operated in accordance with Art. 4 of Directive 2003/41/EC R0210 Solvency Capital Requirement excluding capital add-on R0210 Capital add-ons already set R0210 Solvency capital requirement Other information on SCR R0400 Capital requirement for duration-based equity risk sub-module R0410 Total amount of Notional Solvency Capital Requirements for remaining part R0401 Total amount of Notional Solvency Capital Requirements for ring fenced funds R0410 Total amount of Notional Solvency Capital Requirements for matching adjustment portfolios R0410 Diversification effects due to RFF nSCR aggregation for article 304 Approach to tax rate Calculation of loss absorbing capacity of deferred taxes Calculation of loss absorbing capacity of deferred taxes Calculation of loss absorbing capacity of deferred tax liabilities R0400 LAC DT justified by reversion of deferred tax liabilities R0400 LAC DT justified by carry back, current year R0400 LAC DT justified by carry back, current year R0400 LAC DT justified by carry back, future years A proach to tax ry part of the part	R0150	Loss-absorbing capacity of deferred taxes	-8,910		
Solvency capital requirement	R0160	Capital requirement for business operated in accordance with Art. 4 of Directive 2003/41/EC	0	4 - Adjustment f	
Solvency capital requirement Other information on SCR R0400 Capital requirement for duration-based equity risk sub-module R0410 Total amount of Notional Solvency Capital Requirements for remaining part R0410 Total amount of Notional Solvency Capital Requirements for ring fenced funds R0410 Total amount of Notional Solvency Capital Requirements for matching adjustment portfolios R0410 Diversification effects due to RFF nSCR aggregation for article 304 Approach to tax rate Calculation of loss absorbing capacity of deferred taxes Calculation of loss absorbing capacity of deferred tax liabilities R0640 LAC DT R0650 LAC DT justified by reference to probable future taxable economic profit R0670 LAC DT justified by carry back, current year R0680 LAC DT justified by carry back, current year R0680 LAC DT justified by carry back, future years Other information on SCR For non-life reinsurance 6 - Standard deviation for non-life pross premium risk 7 - Standard deviation for non-life gross premium risk 8 - Standard deviation for non-life gross premium risk 8 - Standard deviation for non-life gross premium risk 8 - Standard deviation for non-life gross premium risk 8 - Standard deviation for non-life gross premium risk 8 - Standard deviation for non-life gross premium risk 8 - Standard deviation for non-life gross premium risk 8 - Standard deviation for non-life gross premium risk 8 - Standard deviation for non-life gross premium risk 8 - Standard deviation for non-life gross premium risk 8 - Standard deviation for non-life gross premium risk 8 - Standard deviation for non-life gross premium risk 8 - Standard deviation for non-life gross premium risk 8 - Standard deviation for non-life gross premium risk 8 - Standard deviation for non-life gross premium risk 8 - Standard deviation for non-life gross premium risk 8 - Standard deviation for non-life gross premium risk 8 - Standard deviation for non-life gross premium risk 8 - Standard deviation for non-life gross premium risk 9 - None C010	R0200		398,728		riation for NSLT health
Other information on SCR R0400 Capital requirement for duration-based equity risk sub-module R0410 Total amount of Notional Solvency Capital Requirements for remaining part R0420 Total amount of Notional Solvency Capital Requirements for ring fenced funds R0430 Total amount of Notional Solvency Capital Requirements for matching adjustment portfolios R0440 Diversification effects due to RFF nSCR aggregation for article 304 Approach to tax rate Calculation of loss absorbing capacity of deferred taxes Calculation of loss absorbing capacity of deferred tax liabilities R0650 LAC DT R0650 LAC DT justified by reference to probable future taxable economic profit R0660 LAC DT justified by carry back, current year R0680 LAC DT justified by carry back, current year R0680 LAC DT justified by carry back, future years Por non-life underwriting risk: 4 - Adjustment factor for non-proportional refensions— 9 - Standard deviation for non-life pross premium risk 1 - Adjustment factor for non-life pross premium risk 1 - Adjustment factor for non-life pross premium risk 1 - Adjustment factor for non-life pross premium risk 1 - Adjustment factor for non-life pross premium risk 1 - Adjustment factor for non-life pross premium risk 2 - Standard deviation for non-life pross premium risk 3 - Standard deviation for non-life pross premium risk 4 - Adjustment factor for non-life pross premium risk 4 - Adjustment factor for non-life pross premium risk 4 - Adjustment factor for non-life pross premium risk 4 - Adjustment factor for non-life pross premium risk 4 - Adjustment factor for non-life pross premium risk 5 - Standard deviation for non-life promium risk 5 - Standard deviation for non-life promium risk 8 - Standard deviation for non-life promium risk 9 - None LAC DT 4 - Adjustment factor for non-life promium risk 1 - Adjustment factor for non-life promium ri					
Capital requirement for duration-based equity risk sub-module R0410 Total amount of Notional Solvency Capital Requirements for remaining part R0420 Total amount of Notional Solvency Capital Requirements for ring fenced funds R0430 Total amount of Notional Solvency Capital Requirements for matching adjustment portfolios R0440 Diversification effects due to RFF nSCR aggregation for article 304 Approach to tax rate Calculation of loss absorbing capacity of deferred taxes Calculation of loss absorbing capacity of deferred taxes R0460 LAC DT R0650 LAC DT justified by reversion of deferred taxable economic profit R0670 LAC DT justified by carry back, current year R0680 LAC DT justified by carry back, future years Approach to tax ry back in the factor for non-proportional relation on-life prosming risk premium risk premi	R0220	Solvency capital requirement	398,728	9 - None	
R0400 Capital requirement for duration-based equity risk sub-module R0410 Total amount of Notional Solvency Capital Requirements for remaining part R0420 Total amount of Notional Solvency Capital Requirements for ring fenced funds R0430 Total amount of Notional Solvency Capital Requirements for matching adjustment portfolios R0440 Diversification effects due to RFF nSCR aggregation for article 304 Approach to tax rate Calculation of loss absorbing capacity of deferred taxes Calculation of loss absorbing capacity of deferred tax liabilities R0640 LAC DT R0650 LAC DT justified by reference to probable future taxable economic profit R0660 LAC DT justified by carry back, current year R0680 LAC DT justified by carry back, future years Calculation of Justified by carry back, future years Capital requirement for non-life premium risk Calculation of Notional Solvency Capital Requirements for remaining part O Standard deviation for non-life premium risk Calculation of Notional Solvency Capital Requirements for matching adjustment portfolios O Standard deviation for non-life premium risk Standard eviation for non-life premium risk Standard eviation for non-li		Other information on SCR		4 - Adjustment f	
R0410 Total amount of Notional Solvency Capital Requirements for remaining part R0420 Total amount of Notional Solvency Capital Requirements for ring fenced funds R0430 Total amount of Notional Solvency Capital Requirements for matching adjustment portfolios R0440 Diversification effects due to RFF nSCR aggregation for article 304 Approach to tax rate Col109 Approach based on average tax rate Calculation of loss absorbing capacity of deferred taxes Calculation of loss absorbing capacity of deferred taxes Col30 R040 LAC DT R050 LAC DT justified by reversion of deferred tax liabilities R060 LAC DT justified by carry back, current year R060 LAC DT justified by carry back, current year R060 LAC DT justified by carry back, future years Col30 R0610 LAC DT justified by carry back, future years Col30 R0610 LAC DT justified by carry back, future years	R0400		0		riation for non-life
Total amount of Notional Solvency Capital Requirements for ring fenced funds R0430 Total amount of Notional Solvency Capital Requirements for matching adjustment portfolios R0440 Diversification effects due to RFF nSCR aggregation for article 304 Approach to tax rate Collog R0590 Approach based on average tax rate Calculation of loss absorbing capacity of deferred taxes Collog R0640 LAC DT R0650 LAC DT justified by reversion of deferred tax liabilities R0660 LAC DT justified by reference to probable future taxable economic profit R0670 LAC DT justified by carry back, current year R0680 LAC DT justified by carry back, future years Collog R0680 LAC DT justified by carry back, future years Collog R0680 LAC DT justified by carry back, future years Collog R0680 LAC DT justified by carry back, future years Collog R0680 LAC DT justified by carry back, future years Collog R0680 LAC DT justified by carry back, future years					
RO430 Total amount of Notional Solvency Capital Requirements for matching adjustment portfolios RO440 Diversification effects due to RFF nSCR aggregation for article 304 Approach to tax rate Co109 RO590 Approach based on average tax rate Calculation of loss absorbing capacity of deferred taxes Co130 RO640 LAC DT RO650 LAC DT justified by reversion of deferred tax liabilities RO660 LAC DT justified by reference to probable future taxable economic profit RO670 LAC DT justified by carry back, current year RO680 LAC DT justified by carry back, current year RO680 LAC DT justified by carry back, future years					
Approach to tax rate Calculation of loss absorbing capacity of deferred taxes Calculation of loss absorbing capacity of deferred t	R0430		0		riation for non-life
Approach to tax rate Calculation of loss absorbing capacity of deferred taxes Calculation of loss absorbing capacity of deferred taxes CO130 R0640 LAC DT R0650 LAC DT justified by reversion of deferred tax liabilities R0660 LAC DT justified by reference to probable future taxable economic profit R0670 LAC DT justified by carry back, current year R0680 LAC DT justified by carry back, future years CO130 R0670 LAC DT justified by carry back, future years CO130 CO13					
R0590 Approach based on average tax rate Calculation of loss absorbing capacity of deferred taxes R0640 LAC DT R0650 LAC DT justified by reversion of deferred tax liabilities R0660 LAC DT justified by reference to probable future taxable economic profit R0670 LAC DT justified by carry back, current year R0680 LAC DT justified by carry back, future years D		55 5			
Calculation of loss absorbing capacity of deferred taxes C0130 R0640 LAC DT R0650 LAC DT justified by reversion of deferred tax liabilities R0660 LAC DT justified by reference to probable future taxable economic profit R0670 LAC DT justified by carry back, current year R0680 LAC DT justified by carry back, future years D R0680 LAC DT justified by carry back, future years		Approach to tax rate	C0109		
Calculation of loss absorbing capacity of deferred taxes C0130 R0640 LAC DT	R0590	Approach based on average tax rate	Yes		
Calculation of loss absorbing capacity of deferred taxes C0130 R0640 LAC DT					
R0640 LAC DT		Calculation of loss absorbing capacity of deferred taxes	LAC DT		
R0650 LAC DT justified by reversion of deferred tax liabilities R0660 LAC DT justified by reference to probable future taxable economic profit R0670 LAC DT justified by carry back, current year R0680 LAC DT justified by carry back, future years 0			C0130		
R0660 LAC DT justified by reference to probable future taxable economic profit R0670 LAC DT justified by carry back, current year R0680 LAC DT justified by carry back, future years 0	R0640	LAC DT	-8,910		
R0670 LAC DT justified by carry back, current year -8,910 R0680 LAC DT justified by carry back, future years 0	R0650	LAC DT justified by reversion of deferred tax liabilities	0		
R0680 LAC DT justified by carry back, future years 0	R0660	LAC DT justified by reference to probable future taxable economic profit	0		
R0680 LAC DT justified by carry back, future years 0	R0670	LAC DT justified by carry back, current year	-8,910		
	R0680		0		
	R0690		0		

S.28.01.01

Minimum Capital Requirement - Only life or only non-life insurance or reinsurance activity

	Linear formula component for non-life insurance and reinsurance obligations	C0010		
R0010	MCR _{NL} Result	141,196		
			Net (of reinsurance/SPV) best estimate and TP calculated as a whole	Net (of reinsurance) written premiums in the last 12 months
			C0020	C0030
R0020	Medical expense insurance and proportional reinsurance		0	
R0030	Income protection insurance and proportional reinsurance		0	
R0040	Workers' compensation insurance and proportional reinsurance		0	
R0050	Motor vehicle liability insurance and proportional reinsurance		887,621	288,078
R0060	Other motor insurance and proportional reinsurance		12,362	144,693
R0070	Marine, aviation and transport insurance and proportional reinsurance		0	
R0080	Fire and other damage to property insurance and proportional reinsurance		61,984	58,785
R0090	General liability insurance and proportional reinsurance		2,794	519
R0100	Credit and suretyship insurance and proportional reinsurance		0	
R0110	Legal expenses insurance and proportional reinsurance		0	
R0120	Assistance and proportional reinsurance		0	26,156
R0130	Miscellaneous financial loss insurance and proportional reinsurance		19,085	86,280
R0140	Non-proportional health reinsurance		0	
R0150	Non-proportional casualty reinsurance		0	
R0160	Non-proportional marine, aviation and transport reinsurance		0	
R0170	Non-proportional property reinsurance		0	
R0200	Linear formula component for life insurance and reinsurance obligations MCR_L Result	C0040 313		
			Net (of reinsurance/SPV) best estimate and TP calculated as a whole	Net (of reinsurance/SPV) total capital at risk
			C0050	C0060
R0210	Obligations with profit participation - guaranteed benefits			
R0220	Obligations with profit participation - future discretionary benefits			
R0230	Index-linked and unit-linked insurance obligations			
R0240	Other life (re)insurance and health (re)insurance obligations		14,927	
R0250	Total capital at risk for all life (re)insurance obligations			
	Overall MCR calculation	C0070		
R0300	Linear MCR	141,510		
R0310	SCR	398,728		
R0320	MCR cap	179,428		
R0330	MCR floor	99,682		
R0340	Combined MCR	141,510		
R0350	Absolute floor of the MCR	2,325		
R0400	Minimum Capital Requirement	141,510		